The Parent Guide to the Shelton Program {Parents & Staff Supporting Students}



2020 - 2021

17301 Preston Road, Dallas, TX 75252 972/774-1772 www.shelton.org



Dear New Parents,

Welcome to Shelton School!

We are so excited that your family has joined our Shelton community. We want to help you and your child feel at home and connected so that you can benefit from everything Shelton has to offer.

At Shelton we have a culture of collaboration in order to help your child achieve success. We believe there's nothing we can't accomplish when we work together! Please don't hesitate to ask any questions you may have as you get to know us. Your child's advisor and division office are wonderful resources. They are eager to help with any concerns that arise and also love to hear about your child's successes.

There's nothing more rewarding than watching a student feel increasingly comfortable and confident in their educational environment. We look forward to working together with you to make it happen at Shelton!

Sincerely,

Sugarne Stell Muly Bo

Suzanne Stell Executive Director

Mellany Barnett Associate Head of School

Amy Kelton Associate Head of School



The Shelton School 2020 - 2021 Parent Support Meeting Schedule

Make-up sessions will be required for missed meetings.

As of now, meetings will be VIRTUAL. Registration links will be emailed prior to each event.

Click here to go directly to: The Shelton Culture – History, Philosophy, Objectives, and Goals

Click here to go directly to:

Overview of Learning Differences

Thursday, October 1, 2020 7:00 PM

Thursday, November 5, 2020 7:00 PM

Click here to go directly to:

Oral & Written Language: Decoding, Spelling, Comprehension & Composition

Click here to go directly to:

Freedom from Chemical Dependency

Math, Science, Social Studies

Click here to go directly to: Social Skills / Organization & Study Skills

Thursday, December 3, 2020 7:00 PM

Thursday, January 14, 2021 7:00 PM

Thursday, February 4, 2021 7:00 PM

To be determined

Simulations of Learning Differences

Questions – please contact Laura Berend lberend@shelton.org (972)774-1772 ext. 2541



SHELTON SCHOOL & EVALUATION CENTER DALLAS, TEXAS

HISTORY

The June Shelton School and Evaluation Center was founded on April 2, 1976, by Dr. June Shelton, and Lawrence and Suzanne Beeman (leaders of an interested parent group), at the request of and with the help of a group of parents of language-learning different children. The School and Evaluation Center were chartered under the Texas Non-Profit Corporation Act. The purposes for which the Corporation is organized and operated are educational, charitable, and scientific.

MISSION STATEMENT Shelton on a mission a school and resource center dedicated to ~ making a difference ~ by serving and empowering the lives of ~ students who learn differently ~ Because Not All Great Minds Think Alike THE VISION

~ a world model in education ~ of ~ individuals who learn differently ~ through Education Evaluation Therapy Research and Outreach

PHILOSOPHY

It is the philosophy of The June Shelton School that learning different students learn best in a supportive environment that stresses multisensory learning techniques. Through carefully planned successful experiences, students are able to increase academic skills, improve motor development, and acquire greater appreciation of the world.

Shelton School is accredited by the Independent Schools Association of the Southwest (ISAS).

Objectives

Shelton School and Evaluation Center is a private, state-chartered, non-profit, nondenominational day school for children with specific language-learning differences. The services of the school are rendered without discrimination or segregation because of race, creed, color, gender, or national origin.

The objectives of the program are the following:

- 1. Provide classroom settings that are structured (predictable), that reduce distractions to a minimum, and that give individualized instruction
- 2. Present a coordinated multi-sensorial curriculum designed to develop the symbolic tools (reading, writing, spelling, speaking, listening, and math) necessary to gain, retain, and express information
- Develop and present a curriculum which increases an awareness of one's world (social studies and science)
- 4. Develop and present opportunities for experiences aimed at cultivating aesthetic values and recreational skills (art, music, drama, and sports)
- Provide the technology which enables the student to develop computer skills and the knowledge to use this technology to assist in written expression, research, and any other educational needs
- 6. Provide experiences that teach how to develop, use, and care for one's body (physical education, perceptual motor skills, and health science)
- Create an atmosphere conducive to emotional health: feelings of success, fairness, concern, and respect for one's self and others (*Choices*--social skills, ethics, and counseling)
- 8. Prepare all students to reach their full potential



SEVEN GOALS OF SHELTON SCHOOL

It is important that each student and parent know the goals of Shelton. There are **seven major goals** that the staff keeps uppermost in their mind.

- 1. **REMEDIATION** of language skill deficits is the basic reason that a student attends Shelton. The improvement of accuracy and comprehension in reading, spelling, writing, and written expression is the heart of the Shelton program. There are four Language Therapy programs that are used to achieve improvement in language skills. These are Alphabetic Phonics (AP), Sequential English Education (SEE), The Association Method, and Shelton Upper School Reading Programs. The decision to prescribe a specific language therapy method is made by the staff after careful consideration of the type of learning difference that the student displays. If the student also has a significant receptive and expressive language disorder, in addition to the reading disorder, the student also receives instruction from a speech/language pathologist several times a week in small groups through the eighth grade.
- 11. **ORGANIZATION AND STUDY SKILLS** is an area of weakness for many of the students and an intensive program to improve these work habits is offered.
- III. **SOCIAL SKILLS** are difficult for some children with learning differences, in part because of inaccurate perception of the actions of others and in part because of the difficulties that their learning challenges have presented. The Social Skills program helps the student develop realistic expectations of himself and others, set goals for himself, and improve his interpersonal relationships with peers and adults through cooperative behaviors.
- IV. **SUBJECT MATTER GAINS** in math, science, history and geography are fostered through the use of individualized programs, intensive instruction, and the multisensory presentation of concepts. Multisensory materials such as manipulatives, films and projects augment lectures and texts. The curriculum at Shelton covers the same content as any school, but the instructional techniques are different.
- V. **STRATEGIES** that consider different ways to learn and therefore assist the student in areas of deficiency are critical to the success of the student with a learning difference. Strategies, such as extended time on tests, oral tests, specific types of tests, use of the tape recorder, cooperative learning groups, peer tutoring, use of the computer or *iPad*, are all additional tools which the LD student can be taught to employ.

- VI. **STRENGTHS** as well as challenges are seen in the profile of the learning different student. Dyslexic individuals are particularly talented in the use of three-dimensional space. They may be outstanding in arts, photography, or mechanical ability leading them into careers in art, engineering, architecture, building contracting, and even surgery. Students with Attention Deficit Disorder are usually very creative divergent thinkers who come up with solutions to problems that others do not. If they can be helped to prioritize and organize their thoughts and follow through, they are excellent at any work requiring problem solving, innovation, inventing, and selling. Many LD students are particularly interested in and talented in science and social studies. The special subjects of drama, art, computer, library, and sports are important to the self-concept of the LD student. The Specials program and the clubs at Shelton are geared to emphasize the strengths of the students and give other avenues for the development of self-concept.
- VII. **ATTITUDE** is more important than anything! If the LD student feels "poor me" and does not believe he can do for himself, then he never will improve. If his attitude can be changed to "I'll try," the world opens up for him. If he develops the view that some things are very hard for him and that he will never do them perfectly, then he can improve in almost everything with the help he receives at Shelton and his own effort. Students with learning differences have to give it 100%.

MAJOR CHALLENGES FOR SHELTON

There are three major challenges for the student, the parents, and the staff. They are:

- 1. Working on grade level curriculum while remediating skills that most students have mastered. In the beginning of the work at Shelton the remediation has to take precedence over the grade level content, but the longer the student is in the school and the more the skills improve the closer the student moves to grade level and above performance in the subject matter. This is a delicate balance for the staff and is done with many hours of staff meetings on each student's progress.
- 2. Helping students to become empowered to take over the responsibility for their own work is absolutely necessary for their future success in school and life and at the same time greatly improves self-concept. Many times parents of LD students have had to be the child's advocate at school for years. As they enter Shelton, it is important that the student and the parent shift the responsibility for talking to the teachers and asking for help to the student. They need to learn these skills so that they can use them throughout their lives.
- 3. Parents who walk in the door ready for the student to mainstream—relax, the student will shutdown if they think leaving not learning. The parents' mindset should be: "May he be here until graduation if that is what he needs?"

PARENTS ARE OUR PARTNERS

Parents can help the Shelton staff in the following ways:

- 1. We need your feedback on the amount of work your child can accomplish. (Is the homework amount correct?)
- 2. We need your feedback on your child's interests and special talents.
- 3. We need your trust and confidence that we know what LD students need in support and in demands. Sometimes we are pushing a student to do work or take the responsibility for tasks that we believe are well within his ability and the student may be resistant because he is afraid he will fail. Sometimes we have to prove to the student he can now do things he has never before accomplished and though he may believe he might do it, the old fears of trying and failing are holding him back. School and parental support can help him have the courage to try. The staff will always listen to the student and the parents--we will give each child our all.
- 4. We need you to be on board. The team of students and school staff is enormously enhanced if the family is on board too. Being part of the team means the family (parents, siblings, grandparents) understand the child's learning difference, are informed of the school program, partner in goal setting, and show pride in the great and small achievements of their learning different student.

REALISTIC EXPECTATIONS

Every child who has come to Shelton has been helped, but no child who has come has been cured. Learning differences are physical, neurological differences, which cause the student to perceive information differently and often incorrectly. They may also have a faulty attention system, which does not permit the focus and concentration necessary for a smooth even progress through school. Therapists can help individuals with these difficulties by providing special programs, individualization of the program, more intensive teaching methods, multisensory teaching, alternative strategies, and emotional support for the stress of learning with these challenges. Some children can be helped to grade level and above performance in all areas. Most should expect to be able to attain a college education. Students with more complex learning disabilities may progress more slowly, take many more years of remediation, and though markedly improved, may not be at grade level in all academic areas. This does not mean that these students may not be guided to a coping and successful life. The staff meets on a regular schedule with parents to help them understand the learning difference of their student, to develop realistic expectations, and to set goals for their student. The staff is also available for additional meetings at any time an appointment is made.

The goal of Shelton is to serve students with learning differences to the end that their academic and social skills will be enhanced and their opportunity for a successful life is made possible.

Back to Schedule of Meetings

Shelton New Parent Support Program

SHELTON NEW PARENT SUPPORT

Overview of Learning Differences

The Shelton Experience

Shelton Offers

- A nurturing environment
- Respect by staff for students and parents
- A caring well-trained staff
- Early intervention
- Remediation and instruction
- Development of talents
- Special programs and speakers



a two-way street

Shelton Requires

- D Students to care for the environment,
- respect staff, and other students.
- Parents to support the school policies, procedures, and staff.

and a 10.9 Ł

The Other Schools

The other schools that I went to were completely <u>awful</u>. In fact they were so awful I fortunately don't remember much at all. But I think I do remember is Mrs. Jones classroom. Of no offense to Mrs. Jones it's not that Mrs. Jones. I am mainly just so <u>glad</u> to get <u>away</u> from them.

What Can Parents Do? By Joyce S. Pickering, Hum.D., Executive Director Emerita, Shelton School <u>The Horizon</u>, Volume 16, Number 2, May 2005

There is a story about a couple who planned a trip to Italy. They studied the geography, history, language and customs, and when completely prepared, they embarked on their trip.

Somehow their travel agent confused their trip with that of another client and the couple landed in Holland. Needless to say, they were shocked and disappointed. They were counting on their treasured dream of Italy.

As they realized there was nothing they could do but adjust, they slowly began to love and appreciate many things about Holland: the beauty of the countryside, the lovely flowers and the friendly, practical people.

Holland did not have the flamboyance of Italy and the couple grieved somewhat about the differences. The longer they stayed, the more they enjoyed their unique experience in this place called Holland.

This allegory exemplifies the feelings and experiences of many parents when they discover that their child has a learning difference due to Dyslexia or a related disorder. As parents absorb the diagnosis and try to project what that means for their child's education and future, they need the guidance of professionals in the field.

Having worked with students with language and learning disorders for over 40 years and having two children and grandchildren with learning differences (LD), I would offer the following guides.

Be Informed

Ignorance is not bliss. The more you know about learning differences and how they are remediated, the more you can help your child. Read, go to lectures and conferences to find out the accurate information about what treatments are research-based and what programs are questionable.

To understand learning differences, it is important to know that they are caused by difficulties in processing spoken and/or written communication. The brain is normal but different in its anatomy and functioning. The intellect is normal and, for

some, above average or superior. Even though intelligent, the student is handicapped by the reduced speed and frequent errors that occur in processing visual and auditory information and integrating that information in the process of reading, writing, spelling, and, in some cases, math. Many of these learning differences are genetic and are seen in multiple family generations. Worrying about the exact cause is non-productive. The important thing is to learn what to do to help the child as early as possible and to minimize the difficulties through wellprescribed specific instruction.

For over 70 years specific instruction for dyslexic individuals has been developed and used to lessen their difficulties. These programs are called Multisensory Structured Language (MSL) approaches. There are a number of different approaches, but all have the same content and principles of instruction. The names of these programs and the common features are listed at the end of this article. It must be clearly understood by the parent that these approaches are therapeutic; they do not cure the student, but help him to become functional in the academic areas of his processing difficulty.

For example, an unremediated individual with Dyslexia may have a second- or third-grade reading level in high school, while a remediated individual will be close to grade level performance, at grade level or, in some cases, above grade level. Most dyslexic individuals can attain grade level performance in reading with remediation, but most are low average in spelling throughout life. In today's world, this poses less of a challenge, in that technology has provided the computer and the software for spell check and grammar check.

In addition to the MSL approaches for language skills, there are specific instructional programs for math. Other areas in which LD students may need specific instruction are organization and study skills, social skills and motor skills.

In my experience, about 70% of the students with the specific learning difference Dyslexia, also have Attention Deficit/Hyperactivity Disorder. ADHD can be seen in three categories: Inattentive, Hyperactive, and Combined types. If a student cannot sustain his attention for a typical amount of time for his age, it of course affects learning. If the student is not focused as a lesson is presented, it is not stored in memory. It cannot be retrieved later to be used.

These programs designed for LD individuals caused by processing disorders do not cure, but do effectively improve academic skills.

If, as a parent, you become informed about the characteristics of learning differences, the challenges presented by these differences and the specific instructional approaches and strategies to improve a student's academic skills, you will find, I believe that you feel more confident in helping your child. Knowledge does set us free from our needless worries. A learning difference is a challenge, but it is not the worst problem in the world.

Be Realistic

Helping a student with a learning difference is not a fast process. It takes years of hard work on the part of the student and the teacher or therapist to attain average to above-average performance in academic subjects.

If a student is dyslexic his greatest challenges are reading, decoding (breaking words apart and blending sounds together), spelling and written expression (writing sentences, paragraphs, essays, reports).

When a student is instructed using an MSL approach, reading decoding usually improves first. As decoding becomes more automatic, most students show improved reading rate and read more smoothly. Spelling improves slowly and will always be a challenge. Written expression requires a combination of language skills. Levels of writing ability from sentences to compositions take several years to improve.

Help Your Child Develop Patience And Perseverance.

During the process of remediation the parent can assist the most by helping the student learn to persevere and be patient with himself. The teacher or therapist will work on this also. It takes a lot of practice to read more accurately and rapidly. This is a difficult skill, which most take for granted, because most individuals can do it with relative ease. Not so for the individual with Dyslexia. It is a slow, laborious and unsatisfying task, and he would rather avoid it. To improve takes disciplined practice. The parent and teacher must keep the student encouraged. Praise for effort - *good try*, *good job*, *you are doing better*, *I'm here to help*, *we'll get there* are words they need to hear.

If a student has a related disorder, you may see average or above-average reading decoding and speed, but difficulty in reading comprehension and math, some weaknesses in spelling and difficulty in organizing thoughts for a written assignment.

Seek Knowledgeable Professionals/Be Aware of Quick Fixes

If it seems too good to be true, it probably is not true. Helping the LD student is not fast. There are a whole group of difficulties that must be addressed individually and assimilated in order for a student to have average or above language skills of reading, writing and spelling. Some programs work on just one aspect of the total profile of the learning difference. They may help partially, but they are not comprehensive therapeutic approaches. Research has not proven that visual or motor training result in improvement of the individual's reading, writing and spelling. Many LD students do have motor coordination deficits and motor programs are helpful to remediate these weaknesses. It is not clear that there is carry over from motor training to academic subjects. Remediation must be specific. If there is a motor problem, do motor training; if there is a written language problem, teach reading, writing and spelling with a program written specifically for written language disorders. The most accepted programs for written language disorders are the MSL approaches. If the student has a math disorder, the instruction should be multisensory and given by a person trained to teach LD students.

One of the best things a parent can do is to ask the remedial program directors for a list of other parents they can talk to about their child's experience and improvement. Also ask for any research or evidence that is available on the efficacy of the remediation.

Collaborate With the Student's School

Most schools will work with the parents. Some are difficult. If at all possible try to communicate calmly and rationally with the school in getting services for your child. If you are in a public or private school you will find different levels of knowledge from school to school. If you cannot get services because your child does not qualify, I advise not to waste your child's time while you try to improve that situation. Try to find services within your community that begin to help your child while you negotiate with the school.

If your child is in an LD school the communication needs to be completely open between you and the staff. Don't try to hide information or play games with the staff. They are knowledgeable and will figure out that they are not getting the full truth from a parent. You have to become a team for your child. Work with the professionals. They have seen many children with similar difficulties. They will do their best to help you and your child face and improve his challenges.

Empathize, Don't Sympathize

Tell your child you understand that some things are really difficult for him or her. Reassure him that you will find help for him and that you will support him. Understand his feelings of frustration and help him learn to deal with them. We all feel frustrated at times. We have to learn to control our feelings, calm ourselves, take a break and start over. An LD child will not succeed if he lets anger or anxiety get the best of him. Teachers and parents have to help with these skills. Never tell your child that he is unable to learn certain things and, therefore, you will not expect him to try. Don't tell his teachers not to expect too much either. Let an experienced professional guide you in what you can expect and what is realistic for the student to achieve. In short, understand how your child feels, but do not feel sorry for him and try to protect him from the world. The goal is to find help for your child and to help your child cope.

Help Your Child to Become Independent and His Own Advocate

It is easy to fall into the trap of taking care of everything for your child when he has learning difficulties. Don't let it happen to you or your child. If you make him dependent on you to function, you rob him of the chance to be independent. Make it a rule: Don't do anything for him he can do for himself. Giving him duties and tasks he can do for himself helps him to feel more competent. Competence enhances self-concept. If you do everything for the child he feels incompetent. He may grow to like the helpless role.

Listen to your student, help him with the best plan to handle a situation, even roleplay it with him. Then send him, backed with your confidence, to handle the situation for himself the best that he can. With practice, he will feel empowered, instead of like a victim.

From the day of our child's birth, our role as a parent is to help him become a functioning independent adult. To the extent that we are able to help our children become self-sufficient we can achieve a greater success as a parent.

Special Education Expenses – Tax Deductible or Not?

Idaamerica.org/special-education-expenses-tax-deductible-or-not/

An IRS private letter ruling dealt with payments to a private school on behalf of two children diagnosed with learning disabilities. The children were attending the private school in order to participate in a special education program designed to help the children deal with their conditions and then progress to a regular school program. The question addressed was whether or not the payments would qualify as tax deductible medical expenses.

In the ruling, the IRS clarified that what matters is not the nature of the school but the special education provided to the student. The letter states:



"Deductibility of tuition depends on exactly what the

school provides an individual because a school can have a normal education program for most students, and a special education program for those who need it. Thus, a school can be 'special' for one student and not for another."

So, the tuition can be deductible even if the school is not a special needs school and is not attended exclusively by children with learning disabilities, as long as participation by a child with learning disabilities in a special program is the principal reason why the child is attending the school.

The IRS concluded that the two children were attending the private school "principally to receive medical care in the form of special education" and that the tuition was deductible as a medical expense.

The IRS ruling added that a physician or other qualified professional must diagnose the medical condition (e.g., learning disability) requiring the special education. Also, for the education to be medical care, the education must correct the condition or assist the child in dealing with the condition so that the child can then progress to a regular school program. The school need not have physicians providing the care but must have professionals "competent to design and supervise a curriculum providing medical care."

Note that medical expenses generally are deductible only to the extent that the medical expense total figure exceeds a specified percentage of the taxpayer's adjusted gross income figure.

Also, note that a private letter ruling applies only to the taxpayers who requested the ruling, but the ruling is informative as to the IRS's analysis of the issue. Parents considering the deductibility of special education expenses should consult with their tax advisor.

Author: Patricia H. Latham, is a Washington, DC attorney, arbitrator, and co-author of SPECIAL EDUCATION LAW and LEARNING DISABILITIES /ADHD AND THE LAW IN HIGHER EDUCATION AND EMPLOYMENT.



DISABILITY RIGHTS EDUCATION & DEFENSE FUND

A COMPARISON of ADA, IDEA, and Section 504

The Americans with Disabilities Act of 1990 (ADA), the Individuals with Disabilities Education Act (IDEA), and Section 504 of the Rehabilitation Act of 1973 represent three attempts to improve the living conditions of those with disabilities.

IDEA

An education act to provide federal

financial assistance to State and

guarantee special education and

related services to eligible children

local education agencies to

with disabilities.

Type and purpose

ADA

A civil rights law to prohibit discrimination solely on the basis of disability in employment, public services, and accommodations.

Who is protected?

ADA

Any individual with a disability who: (1) has a physical or mental impairment that substantially limits one or more life activities; or (2) has a record of such impairment; or (3) is regarded as having such an impairment. Further, the person must be qualified for the program, service, or job. **IDEA**

Children ages 3-21 who are determined by a multidisciplinary team to be eligible within one or more of 13 specific disability categories and who need special education and related services. Categories include autism, deafness, deaf-blindness, hearing impairments, mental retardation, multiple disabilities, orthopedic impairments, other health impairments, serious emotional disturbance, specific learning disabilities, speech or language impairments, traumatic brain injury, and visual impairments

504

A civil rights law to prohibit discrimination on the basis of disability in programs and activities, public and private, that receive federal financial assistance.

504

Any person who (1) has a physical or mental impairment that substantially limits one or more major life activities, (2) has a record of such an impairment or (3) is regarded as having such an impairment. Major life activities include walking, seeing, hearing, speaking, breathing, learning, working, caring for oneself, and performing manual tasks.

Provides for a free, appropriate public education (FAPE)

ADA

IDEA

504

Not directly. However, (1) ADA protections apply to nonsectarian private schools, but not to organization or private schools, or entities controlled by religious organization; (2) ADA provided additional protection in combination with actions brought under Section 504. Reasonable accommodations are required for eligible students with a disability to perform essential functions of the job. This applies to any part of the special education program that may be community-based and involve job training/placement.

Yes. A FAPE is defined to mean special education and related services. Special education means "specially designed instruction at no cost to the parents, to meet the unique needs of the child with a disability ... " Related services are provided if students, require them in order to benefit from specially designed instruction. States are required to ensure the provision of "full educational opportunity" to all children with disabilities. IDEA requires the development of an Individualized Education Program (IEP) document with specific content and a required number of participants at an IEP meeting.

Yes. An "appropriate" education means an education comparable to that provided to students without disabilities. This may be defined as regular or special education services. Students can receive related services under Section 504 even if they are not provided any special education. Section 504 does require development of a plan, although this written document is not mandated. The Individualized Education Program (IEP) of IDEA may be used for the Section 504 written plan. Many experts recommend that a group of persons knowledgeable about the students convene and specify the agreed-upon services.

Funding to implement services

ADA

No, but limited tax credits may be available for removing architectural or transportation barriers. Also, many federal agencies provide grant funds to support training and to provide technical assistance to public and private institutions.

Procedural safeguards

ADA

The ADA does not specify procedural safeguards related to special education; it does detail the administrative requirements complaint procedures, and consequences for noncompliance related to both services and employment.

IDEA

IDEA

Yes. IDEA provides federal funds

under Parts B and C to assist states

meeting IDEA requirements to serve found eligible under Section 504.

and local education agencies in

infants, toddlers and youth with

disabilities.

IDEA requires written notice to parents regarding identification, evaluation, and/or placement. Further, written notice must be made prior to any change in placement. The Act delineates the required components of the written notices. 504

504

No. State and local jurisdictions

have responsibility. IDEA funds

may not be used to serve children

Section 504 requires notice to parents regarding identification, evaluation and/or placements. Written notice is recommended. Notice must be made only before a "significant change" in placement. Following IDEA procedural safeguards is one way to comply with Section 504 mandates.

Evaluation and placement procedures

ADA

IDEA

504

The ADA does not specify evaluation and placement procedures: it does specify provision of reasonable accommodations for eligible activities and settings. Reasonable accommodations may include, but are not limited to, redesigning equipment, assigning aides, providing written communication in alternative formats, modifying tests, redesigning services to accessibility locations, altering existing facilities, and building new facilities.

Due process

ADA

The ADA does not delineate specific IDEA delineates specific due process procedures. People with requirements for local education disabilities have the same remedies that are available under the Title VII of the Civil Rights Act of 1964, as amended in 1991. Thus, individuals placement of a child. who are discriminated against may file a complaint with the relevant federal agency or due in federal court. Enforcement agencies encourage informal mediation and voluntary compliance.

A comprehensive evaluation is required. A multidisciplinary team evaluates the child, and parental consent is required before evaluation. IDEA requires that reevaluations be conducted at least every 3 years. For evaluation and placement decisions, IDEA requires that more than one single procedure or information source be used; that information from all sources be documented and carefully considered; that the eligibility decision be made by a group of persons who know about the student, the evaluation data, and placement options; and that the placement decision serves the student in the least restrictive environment. An IEP meeting is required before any change in placement.

Unlike IDEA, Section 504 requires only notice, not consent, for evaluation. It is recommended that district obtain parental consent. Like IDEA evaluation and placement procedures under Section 504 require that information be obtained from a variety of sources of the area of concern; that all data are documented and considered; and that decisions are made by a group of persons knowledgeable about the student, evaluation data, and placement options. Section 504 requires that students be educated with their non-disabled peers to the maximum extent appropriate. Section 504 does not require a meeting for any change in placement.

IDEA


agencies to provide impartial hearings for parents who disagree with the identification, evaluation, or

504

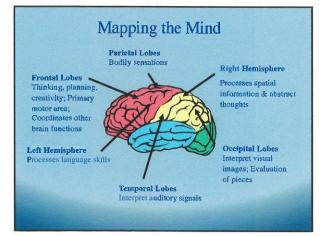
Section 504 requires local education agencies to provide impartial hearings for parents who disagree with the identification, evaluation, or placement of a student. It requires that parents have an opportunity to participate in the hearing process and to be represented by counsel. Beyond this, due process details are left to the discretion of the local education agency. It is recommended that districts develop policy guidelines and procedures.

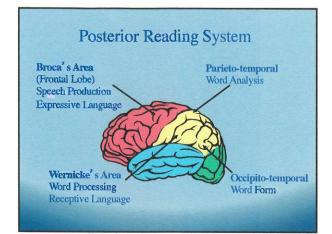
Back to Schedule of Meetings


Shelton New Parent Support Program

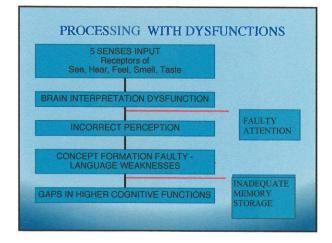



Reading is not a natural process. It must be taught.

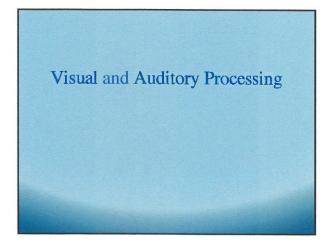












Types of Perceptual Errors

- Visual Discrimination
- Visual Memory
- Visual Motor

Examples of each?



Visual

Types of Perceptual ErrorsAuditoryAuditory

- Auditory Discrimination
- Auditory Memory

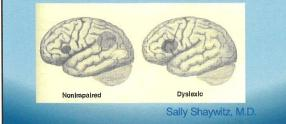
Examples of each?

"While no two brains are alike, the brains of people with dyslexia are distinctively different compared to those without dyslexia."

Dr. Gordon Sherman

A Neural Signature for Dyslexia

• Under activation of Neural Systems in the Back of the Brain



The study found that dyslexic readers underactivate reading systems in the back of the brain.

Functional imaging studies of adults with dyslexia, including high-achieving university students, reveal this same pattern of strong frontal areas used during reading (Richards, 2001; Shaywitz, 2003; Simos, Breier, Fletcher, Mergman, and Papanicolaou, 2000

Sally Shaywitz, M.D.

MATCH

- Coordination
- Language
- Attention
- Perception

Oral Language Disorders

Students with oral language disorders have processing differences in associating meaning to spoken language (words, sentences, etc.).



25 Characteristics of Dyslexia & Related Disorders

Test Performance

- Spotty Performance on IQ Tests
- Below Mental Age on Tests of Drawing a Person
- Poor Performance on Visual-Motor Gestalt Tests for age & Indicated Intelligence
- Poor Performance on Group Tests Which Require Reading & Writing

25 Characteristics - continued

Perceptual Performance

- Impaired Temporal Orientation
- Impaired Right-Left Discrimination
- Poor Spatial Orientation
- Field Dependent Perception
- Frequent Perceptual Reversals in Reading & Writing Numbers Beyond Age & Instructional Level

25 Characteristics - continued

Perceptual Performance, continued

- Impaired Reproduction of Rhythmic Pattern
- Impaired Reproduction of Tonal Pattern
- Impaired Auditory Discrimination
- Impaired Visual & Auditory Memory
- Speech/Language Performance
- Speech Irregularities
- Oral Language Delays & Disorders

25 Characteristics - continued

Motor Skills Performance

- Impaired Coordination
- Impaired Fine Motor Skills
- Academic Performance
- Reading Disabilities
- Spelling Difficulties
- Writing Disabilities

25 Characteristics - continued

Observation of Performance

- Variability in Performance
- Poor Ability to Organize Work
- Slowness in Finishing Work
- Short Attention Span for Age
- Impaired Concentration Ability

Dr. Charles Shedd Joyce S. Pickering, Hum.D. 2000

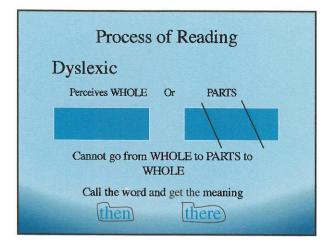
Patterns of Learning Disorders 2008


- Pattern 1 Reading Disorder (Dyslexia)
- Pattern 2 Related Disorder: Reading Comprehension Disorder
- Pattern 3 Related Disorder: Attention Deficit / Hyperactivity
 Disorder
- Pattern 4 Related Disorder: Math Disorder (Dyscalculia)
- Pattern 5-Related Disorder: Motor Incoordination
- Pattern 6 Related Disorder: Oral Language Disorder (Dysphasia)
- Pattern 7 Related Disorder: Social Interaction
- Pattern 8 At Risk for Learning Disorders
- Pattern 9 At Risk for Oral Language Disorders

Pattern 1

Specific Developmental Dyslexia Reading Disorder DSM 315.00 / 315.80

- •Reading Accuracy Below Average
- •Spelling Below Average
- •Written Expression Below Average (Composition)





Pattern 2 Reading Comprehension Disorder Related Disorder DSM 315.00

- Reading Comprehension Below Average
- Math Usually Below Average
- Written Expression Below Average (Organization)

Pattern 3 Attention Deficit Hyperactivity Disorder (AD/HD)

Related Disorder DSM 314.00 / 314.01 / 314.09

- •Sustained Attention Below Average
- Inhibition Below Average
- •Impulsivity
- •Hyperactive or Hypoactive Behaviors

Attention Deficit Hyperactivity Disorder (AD/HD)

• Essential features:

- Developmentally inappropriate degrees of inattention, impulsiveness, & hyperactivity;
- Display disturbance in each of these areas, but to varying degrees;
- Manifestations appear at home, in school, at work, & in social situations, but to varying degrees;

Attention Deficit Hyperactivity Disorder (AD/HD)

- In some signs of disorder appear only in one setting, at home OR at school.
- Symptoms typically worsen in situations requiring sustained attention:
 - Listening to a teacher in classroom
 - Attending meetings
 - Doing class assignments
 - Chores at home,

Attention Deficit Hyperactivity Disorder (AD/HD)

• Signs of disorder may be minimal or absent when person is receiving:

- Frequent reinforcement
- Very strict control,

• or

- Is in a novel setting
- -- Is in a one-to-one situation

Pattern 4

Math Disorder - Dyscalculia Related Disorder DSM 315.10

•Mathematics Significantly Below Average

•All Language Areas Within Normal Limits



Pattern 5 Motor Incoordination Related Disorder DSM 315.40

- Fine Motor Delays
- Gross Motor Delays
- Handwriting Below Average (Dysgraphia)

Pattern 6

Oral Language Disorder – Dysphasia Related Disorder DSM 315.40

- Oral Language Below Average
- Mixed Receptive / Expressive Language Disorder
- Expressive Language Disorder



Pattern 7 Related Disorder: Social Interaction

- Social Skill Weaknesses
- Non Verbal Learning Disability
- Mood Disorder / Anxiety, and/or Depression

Pattern 8 At Risk for Learning Disorder Pattern Assigned Students Before End of 1st Grade

- Evidence of Delay or Disorders of:
 - Coordination
 - Language
 - Attention
 - Perception

Pattern 9

At Risk for Oral Language Disorder Pattern Assigned Students Before End of 1st Grade

• Evidence of Receptive-Expressive or Expressive Language Disorder

Dysgraphia

• A handwriting disability which may be present with any of the other learning disabilities or may occur alone.



Self-Concept Formation

- The child with average learning skills has more positive than negative experiences both before entering school and after entering school
 - This builds resistance to anxiety
 - Establishes a strong sense of self worth

Self-Concept Formation

- The child with learning or adjustment difficulties has more negative than positive experiences, *especially* after entering school
 - This exacerbates feelings of anxiety
 - Self-concept is negatively affected
 - Negative behaviors develop

A vicious circle of negative behavior is set into motion

- Adults must intervene to stop the cycle
- The possibility of more positive experiences must be increased
 - Improve academic skills
 - Direct teach social skills/coping strategies
 - Provide success experiences in and out of the academic setting

Dyslexia and Related Disorders

Questions or Comments?

Back to Schedule of Meetings

Shelton New Parent Support Program

Home » Fact Sheets

Search for:

Search

About Dyslexia

- Dyslexia At a Glance
- Do I Have Dyslexia?
- Success Stories
- Fact Sheets
- > Definition of Dyslexia
- Frequently Asked Questions
- IDA Provider Directory
- › Locate an IDA Branch Near You

Fact Sheets

IDA fact sheets are convenient, professionally reviewed materials designed to improve understanding and support advocacy initiatives. Fact sheets are frequently used to enrich and supplement IEP meetings, school board discussions, and district policy initiatives. Click on topics of interest below to view and download fact sheets.

- AD/HD and Dyslexia (Click here for Spanish)
- Adolescents and Adults with Dyslexia (Click here for Spanish)
- At Risk Students English Language Learners (Click here for Spanish)
- · Common Core State Standards and Students with Disabilities
- · Dyslexia and the Brain (Click here for Spanish)
- Dyslexia Assessment
- Dyslexia Basics (Click here for Spanish)
- Dyslexia Stress Anxiety Connection (Click here for Spanish)
- Educational Promises
- Effective Reading Instruction for Students with Dyslexia (Click here for Spanish)
- Evaluating Professionals (Click here for Spanish)
- Gifted and Dyslexic
- Helpful Terminology
- Home Schooling
- Spelling (Click here for Spanish)
- Testing and Evaluation
- Transitioning from High School to College
- Understanding Dysgraphia (Click here for Spanish)

Share fhis: T Sor copyright information, please click here.

About IDA Join IDA Contact IDA IDA Branches IDA Global Partners Careers Financial Reports Privacy Policy Join the IDA Mail List

y f 🖾 🗅 🛅

© 2016 International Dyslexia Association · Designed by Press Customizr

Bac

INTERNATIONAL DYSLEXIA ASSOCIATION WEB SITE WWW.INTERDYS.ORG

FACTS... Information provided by The International DYSLE×IA Association®

DYSLEXIA BASICS

What is dyslexia?

Dyslexia is a language-based learning disability. Dyslexia refers to a cluster of symptoms, which result in people having difficulties with specific language skills, particularly reading. Students with dyslexia usually experience difficulties with other language skills such as spelling, writing, and pronouncing words. Dyslexia affects individuals throughout their lives; however, its impact can change at different stages in a person's life. It is referred to as a learning disability because dyslexia can make it very difficult for a student to succeed academically in the typical instructional environment, and in its more severe forms, will qualify a student for special education, special accommodations, or extra support services.

JUST THE

What causes dyslexia?

The exact causes of dyslexia are still not completely clear, but anatomical and brain imagery studies show differences in the way the brain of a person with dyslexia develops and functions. Moreover, most people with dyslexia have been found to have problems with identifying the separate speech sounds within a word and/or learning how letters represent those sounds, a key factor in their reading difficulties. Dyslexia is not due to either lack of intelligence or desire to learn; with appropriate teaching methods, students with dyslexia can learn successfully.

How widespread is dyslexia?

About 13–14% of the school population nationwide has a handicapping condition that qualifies them for special education. Current studies indicate that one half of all the students who qualify for special education are classified as having a learning disability (LD) (6–7%). About 85% of those students have a primary learning disability in reading and language processing. Nevertheless, many more people perhaps as many as 15–20% of the population as a whole—have some of the symptoms of dyslexia, including slow or inaccurate reading, poor spelling, poor writing, or mixing up similar words. Not all of these will qualify for special education, but they are likely to struggle with many aspects of academic learning and are likely to benefit from systematic, explicit, instruction in reading, writing, and language.

Dyslexia occurs in people of all backgrounds and intellectual levels. People with dyslexia can be very bright. They are often capable or even gifted in areas such as art, computer science, design, drama, electronics, math, mechanics, music, physics, sales, and sports.

In addition, dyslexia runs in families; parents with dyslexia are very likely to have children with dyslexia. For some people, their dyslexia is identified early in their lives, but for others, their dyslexia goes unidentified until they get older.

What are the effects of dyslexia?

The impact that dyslexia has is different for each person and depends on the severity of the condition and the effectiveness of instruction or remediation. The core difficulty is with word recognition and reading fluency, spelling, and writing. Some individuals with dyslexia manage to learn early reading and spelling tasks, especially with excellent instruction, but later experience their most debilitating problems when more complex language skills are required, such as grammar, understanding textbook material, and writing essays.

People with dyslexia can also have problems with spoken language, even after they have been exposed to good language models in their homes and good language instruction in school. They may find it difficult to express themselves clearly, or to fully comprehend what others mean when they speak. Such language problems are often difficult to recognize, but they can lead to major problems in school, in the workplace, and in relating to other people. The effects of dyslexia reach well beyond the classroom.

Dyslexia can also affect a person's self-image. Students with dyslexia often end up feeling "dumb" and less capable than they actually are. After experiencing a great deal of stress due to academic problems, a student may become discouraged about continuing in school.

How is dyslexia diagnosed?

Before referring a student for a comprehensive evaluation, a school or district may choose to track a student's progress with a brief screening test and identify whether the student is progressing at a "benchmark" level that predicts success in reading. If a student is below that benchmark (which is equivalent to about the 40th percentile nationally), the school may immediately deliver intensive and individualized supplemental reading instruction before determining whether the student needs a comprehensive evaluation that would lead to a designation of special education eligibility. Some students simply need more structured and systematic instruction to get back on track; they do not have learning disabilities. For those students and even for those with dyslexia, putting the emphasis on preventive or early intervention makes sense. There is no benefit to the child if special instruction is delayed for months while waiting for an involved testing process to occur. These practices of teaching first, and then determining who needs diagnostic testing based on response to instruction, are encouraged by federal policies known as Response to Intervention (RTI). Parents should know, however, that at any point they have the right to request a comprehensive evaluation under the

IDEA law, whether or not the student is receiving instruction under an RTI model.

A comprehensive evaluation typically includes intellectual and academic achievement testing, as well as an assessment of the critical underlying language skills that are closely linked to dyslexia. These include receptive (listening) and expressive language skills, phonological skills including phonemic awareness, and also a student's ability to rapidly name letters and names. A student's ability to read lists of words in isolation, as well as words in context, should also be assessed. If a profile emerges that is characteristic of readers with dyslexia, an individualized intervention plan should be developed, which should include appropriate accommodations, such as extended time. The testing can be conducted by trained school or outside specialists. (See the Testing and Evaluation Fact Sheet for more information.)

What are the signs of dyslexia?

The problems displayed by individuals with dyslexia involve difficulties in acquiring and using written language. It is a myth that individuals with dyslexia "read backwards," although spelling can look quite jumbled at times because students have trouble remembering letter symbols for sounds and forming memories for words. Other problems experienced by people with dyslexia include the following:

- Learning to speak
- Learning letters and their sounds
- Organizing written and spoken language
- Memorizing number facts
- Reading quickly enough to comprehend
- Persisting with and comprehending longer reading assignments
- Spelling
- Learning a foreign language
- Correctly doing math operations

Not all students who have difficulties with these skills have dyslexia. Formal testing of reading,

Dyslexia Basics – Page 3

language, and writing skills is the only way to confirm a diagnosis of suspected dyslexia.

How is dyslexia treated?

Dyslexia is a lifelong condition. With proper help, many people with dyslexia can learn to read and write well. Early identification and treatment is the key to helping individuals with dyslexia achieve in school and in life. Most people with dyslexia need help from a teacher, tutor, or therapist specially trained in using a multisensory, structured language approach. It is important for these individuals to be taught by a systematic and explicit method that involves several senses (hearing, seeing, touching) at the same time. Many individuals with dyslexia need one-on-one help so that they can move forward at their own pace. In addition, students with dyslexia often need a great deal of structured practice and immediate, corrective feedback to develop automatic word recognition skills. For students with dyslexia, it is helpful if their outside academic therapists work closely with classroom teachers.

Schools can implement academic accommodations and modifications to help students with dyslexia succeed. For example, a student with dyslexia can be given extra time to complete tasks, help with taking notes, and work assignments that are modified appropriately. Teachers can give taped tests or allow students with dyslexia to use alternative means of assessment. Students can benefit from listening to books on tape and using text reading and word processing computer programs.

Students may also need help with emotional issues that sometimes arise as a consequence of difficulties in school. Mental health specialists can help students cope with their struggles.

What are the rights of a person with dyslexia?

The Individuals with Disabilities Education Act 2004 (IDEA), Section 504 of the Rehabilitation Act of 1973, and the Americans with Disabilities Act (ADA) define the rights of students with dyslexia and other specific learning disabilities. These individuals are legally entitled to special services to help them overcome and accommodate their learning problems. Such services include education programs designed to meet the needs of these students. The Acts also protect people with dyslexia against unfair and illegal discrimination.

Suggested Readings

- Moats, L. C., & Dakin, K. E. (2008). *Basic facts about dyslexia and other reading problems*. Baltimore: The International Dyslexia Association.
- Shaywitz, S. (2003). Overcoming dyslexia: A new and complete science-based program for reading problems at any level. New York: Knopf.

The International Dyslexia Association (IDA) thanks Louisa C. Moats, Ed.D., and Karen E. Dakin, M.Ed., for their assistance in the preparation of this fact sheet.

"promoting literacy through research, education and advocacy" TM

The International Dyslexia Association · 40 York Road · Fourth Floor · Baltimore · MD · 21204 Tel: 410-296-0232 · Fax: 410-321-5069 · E-mail: info@interdys.org · Website: http://www.interdys.org

©Copyright 2012, The International Dyslexia Association (IDA). IDA encourages the reproduction and distribution of this fact sheet. If portions of the text are cited, appropriate reference must be made. Fact sheets may not be reprinted for the purpose of resale.

JUST THE FACTS... Information provided by The International DYSLEXIA Association[®]

Is My Child Dyslexic?

Individuals with dyslexia have trouble with reading, writing, spelling and/or math even though they have the ability and have had opportunities to learn. Individuals with dyslexia can learn, but they often need specialized instruction to overcome the problem. Often these individuals, who have talented and productive minds, are said to have a language learning difference.

Common characteristics of dyslexia

Most of us have one or two of these characteristics. That does not mean that everyone has dyslexia. A person with dyslexia usually has several of these characteristics that persist over time and interfere with his or her learning.

Oral language

- Late learning to talk
- Difficulty pronouncing words
- Difficulty acquiring vocabulary or using age appropriate grammar
- Difficulty following directions
- Confusion with before/after, right/left, and so on
- Difficulty learning the alphabet, nursery rhymes, or songs
- Difficulty understanding concepts and relationships
- Difficulty with word retrieval or naming problems

Reading

- Difficulty learning to read
- Difficulty identifying or generating rhyming words, or counting syllables in words (*phonological awareness*)
- Difficulty with hearing and manipulating sounds in words (*phonemic awareness*)
- Difficulty distinguishing different sounds in words (*phonological processing*)
- Difficulty in learning the sounds of letters (phonics)
- Difficulty remembering names and shapes of letters, or naming letters rapidly
- Transposing the order of letters when reading or spelling
- Misreading or omitting common short words
- "Stumbles" through longer words
- Poor reading comprehension during oral or silent reading, often because words are not accurately read
- Slow, laborious oral reading

Written language

- Difficulty putting ideas on paper
- Many spelling mistakes
- May do well on weekly spelling tests, but may have many spelling mistakes in daily work
- Difficulty proofreading

Is My Child Dyslexic? – Page 2

Other common symptoms that occur with dyslexia

- Difficulty naming colors, objects, and letters rapidly, in a sequence (RAN: *rapid automatized naming*)
- Weak memory for lists, directions, or facts
- Needs to see or hear concepts many times to learn them
- Distracted by visual or auditory stimuli
- Downward trend in achievement test scores or school performance
- Inconsistent school work
- Teacher says, "If only she would try harder," or "He's lazy."
- Relatives may have similar problems

Common characteristics of other related learning disorders

Dysgraphia (Handwriting)

- Unsure of handedness
- Poor or slow handwriting
- Messy and unorganized papers
- Difficulty copying
- Poor fine motor skills
- Difficulty remembering the kinesthetic movements to form letters correctly

Dyscalculia (Math)

- Difficulty counting accurately
- May misread numbers
- Difficulty memorizing and retrieving math facts
- Difficulty copying math problems and organizing written work
- Many calculation errors
- Difficulty retaining math vocabulary and concepts

ADHD—Attention-Deficit/Hyperactivity Disorder (Attention)

- Inattention
- Variable attention
- Distractibility
- Impulsivity
- Hyperactivity

Dyspraxia (*Motor skills*)

- Difficulty planning and coordinating body movements
- Difficulty coordinating facial muscles to produce sounds

Executive Function/Organization

- Loses papers
- Poor sense of time
- Forgets homework
- Messy desk
- Overwhelmed by too much input
- Works slowly

Is My Child Dyslexic? – Page 3

If your child is having difficulties learning to read and you have noted several of these characteristics in your child, he or she may need to be evaluated for dyslexia or a related disorder.

What kind of instruction does my child need?

Dyslexia and other related learning disorders cannot be cured. Proper instruction promotes reading success and alleviates many difficulties associated with dyslexia. Instruction for individuals with reading and related learning disabilities should be:

- Intensive given every day or very frequently for sufficient time.
- Explicit component skills for reading, spelling, and writing are explained, directly taught, and modeled by the teacher. Children are discouraged from guessing at words.
- Systematic and cumulative has a definite, logical sequence of concept introduction; concepts are ordered from simple to more complex; each new concept builds upon previously introduced concepts, with built in review to aid memory and retrieval.
- Structured has step-by-step procedures for introducing, reviewing, and practicing concepts.
- Multisensory links listening, speaking, reading, and writing together; involves movement and "hands on" learning.

Suggested Readings

Moats, L. C., & Dakin, K. E. (2007). *Basic facts about dyslexia and other reading problems*. Baltimore: The International Dyslexia Association.

- Shaywitz, S. (2003). Overcoming dyslexia: A new and complete science-based program for reading problems at any level. New York: Knopf.
- Tridas, E. Q. (Ed.). (2007). From ABC to ADHD: What every parent should know about dyslexia. Baltimore: The International Dyslexia Association.

The International Dyslexia Association thanks Suzanne Carreker for her assistance in the preparation of this fact sheet.

"promoting literacy through research, education and advocacy" TM

The International Dyslexia Association · 40 York Road · Fourth Floor · Baltimore · MD · 21204 Tel: 410-296-0232 · Fax: 410-321-5069 · E-mail: <u>info@interdys.org</u> · Website: <u>http://www.interdys.org</u>

© Copyright 2008, The International Dyslexia Association (IDA). Published by the IDA Information Services Committee.

IDA encourages the reproduction and distribution of this fact sheet. If portions of the text are cited, appropriate reference must be made.

Fact sheets may not be reprinted for the purpose of resale.

Fact sheet revised September 2008.

JUST THE FACTS... Information provided by The International DYSLEXIA Association[®]

ACCOMMODATING STUDENTS WITH DYSLEXIA IN ALL CLASSROOM SETTINGS

Teaching students with dyslexia across settings is challenging. Both general education and special education teachers seek accommodations that foster the learning and management of a class of heterogeneous learners. It is important to identify accommodations that are reasonable to ask of teachers in all classroom settings. The following accommodations appear reasonable and provide a framework for helping students with learning problems achieve in general education and special education classrooms. They are organized according to accommodations involving materials, interactive instruction, and student performance.

Accommodations Involving Materials

Students spend a large portion of the school day interacting with materials. Most instructional materials give teachers few activities or directions for teaching a large class of students who learn at different rates and in various ways. This section provides material accommodations that enhance the learning of diverse students. Frequently, paraprofessionals, volunteers, and students can help develop and implement various accommodations. Material accommodations include the following:

- 1. Use a tape recorder. Many problems with materials are related to reading disabilities. The tape recorder often is an excellent aid in overcoming this problem. Directions, stories, and specific lessons can be recorded on tape. The student can replay the tape to clarify understanding of directions or concepts. Also, to improve reading skills, the student can read the printed words silently as they are presented on tape.
- 2. Clarify or simplify written directions. Some directions are written in paragraph form and contain many units of information. These can be overwhelming to some students. The teacher can help by underlining or highlighting the significant parts of the directions. Rewriting the directions is often helpful. For example:

Original directions: This exercise will show how well you can locate conjunctions. Read each sentence. Look for the conjunctions. When you locate a conjunction, find it in the list of conjunctions under each sentence. Then circle the number of your answer in the answer column. Directions rewritten and simplified: Read each sentence and circle all conjunctions.

3. Present a small amount of work. The teacher can tear pages from workbooks and materials to present small assignments to students who are anxious about the amount of work to be done. This technique prevents students from examining an entire workbook, text, or material and becoming discouraged by the amount of work. Also, the teacher can reduce the amount of work when it appears redundant.

"promoting literacy through research, education and advocacy"

For example, the teacher can request the student to complete only odd-numbered problems or items with stars by them, or can provide responses to several items and ask the student to complete the rest. Finally, the teacher can divide a worksheet into sections and instruct the student to do a specific section. A worksheet is divided easily by drawing lines across it and writing go and stop within each section.

- 4. Block out extraneous stimuli. If a student is easily distracted by visual stimuli on a full worksheet or page, a blank sheet of paper can be used to cover sections of the page not being worked on at the time. Also, line markers can be used to aid reading, and windows can be used to display individual math problems.
- 5. Highlight essential information. If an adolescent can read a regular textbook but has difficulty finding the essential information, the teacher can mark this information with a highlight pen.
- 6. Locate place in consumable material. In consumable materials in which students progress sequentially (such as workbooks), the student can make a diagonal cut across the lower right-hand corner of the pages as they are completed. With all the completed pages cut, the student and teacher can readily locate the next page that needs to be corrected or completed.
- 7. Provide additional practice activities. Some materials do not provide enough practice activities for students with learning problems to acquire mastery on selected skills. Teachers then must supplement the material with practice activities. Recommended practice exercises include instructional games, peer teaching activities, self-correcting materials, computer software programs, and additional worksheets.
- 8. Provide a glossary in content areas. At the secondary level, the specific language of the content areas requires careful reading. Students often benefit from a glossary of content-related terms.
- 9. Develop reading guides. A reading guide provides the student with a road map of what is written and features periodic questions to help him or her focus on relevant content. It helps the reader understand the main ideas and sort out the numerous details related to the main ideas. A reading guide can be developed paragraph-by-paragraph, page-by-page, or section-by-section.

ACCOMMODATIONS INVOLVING INTERACTIVE INSTRUCTION

The task of gaining students' attention and engaging them for a period of time requires many teaching and managing skills. Teaching and interactions should provide successful learning experiences for each student. Some accommodations to enhance successful interactive instructional activities are:

1. Use explicit teaching procedures. Many commercial materials do not cue teachers to use explicit teaching procedures; thus, the teacher often must adapt a material to include these procedures. Teachers can include explicit teaching steps within their lessons (i.e., present an advanced organizer, demonstrate the skill, provide guided practice, offer corrective feedback, set up independent practice, monitor practice, and review).

Dyslexia Basics – Page 3

- 2. Repeat directions. Students who have difficulty following directions are often helped by asking them to repeat the directions in their own words. The student can repeat the directions to a peer when the teacher is unavailable. The following suggestions can help students understand directions: (a) if directions contain several steps, break down the directions into subsets; (b) simplify directions by presenting only one portion at a time and by writing each portion on the chalkboard as well as stating it orally; and (c) when using written directions, be sure that students are able to read and understand the words as well as comprehend the meaning of sentences.
- 3. Maintain daily routines. Many students with learning problems need the structure of daily routines to know and do what is expected.
- 4. Provide a copy of lecture notes. The teacher can give a copy of lecture notes to students who have difficulty taking notes during presentations.
- 5. Provide students with a graphic organizer. An outline, chart, or blank web can be given to students to fill in during presentations. This helps students listen for key information and see the relationships among concepts and related information.
- 6. Use step-by-step instruction. New or difficult information can be presented in small sequential steps. This helps learners with limited prior knowledge who need explicit or part-to-whole instruction.
- 7. Simultaneously combine verbal and visual information. Verbal information can be provided with visual displays (e.g., on an overhead or handout).
- 8. Write key points or words on the chalkboard. Prior to a presentation, the teacher can write new vocabulary words and key points on the chalkboard or overhead.
- 9. Use balanced presentations and activities. An effort should be made to balance oral presentations with visual information and participatory activities. Also, there should be a balance between large group, small group, and individual activities.
- 10. Use mnemonic instruction. Mnemonic devices can be used to help students remember key information or steps in a learning strategy. (An example of mnemonic instruction is using the word HOMES to remember the names of the Great Lakes. <u>H</u> is for Lake <u>Huron</u>, <u>O</u> is for Lake <u>Ontario</u>, <u>M</u> is for Lake <u>Michigan</u>, <u>E</u> is for Lake <u>Erie</u>, and <u>S</u> is for Lake <u>Superior</u>.)
- 11. Emphasize daily Review. Daily review of previous learning or lessons can help students connect new information with prior knowledge.

Accommodations Involving Student Performance

Students vary significantly in their ability to respond in different modes. For example, students vary in their ability to give oral presentations; participate in discussions; write letters and numbers; write paragraphs; draw objects; spell; work in noisy or cluttered settings; and read, write, or speak at a fast

pace. Moreover, students vary in their ability to process information presented in visual or auditory formats. The following accommodation involving mode of reception and expression can be used to enhance students' performance:

- 1. Change response mode. For students who have difficulty with fine motor responses (such as handwriting), the response mode can be changed to underlining, selecting from multiple choices, sorting, or marking. Students with fine motor problems can be given extra space for writing answers on worksheets or can be allowed to respond on individual chalkboards.
- 2. Provide an outline of the lecture. An outline enables some students to follow the lesson successfully and make appropriate notes. Moreover, an outline helps students to see the organization of the material and ask timely questions.
- Encourage use of graphic organizers. A graphic organizer involves organizing material into a visual format. To develop a graphic organizer, the student can use the following steps: (a) list the topic on the first line, (b) collect and divide information into major headings, (c) list all information relating to major headings on index cards, (d) organize information into major areas, (e) place information under appropriate subheadings, and (f) place information into the organizer format.
- 4. Place students close to the teacher. Students with attention problems can be seated close to the teacher, chalkboard, or work area and away from distracting sounds, materials, or objects.
- 5. Encourage use of assignment books or calendars. Students can use calendars to record assignment due dates, list school related activities, record test dates, and schedule timelines for schoolwork. Students should set aside a special section in an assignment book or calendar for recording homework assignments.
- 6. Reduce copying by including information or activities on handouts or worksheets.
- 7. Have students turn lined paper vertically for math. Lined paper can be turned vertically to help students keep numbers in appropriate columns while computing math problems.
- 8. Use cues to denote important items. Asterisks or bullets can denote questions or activities that count heavily in evaluation. This helps students spend time appropriately during tests or assignments.
- 9. Design hierarchical worksheets. The teacher can design worksheets with problems arranged from easiest to hardest. Early success helps students begin to work.
- 10. Allow use of instructional aids. Students can be provided with letter and number strips to help them write correctly. Number lines, counters, and calculators help students compute once they understand the mathematical operations.
- 11. Display work samples. Samples of completed assignments can be displayed to help students realize expectations and plan accordingly.

The International Dyslexia Association · 40 York Road · Fourth Floor · Baltimore · MD · 21204 Tel: 410-296-0232 · Fax: 410-321-5069 · E-mail: info@interdys.org · Website: http://www.interdys.org

Dyslexia Basics – Page 5

- 12. Use peer-mediated learning. The teacher can pair peers of different ability levels to review their notes, study for a test, read aloud to each other, write stories, or conduct laboratory experiments. Also, a partner can read math problems for students with reading problems to solve.
- 13. Encourage note sharing. A student can use carbon paper or a notebook computer to take notes and then share them with absentees and students with learning problems. This helps students who have difficulty taking notes to concentrate on the presentation.
- 14. Use flexible work times. Students who work slowly can be given additional time to complete written assignments.
- 15. Provide additional practice. Students require different amounts of practice to master skills or content. Many students with learning problems need additional practice to learn at a fluency level.
- 16. Use assignment substitutions or adjustments. Students can be allowed to complete projects instead of oral reports or vice versa. Also, tests can be given in oral or written format. For example, if a student has a writing problem, the teacher can allow her or him to outline information and give an oral presentation instead of writing a paper.

The International Dyslexia Association (IDA) thanks Cecil Mercer, Ed.D., a distinguished professor at the University of Florida, for the preparation of this fact sheet.

©Copyright 2002, The International Dyslexia Association (IDA). 1DA encourages the reproduction and distribution of this fact sheet. If portions of the text are cited, appropriate reference must be made. Fact sheets may not be reprinted for the purpose of resale. Fact Sheet #51 –10/02 Back to Schedule of Meetings

Shelton New Parent Support Program

MULTISENSORY STRUCTURED LANGUAGE TEACHING

What is meant by multisensory teaching?

Multisensory teaching is one important aspect of instruction for dyslexic students that is used by clinically trained teachers. Effective instruction for students with dyslexia is also explicit, direct, cumulative, intensive, and focused on the structure of language. Multisensory learning involves the use of visual, auditory, and kinesthetic-tactile pathways simultaneously to enhance memory and learning of written language. Links are consistently made between the visual (*language we see*), auditory (*language we hear*), and kinesthetic-tactile (*language symbols we feel*) pathways in learning to read and spell.

Margaret Byrd Rawson, a former President of the International Dyslexia Association (IDA), said it well:

"Dyslexic students need a different approach to learning language from that employed in most classrooms. They need to be taught, slowly and thoroughly, the basic elements of their language—the sounds and the letters which represent them—and how to put these together and take them apart. They have to have lots of practice in having their writing hands, eyes, ears, and voices working together for conscious organization and retention of their learning."

Teachers who use this approach help students perceive the speech sounds in words (phonemes) by looking in the mirror when they speak or exaggerating the movements of their mouths. Students learn to link speech sounds (phonemes) to letters or letter patterns by saying sounds for letters they see, or writing letters for sounds they hear. As students learn a new letter or pattern (such as s or th), they may repeat five to seven words that are dictated by the teacher and contain the sound of the new letter or pattern; the students discover the sound that is the same in all the words. Next, they may look at the words written on a piece of paper or the chalkboard and discover the new letter or pattern. Finally, they carefully trace, copy, and write the letter(s) while saying the corresponding sound. The sound may be dictated by the teacher, and the letter name(s) given by the student. Students then read and spell words, phrases, and sentences using these patterns to build their reading fluency. Teachers and their students rely on all three pathways for learning rather than focusing on a "whole word memory method," a "tracing method," or a "phonetic method" alone.

The principle of combining movement with speech and reading is applied at other levels of language learning as well. Students may learn hand gestures to help them memorize the definition of a noun. Students may manipulate word cards to create sentences or classify the words in sentences by physically moving them into categories. They might move sentences around to make paragraphs. The elements of a story may be taught with reference to a threedimensional, tactile aid. In all, the hand, body, and/or movement are used to support comprehension or production of language.

What is the rationale behind multisensory, structured language teaching?

Students with dyslexia often exhibit weaknesses in underlying language skills involving speech sound (phonological) and print (orthographic) processing and in building brain pathways that connect speech with print. The brain pathways used for reading and spelling must develop to connect many brain areas and must transmit information with sufficient speed and accuracy. Most students with dyslexia have weak phonemic awareness, meaning they are unaware of the role sounds play in words. These students may also have difficulty rhyming words, blending sounds to make words, or segmenting words into sounds. Because of their trouble establishing associations between sounds and symbols, they also have trouble learning to recognize words automatically ("by sight") or fast enough to allow comprehension. If they are not accurate with sounds or symbols, they will have trouble forming memories for common words, even the "little" words in students' books. They need specialized instruction to master the alphabetic code and to form those memories.

When taught by a multisensory approach, students have the advantage of learning alphabetic patterns and words with engagement of all learning modalities. Dr. Samuel Terry Orton, one of the first to recognize the syndrome of dyslexia in students, suggested that teaching the "fundamentals of phonic association with letter forms, both visually presented and reproduced in writing until the correct associations were built up," would benefit students of all ages.

What is the Orton-Gillingham Approach?

Dr. Orton and his colleagues began using multisensory techniques in the mid-1920's at the mobile mental health clinic he directed in Iowa. Dr. Orton was influenced by the kinesthetic method described by Grace Fernald and Helen Keller. He suggested that kinesthetic-tactile reinforcement of visual and auditory associations could correct the tendency of confusing similar letters and transposing the sequence of letters while reading and writing. For example, students who confuse b and d are taught to use consistent, different strokes in forming each letter. Students make the vertical line before drawing the circle in printing the letter b; they form the circle before drawing the vertical line in printing the letter d. Anna Gillingham and Bessie Stillman based their original 1936 teaching manual for the "alphabetic method" on Dr. Orton's theories. They combined multisensory techniques with teaching the structure of written English, including the sounds (phonemes), meaning units (morphemes such as prefixes, suffixes, and roots) and common spelling rules. The phrase "Orton-Gillingham approach" refers to the structured, sequential, multisensory techniques established by Dr. Orton, Ms. Gillingham, and their colleagues. Many programs today incorporate methods and principles first described in this foundational work, as well as other practices supported by research.

Is there solid evidence that multisensory teaching is effective for students with dyslexia?

Current research, much of it supported by the National Institute of Child Health and Human Development (NICHD), has demonstrated the value of explicit, structured language teaching for all students, especially those with dyslexia. Programs that work differ in their techniques but have many principles in common. The multisensory principle that is so valued by experienced clinicians has not yet been isolated in controlled, comparison studies of reading instruction, but most programs that work do include multisensory practice for symbol learning. Instructional approaches that are effective use direct, explicit teaching of lettersound relationships, syllable patterns, and meaningful word parts, and provide a great deal of successful practice of skills that have been taught. Fluency-building exercises, vocabulary instruction, language comprehension and writing are also included in comprehensive programs of instruction and intervention. Word recognition and spelling skills are applied in meaningful reading and writing of sentences and text passages, and students receive immediate feedback if they make mistakes. Guessing at words and skipping words are discouraged and replaced by knowledge of how to analyze and

read unknown words. Other key principles of instruction are listed below.

Summary: What are the principles of a multisensory, structured language approach?

Additional ways to enhance foreign language learning success include the following:

- Simultaneous, Multisensory (VAKT): Teaching uses all learning pathways in the brain (i.e., visual, auditory, kinesthetictactile) simultaneously or sequentially in order to enhance memory and learning.
- Systematic and Cumulative: Multisensory language instruction requires that the organization of material follows the logical order of the language. The sequence must begin with the easiest and most basic concepts and progress methodically to more difficult material. Each concept must also be based on those already learned. Concepts taught must be systematically reviewed to strengthen memory.
- **Direct Instruction:** The inferential learning of any concept cannot be taken for granted. Multisensory language instruction requires direct teaching of all concepts with continuous student-teacher interaction.
- **Diagnostic Teaching:** The teacher must be adept at flexible or individualized teaching. The teaching plan is based on careful and continuous assessment of the individual's needs. The content presented must be mastered step by step for the student to progress.
- Synthetic and Analytic Instruction: Multisensory, structured language programs include both synthetic and analytic instruction. Synthetic instruction presents the parts of the language and then teaches how the parts work together to form a whole. Analytic instruction presents the whole and teaches how this

can be broken down into its component parts.

• **Comprehensive and Inclusive:** All levels of language are addressed, often in parallel, including sounds (phonemes), symbols (graphemes), meaningful word parts (morphemes), word and phrase meanings (semantics), sentences (syntax), longer passages (discourse), and the social uses of language (pragmatics).

IDA has supported the development of a matrix of multisensory, structured language (MSL) programs to enable consumers to see the similarities and differences among various programs. The programs were chosen for inclusion in the matrix because they have a long history of use in clinics and classrooms where the programs have been refined over time. These programs included in the matrix are those used at every "tier" of student ability. Some are designed for whole class instruction to prevent academic failure. Some are designed for small group instruction. And some are designed for the intensive instruction needed for students with severe reading disabilities. This Matrix of Multisensory Structured Language Programs is posted on the IDA website for downloading or can be obtained in print form from the IDA bookstore.

Related Readings:

- Birsh, J. R. (Ed.). (2005). *Multisensory teaching* of basic language skills. Baltimore: Paul H. Brookes Publishing Co.
- Carreker, S., & Birsh, J. R. (2005). *Multisensory teaching of basic language skills: Activity book.* Baltimore: Paul H. Brookes Publishing Co.
- Fletcher, J. M., Lyon, G. R., Fuchs, L. S., & Barnes, M. A. (2007). *Learning disabilities: From identification to intervention*. New York: The Guilford Press.

- Henry, M. K. (2003). Unlocking literacy: Effective decoding and spelling instruction. Baltimore: Paul H. Brookes Publishing Co.
- Schupack, H., & Wilson, B., (1997). The "R" book, reading, writing & spelling: The multisensory structured language approach. Baltimore: The International Dyslexia Association.
- Shaywitz, S. E. (2003). Overcoming dyslexia: A new and complete science-based program for reading problems at any level. New York: Knopf.
- Wolf, M. (2007). *Proust and the squid: The story and science of the reading brain*. New York: Harper Collins Publishers.

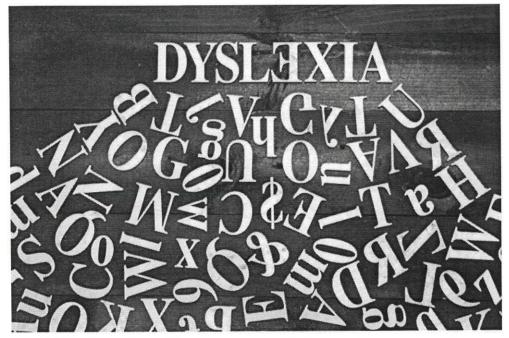
The International Dyslexia Association (IDA) thanks Marcia K. Henry, Ph.D., for her assistance in the preparation of this fact sheet.

"promoting literacy through research, education and advocacy" TM

The International Dyslexia Association · 40 York Road · Fourth Floor · Baltimore · MD · 21204 Tel: 410-296-0232 · Fax: 410-321-5069 · E-mail: <u>info@interdys.org</u> · Website: <u>http://www.interdys.org</u>

©Copyright 2009, The laternational Dyslexia Association (IDA). Published by the IDA Information Services Committee. IDA encourages the reproduction and distribution of this fact sheet. If portions of the text are cited, appropriate reference must be made. Fact sheets may not be reprinted for the purpose of resale. Fact sheet revised November 2008.





Researchers have discovered that in people with dyslexia the brain has a diminished ability to acclimate to a repeated input — a trait known as neural adaptation.

Distinctive brain pattern may underlie dyslexia Study suggests reduced plasticity could account for reading difficulties.

Anne Trafton | MIT News Office December 21, 2016

A distinctive neural signature found in the brains of people with dyslexia may explain why these individuals have difficulty learning to read, according to a new study from MIT neuroscientists.

The researchers discovered that in people with dyslexia, the brain has a diminished ability to acclimate to a repeated input — a trait known as neural adaptation. For example, when dyslexic students see the same word repeatedly, brain regions involved in reading do not show the same adaptation seen in typical readers.

This suggests that the brain's plasticity, which underpins its ability to learn new things, is reduced, says John Gabrieli, the Grover M. Hermann Professor in Health Sciences and Technology, a professor of brain and cognitive sciences, and a member of MIT's McGovern Institute for Brain Research.

"It's a difference in the brain that's not about reading per se, but it's a difference in perceptual learning that's pretty broad," says Gabrieli, who is the study's senior author. "This is a path by which a brain difference could influence learning to read, which involves so many demands on plasticity."

Former MIT graduate student Tyler Perrachione, who is now an assistant professor at Boston

PRESS MENTIONS

MIT researchers have found that reduced plasticity in the brains of people with dyslexia may explain why they experience difficulties with reading and with processing spoken speech, writes Kevin Murnane of *Forbes*. Murnane explains that the findings "indicate that dyslexia is not just about reading. It involves a reduction in neural adaptation to a variety of perceptual stimuli."

Forbes

University, is the lead author of the study, which appears in the Dec. 21 issue of Neuron.

Reduced plasticity

The MIT team used magnetic resonance imaging (MRI) to scan the brains of young adults with and without reading difficulties as they performed a variety of tasks. In the first experiment, the subjects listened to a series of words read by either four different speakers or a single speaker.

The MRI scans revealed distinctive patterns of activity in each group of subjects. In nondyslexic people, areas of the brain that are involved in language showed neural adaption after hearing words said by the same speaker, but not when different speakers said the words. However, the dyslexic subjects showed much less adaptation to hearing words said by a single speaker.

Neurons that respond to a particular sensory input usually react strongly at first, but their response becomes muted as the input continues. This neural adaptation reflects chemical changes in neurons that make it easier for them to respond to a familiar stimulus, Gabrieli says. This phenomenon, known as plasticity, is key to learning new skills.

"You learn something upon the initial presentation that makes you better able to do it the second time, and the ease is marked by reduced neural activity," Gabrieli says. "Because you've done something before, it's easier to do it again."

The researchers then ran a series of experiments to test how broad this effect might be. They asked subjects to look at series of the same word or different words; pictures of the same object or different objects; and pictures of the same face or different faces. In each case, they found that in people with dyslexia, brain regions devoted to interpreting words, objects, and faces, respectively, did not show neural adaptation when the same stimuli were repeated multiple times.

"The brain location changed depending on the nature of the content that was being perceived, but the reduced adaptation was consistent across very different domains," Gabrieli says.

He was surprised to see that this effect was so widespread, appearing even during tasks that have nothing to do with reading; people with dyslexia have no documented difficulties in recognizing objects or faces.

He hypothesizes that the impairment shows up primarily in reading because deciphering letters and mapping them to sounds is such a demanding cognitive task. "There are probably few tasks people undertake that require as much plasticity as reading," Gabrieli says.

Early appearance

In their final experiment, the researchers tested first and second graders with and without reading difficulties, and they found the same disparity in neural adaptation.

"We got almost the identical reduction in plasticity, which suggests that this is occurring quite

TIME reporter Alice Park writes about a study by Prof. John Gabrieli that shows that the difficulty people with dyslexia experience when reading could be caused by reduced plasticity in the brain. "We need to figure out a curriculum or approach that matches the differences they have," explains Gabrieli.

TIME

A new study co-authored by Prof. John Gabrieli shows that the brains of people with dyslexia respond differently not only to words, but also objects and faces, reports Felice Freyer for *The Boston Globe*. The findings point to "the core biological difference in the brains of people with dyslexia," explains Prof. John Gabrieli.

The Boston Globe

RELATED

John Gabrieli
McGovern Institute for Brain Research
Department of Brain and Cognitive Sciences
School of Science

ARCHIVES



Brain scans may help diagnose dyslexia



Dyslexia independent of IQ



Recognizing voices depends on language ability early in learning to read," Gabrieli says. "It's not a consequence of a different learning experience over the years in struggling to read."

Guinevere Eden, a professor of pediatrics and director of the Center for the Study of Learning at Georgetown University Medical Center, described the study as "groundbreaking."

"For children with dyslexia, we know that the brain looks different in terms of anatomy and function, but we have not been able to establish why," says Eden, who was not involved in the research. "This study makes an important step in that direction: It gets to the true characteristics of the properties of the neurons in these brain regions, not just their outward appearance."

Gabrieli's lab now plans to study younger children to see if these differences might be apparent even before children begin to learn to read. They also hope to use other types of brain measurements such as magnetoencephalography (MEG) to follow the time course of the neural adaptation more closely.

The research was funded by the Ellison Medical Foundation, the National Institutes of Health, and a National Science Foundation Graduate Research Fellowship.

Topics: Research Brain and cognitive sciences Health sciences and technology McGovern Institute School of Science National Science Foundation (NSF) National Institutes of Health (NIH) Learning

About This Website

This Website is maintained by the MIT News Office, part of the Office of Communications.

MIT News Office • Building 11-400 Massachusetts Institute of Technology • Cambridge, MA 02139-4307



FIRST PERSON

Unidentified Dyslexia Takes Heavy Toll

By Kyle Redford

May 24, 2017

Unidentified dyslexia is more common than one might disk to Story think. The prevalence numbers vary, but research tells us that there are too many unidentified and quietly struggling dyslexic students in our K-12 classrooms and schools. The National Institutes of Health estimates that between 6 percent and 17 percent of school-age children have some form of dyslexia, although not all of those students may have been identified by their schools. Some unidentified students may present as lazy, disruptive, or lacking in academic potential, while others manage to deploy enough energy and intellectual ability to hide their difficulties and pass along with their disability undetected. However, without effective support, neither group of students can achieve their full potential.

Anyone who has taught a dyslexic student has observed that dyslexia, typically considered a reading disability, affects other areas of learning. It makes spelling difficult. It makes writing difficult. It can even make memorizing math facts difficult. It simply makes school difficult-every day and in every way.

A 2016 study by neuroscientists at the Massachusetts Institute of Technology may help to explain why dyslexia, typically considered a reading disorder, also creates learning obstacles in other academic areas. The MIT researchers discovered that the part of the brain that is used to learn new things is diminished in the dyslexic brain. Using MRI scans, researchers observed that people with reading difficulties struggled to recognize objects and faces too-tasks that have nothing to do with reading.

The researchers hypothesize that we associate this struggle only with reading because reading is a particularly difficult thing to learn to do. Consequently, that weakness is more easily observed. But weakness in reading may actually serve as a detection system for a more generalized processing difference.

Given the practical school challenges related to dyslexia, early identification of the issue is

important so that children can access and qualify for critical interventions, tools, and accommodations to aid in their learning. Concrete supports such as specialized reading instruction, extra time on standardized tests, or the use of programs that allow students to combine both text and audio when they read (such as **Learning Ally** and **Bookshare**) can go a long way in helping dyslexics access content and information. Additionally, dictation and predictive spelling software can help them effectively show what they know.

However, the value and urgency of early identification is driven by an additional, more profound threat: Unidentified dyslexic children often privately think they are "stupid" or have diminished potential. They spend much of their school day focused on learning how to use basic mechanical skills with which they typically struggle. Worse yet, they look around the classroom and see their peers having a much easier time with these same skills, triggering confusion, frustration, anxiety, and humiliation.

After expending tremendous effort to achieve results, many dyslexics eventually avoid school work. It seems more appealing to skip the work than to struggle with it and possibly risk drawing attention to their challenges. To "save face," students may adopt a low-effort or minimal-investment posture. Students fear of their struggles being "found out" also prompts them to spend much of their mental energy trying to avoid detection. They don't *want* their teachers and classmates to know how hard it is for them to perform certain tasks because they worry that it will reflect negatively on their intelligence.

And yet, none of the learning skills they struggle with are any indication of their thinking abilities.

On the contrary, dyslexics are often exceptional thinkers. Outside of school, one does not have to look far to find examples of dyslexics as leaders in diverse fields such as science, politics, medicine, business, law, and the arts. More often than not, those professional success stories come with an equally exceptional story of school struggle. Even dyslexic superstars report that their early years of failing and feeling stupid in school left psychological scars too deep to be vanquished by their adult success. Yet, many also confirm that identifying dyslexia as the root cause of their learning struggles was transformational and liberating.

In order to identify dyslexics, teachers have to know the clues. Dyslexics are slow and effortful readers, but they are often the students who demonstrate a sophisticated understanding of content or story. They often have sloppy handwriting and struggle with spelling, but they have amazing ideas. In math, they may be the student who cannot retain their math facts, but readily offer creative ways to solve the problems. They struggle with written tests, but may lead class discussion. Overall, their weak mechanical skills shouldn't be any indication of their intellectual abilities.

As Frederick Douglass wisely warned, it is "easier to build strong children than repair broken men." In the case of dyslexia, the earlier we can intervene in a dyslexic student's life, the less of a toll it will take on his or her sense of confidence and competency. Identification is the first step in explaining the struggles and securing necessary supports. Additionally, understanding that dyslexia is a mechanical disability, not a thinking disability, goes a long way in dispelling the silent shame that can potentially haunt a student for life. This clarity is critical because students have a much better chance of inhabiting their potential if they (and their parents and teachers) believe in it. Back to Schedule of Meetings


Shelton New Parent Support Program



Menu

Dyslexia and the Brain: What Does Current Research Tell Us?

By: Roxanne F. Hudson, Leslie High, Stephanie Al Otaiba



The identification of a child with dyslexia is a difficult process, but there are ways that parents and teachers can learn more about the reading difficulty and support the child's learning.

Developmental dyslexia and how it relates to brain function are complicated topics that researchers have been studying since dyslexia was first described over a hundred years ago.

W. Pringle Morgan (cited in Shaywitz, 1996), a doctor in Sussex, England, described the puzzling case of a boy in the British Medical Journal: "Percy aged 14 has always been a bright and intelligent boy, quick at games, and in no way inferior to others of his age. His great difficulty has been – and is now – his inability to read" (p. 98).

Almost every teacher in the United States has at least one student who could fit the same description written so many years ago. This situation leads many school personnel to wonder why their articulate, clearly bright student has so many problems with what appears to be a simple task – reading a text that everyone else seems to easily comprehend.

Having information about the likely explanation for and potential cause of the student's difficulties often relieves teachers' fears and uncertainties about how to teach the student and how to think about providing instruction that is relevant and effective.

Current research on dyslexia and the brain provide the most up-to-date information available about the problems faced by over 2.8 million school-aged children.

When talking with teachers about their students who struggle with reading, we have encountered similar types of questions from teachers. They often wonder, What is dyslexia? What does brain research tell us about reading problems and what does this information mean for classroom instruction?

The purpose of this article is to explain the answers to these questions and provide foundational knowledge that will lead to a firmer understanding of the underlying characteristics of students with dyslexia. A greater understanding of the current brain research and how it relates to students with dyslexia is important in education and will help teachers understand and evaluate possible instructional interventions to help their students succeed in the classroom.

What is dyslexia?

Dyslexia is an often-misunderstood, confusing term for reading problems. The word dyslexia is made up of two different parts: *dys* meaning not or difficult, and *lexia* meaning words, reading, or language. So quite literally, dyslexia means difficulty with words (Catts & Kamhi, 2005).

Despite the many confusions and misunderstandings, the term dyslexia is commonly used by medical personnel, researchers, and clinicians. One of the most common misunderstandings about this condition is that dyslexia is a problem of letter or word reversals (*b*/*d*, *was*/*saw*) or of letters, words, or sentences "dancing around" on the page (Rayner, Foorman, Perfetti, Pesetsky, & Seidenberg, 2001).

In fact, writing and reading letters and words backwards are common in the early stages of learning to read and write among average and dyslexic children alike, and the presence of reversals may or may not indicate an underlying reading problem. See Table 1 for explanations of this and other common misunderstandings.

One of the most complete definitions of dyslexia comes from over 20 years of research:

Dyslexia is a specific learning disability that is neurobiological in origin. It is characterized by difficulties with accurate and/or fluent word recognition and by poor spelling and decoding abilities. These difficulties typically result from a deficit in the phonological component of language that is often unexpected in relation to other cognitive abilities and the provision of effective classroom instruction. (Lyon, Shaywitz, & Shaywitz, 2003, p. 2)

Dyslexia is a specific learning disability in reading that often affects spelling as well. In fact, reading disability is the most widely known and most carefully studied of the

learning disabilities, affecting 80% of all those designated as learning disabled. Because of this, we will use the terms dyslexia and reading disabilities (RD) interchangeably in this article to describe the students of interest.

It is neurobiological in origin, meaning that the problem is located physically in the brain. Dyslexia is not caused by poverty, developmental delay, speech or hearing impairments, or learning a second language, although those conditions may put a child more at risk for developing a reading disability (Snow, Burns, & Griffin, 1998).

Children with dyslexia will often show two obvious difficulties when asked to read text at their grade level. First, they will not be able to read as many of the words in a text by sight as average readers. There will be many words on which they stumble, guess at, or attempt to "sound out." This is the problem with "fluent word recognition" identified in the previous definition.

Second, they will often show decoding difficulties, meaning that their attempts to identify words they do not know will produce many errors. They will not be very accurate in using letter-sound relationships in combination with context to identify unknown words.

These problems in word recognition are due to an underlying deficit in the sound component of language that makes it very difficult for readers to connect letters and sounds in order to decode. People with dyslexia often have trouble comprehending what they read because of the great difficulty they experience in accessing the printed words.

TABLE 1: Common misunderstandings about students with reading disabilities

Writing letters and words backwards are symptoms of dyslexia.

Writing letters and words backwards are common in the early stages of learning to read and write among average and dyslexic children alike. It is a sign that orthographic representations (i.e., letter forms and spellings of words) have not been firmly established, not that a child necessarily has a reading disability (Adams, 1990).

Reading disabilities are caused by visual perception problems.

The current consensus based on a large body of research (e.g., Lyon et al., 2003; Morris et al., 1998; Rayner et al., 2001; Wagner & Torgesen, 1987) is that dyslexia is best characterized as a problem with language processing at the phoneme level, not a problem with visual processing.

If you just give them enough time, children will outgrow dyslexia.

There is no evidence that dyslexia is a problem that can be outgrown. There is, however, strong evidence that children with reading problems show a continuing persistent deficit in their reading rather than just developing later than average children (Francis, Shaywitz, Stuebing, Shaywitz, & Fletcher, 1996). More strong

evidence shows that children with dyslexia continue to experience reading problems into adolescence and adulthood (Shaywitz et al., 1999, 2003).

More boys than girls have dyslexia.

Longitudinal research shows that as many girls as boys are affected by dyslexia (Shaywitz, Shaywitz, Fletcher, & Escobar, 1990). There are many possible reasons for the overidentification of males by schools, including greater behavioral acting out and a smaller ability to compensate among boys. More research is needed to determine why.

Dyslexia only affects people who speak English.

Dyslexia appears in all cultures and languages in the world with written language, including those that do not use an alphabetic script such as Korean and Hebrew. In English, the primary difficulty is accurate decoding of unknown words. In consistent orthographies such as German or Italian, dyslexia appears more often as a problem with fluent reading – readers may be accurate, but very slow (Ziegler & Goswami, 2005).

People with dyslexia will benefit from colored text overlays or lenses.

There is no strong research evidence that intervention using colored overlays or special lenses has any effect on the word reading or comprehension of children with dyslexia (American Optometric Association, 2004; Iovino, Fletcher, Breitmeyer, & Foorman, 1998).

A person with dyslexia can never learn to read.

This is simply not true. The earlier children who struggle are identified and provided systematic, intense instruction, the less severe their problems are likely to be (National Institute of Child Health and Human Development, 2000; Torgesen, 2002). With adequately intensive instruction, however, even older children with dyslexia can become accurate, albeit slow readers (Torgesen et al., 2001).

What areas of the brain relate to language and reading?

The human brain is a complex organ that has many different functions. It controls the body and receives, analyzes, and stores information.

The brain can be divided down the middle lengthwise into a right and a left hemisphere. Most of the areas responsible for speech, language processing, and reading are in the left hemisphere, and for this reason we will focus all of our descriptions and figures on the left side of the brain. Within each hemisphere, we find the following four brain lobes (see Figure 1).

• The **frontal lobe** is the largest and responsible for controlling speech, reasoning, planning, regulating emotions, and consciousness.

In the 19th century, Paul Broca was exploring areas of the brain used for language and noticed a particular part of the brain that was impaired in a man whose speech became limited after a stroke. This area received more and more attention, and today we know that Broca's area, located here in the frontal lobe, is important for the organization, production, and manipulation of language and speech (Joseph, Noble, & Eden, 2001). Areas of the frontal lobe are also important for silent reading proficiency (Shaywitz et al., 2002).

- The **parietal lobe** is located farther back in the brain and controls sensory perceptions as well as linking spoken and written language to memory to give it meaning so we can understand what we hear and read.
- The **occipital lobe**, found at the back of the head, is where the primary visual cortex is located. Among other types of visual perception, the visual cortex is important in the identification of letters.
- The **temporal lobe** is located in the lower part of the brain, parallel with the ears, and is involved in verbal memory.

Wernicke's area, long known to be important in understanding language (Joseph et al., 2001), is located here. This region, identified by Carl Wernicke at about the same time and using the same methods as Broca, is critical in language processing and reading.

In addition, converging evidence suggests that two other systems, which process language within and between lobes, are important for reading (see Figure 2).

The first is the **left parietotemporal system** (Area A in Figure 2) that appears to be involved in word analysis – the conscious, effortful decoding of words (Shaywitz et al., 2002). This region is critical in the process of mapping letters and written words onto their sound correspondences – letter sounds and spoken words (Heim & Keil, 2004). This area is also important for comprehending written and spoken language (Joseph et al., 2001).

The second system that is important for reading is the **left occipitotemporal area** (Area B in Figure 2). This system seems to be involved in automatic, rapid access to whole words and is a critical area for skilled, fluent reading (Shaywitz et al., 2002, 2004).

What does brain imaging research tell us about dyslexia?

Structural brain differences

Studies of structural differences in the brains of people of all ages show differences between people with and without reading disabilities.

The brain is chiefly made up of two types of material: gray matter and white matter. Gray matter is what we see when we look at a brain and is mostly composed of nerve cells. Its primary function is processing information. White matter is found within the deeper parts of the brain, and is composed of connective fibers covered in myelin, the coating designed to facilitate communication between nerves. White matter is primarily responsible for information transfer around the brain.

Booth and Burman (2001) found that people with dyslexia have less gray matter in the left parietotemporal area (Area A in Figure 2) than nondyslexic individuals. Having less gray matter in this region of the brain could lead to problems processing the sound structure of language (phonological awareness).

Many people with dyslexia also have less white matter in this same area than average readers, which is important because more white matter is correlated with increased reading skill (Deutsch, Dougherty, Bammer, Siok, Gabrieli, & Wandell, 2005). Having less white matter could lessen the ability or efficiency of the regions of the brain to communicate with one another.

Other structural analyses of the brains of people with and without RD have found differences in hemispherical asymmetry. Specifically, most brains of right-handed, nondyslexic people are asymmetrical with the left hemisphere being larger than the same area on the right.

In contrast, Heim and Keil (2004) found that right-handed people with dyslexia show a pattern of symmetry (right equals left) or asymmetry in the other direction (right larger than left). The exact cause of these size differences is the subject of ongoing research, but they seem to be implicated in the reading and spelling problems of people with dyslexia.

Functional brain differences

We lack space here for a detailed explanation of imaging techniques. For excellent descriptions of several techniques, readers are directed to Papanicolaou, Pugh, Simos, and Mencl (2004) and Richards (2001).

One commonly used method for imaging brain function is functional magnetic resonance imaging (fMRI), a noninvasive, relatively new method that measures physiological signs of neural activation using a strong magnet to pinpoint blood flow. This technique is called "functional" because participants perform tasks while in (or under) the magnet, allowing measurement of the functioning brain rather than the activity of the brain at rest.

Several studies using functional imaging techniques that compared the brain activation patterns of readers with and without dyslexia show potentially important patterns of differences. We might expect that readers with RD would show underactivation in areas where they are weaker and overactivation in other areas in order to compensate, and that is exactly what many researchers have found (e.g., Shaywitz et al., 1998).

This type of functional imaging research has just begun to be used with children. This is in part because of the challenges involved in imaging children, including the absolute need for the participant's head to remain motionless during the scanning.

We will present the largest, best-specified study as an example of these new findings with children. Shaywitz et al. (2002) studied 144 righthanded children with and without RD on a variety of in- and out-of-magnet tasks. They compared brain activation between the two groups of children on tasks designed to tap several component processes of reading:

- identifying the names or sounds of letters
- sounding out nonsense words
- sounding out and comparing meanings of real words

The nonimpaired readers had more activation in all of the areas known to be important for reading than the children with dyslexia.

Shaywitz et al. (2002) also found that the children who were good decoders had more activation in the areas important for reading in the left hemisphere and less in the right hemisphere than the children with RD.

They suggested that for children with RD, disruption in the rear reading systems in the left hemisphere that are critical for skilled, fluent reading (Area B in Figure 2) leads the children to try and compensate by using other, less efficient systems (Area A in Figure 2 and systems in the right hemisphere).

This finding could explain the common experience in school that even as children with dyslexia develop into accurate readers, their reading in grade-level text is often still slow and labored without any fluency (e.g., Torgesen, Rashotte, & Alexander, 2001).

In summary, the brain of a person with dyslexia has a different distribution of metabolic activation than the brain of a person without reading problems when accomplishing the same language task. There is a failure of the left hemisphere rear brain systems to function properly during reading.

Furthermore, many people with dyslexia often show greater activation in the lower frontal areas of the brain. This leads to the conclusion that neural systems in frontal regions may compensate for the disruption in the posterior area (Shaywitz et al., 2003). This information often leads educators to wonder whether brain imaging can be used as a diagnostic tool to identify children with reading disabilities in school.

Can we screen everyone who has reading difficulties?

Not yet. It is an appealing vision of putting a child we are concerned about in an fMRI machine to quickly and accurately identify his or her problem, but research has not taken us that far.

There are several reasons why a clinical or school-based use of imaging techniques to

identify children with dyslexia is not currently feasible. One is the enormous cost of fMRI machines, the computers, and the software needed to run them. Another part of the cost is the staff that is needed to run and interpret the results.

Also, in order for this technology to be used for diagnosis, it needs to be accurate for individuals. Currently, results are reliable and reported for groups of participants, but not necessarily for individuals within each group (Richards, 2001; Shaywitz et al., 2002).

The number of children who would be identified as being average when they really have a problem (false negatives) or as having a problem when they are average (false positives) would need to be significantly lower for imaging techniques to be used for diagnosis of individual children.

Can dyslexia be cured?

In a word, no. Dyslexia is a lifelong condition that affects people into old age. However, that does not mean that instruction cannot remediate some of the difficulties people with dyslexia have with written language. A large body of evidence shows what types of instruction struggling readers need to be successful (e.g., National Institute of Child Health and Human Development, 2000; Snow et al., 1998; Torgesen, 2000).

Now researchers can also "look" inside the brains of children before and after an intensive intervention and see for the first time the effects of the intervention on the brain activity of children with RD. The following are two such studies.

Aylward et al. (2003) imaged 10 children with dyslexia and 11 average readers before and after a 28-hour intervention that only the students with dyslexia received. They compared the two groups of students on out-of-magnet reading tests as well as the level of activation during tasks of identifying letter sounds.

They found that while the control children showed no differences between the two imagings, the students who received the treatment showed a significant increase in activation in the areas important for reading and language during the phonological task. Before the intervention, the children with RD showed significant underactivation in these areas as compared to the control children, and after the treatment their profiles were very similar.

These results must be viewed with caution because of several limitations. One limitation is the lack of specificity about the intervention that was provided, another is the small sample size, and the last is the lack of an experimental control group (i.e., a group of children with RD who did not receive the treatment). Without an experimental control group, we cannot be certain that the intervention caused the changes found in the brain activation because of so many other possible explanations.

Shaywitz et al. (2004) addressed these limitations in their investigation of brain activation changes before and after an intervention. They studied 78 second and third

graders with reading disabilities who were randomly assigned to three groups:

- the experimental intervention
- school-based remedial programs
- control

A summary of the instructional intervention is provided in Table 2 and a full and detailed description of the intervention and out-of-magnet reading assessments can be found in Blachman et al. (2004).

TABLE 2: Summary of intervention used in brain imaging study of students with RD

Duration

The individual tutoring intervention occurred daily for 50 minutes from September to June, which yielded an average of 126 sessions or 105 tutoring hours per student.

Instruction

Each session consisted of a framework of five steps that the tutors followed with each student. This framework was not scripted, but was individualized based on the student's progress.

- Step 1: Brief and quick-paced review of sound-symbol relationships from previous lessons and introduction of new correspondences.
- Step 2: Word work practice of phonemic segmentation and blending with letter cards or tiles, which occurred in a very systematic and explicit fashion.
- Step 3: Fluency building with sight words and phonetically regular words made up of previously taught sound-symbol correspondences.
- Step 4: Oral reading practice in phonetically controlled text, uncontrolled trade books, and nonfiction texts.
- Step 5: Writing words with previously taught patterns from dictation.

Content

The intervention consisted of six levels that began with simple closed syllable words (e.g., *cat*) and ended with multisyllabic words consisting of all six syllable types.

For a complete description of the instructional intervention, see Blachman et al. (2004).

Before the intervention, all groups looked similar in their brain activity, but immediately after the intervention the experimental and control groups had increased activation in the left hemispheric regions important for reading.

One year after intervention, the experimental group showed increased activity in the occipito-temporal region important for automatic, fluent reading (Area B in Figure 2), while at both time points the level of compensatory activation in the right hemisphere decreased.

Shaywitz et al. (2002) concluded, "These findings indicate that the use of an

evidence-based phonologic reading intervention facilitates the development of those fast-paced neural systems that underlie skilled reading" (p. 931).

Important considerations to keep in mind about the brain research

While research advances have allowed us to look more closely within the brain for the first time and revealed important information about how and where we think during reading, there are important considerations that must be remembered.

One is that with the exception of the research by B.E. Shaywitz, S. Shaywitz, and their colleagues, the sample sizes in each study are very small. The evidence from these small studies is converging into results that are reliable, but the results may change as more and more participants are included in the research base. This is especially true with children where both the number of studies and the sample sizes are quite small.

Second, we must consider the type of task being used in the magnet. Because of the requirement that the person's head not move during the imaging, researchers are not able to study people actually reading aloud. Instead, they give tasks that require the person to read silently and then make a decision that he or she indicates with a push button (e.g., Do the letters t and v rhyme? Do *leat* and *jete* rhyme?).

Because the researchers have worked carefully on these tasks and have specified the particular process that is being measured, we can trust their conclusions about what the activation levels mean; however, the tasks are quite removed from natural classroom reading and should not be interpreted as if they were the same. The area of brain research is developing rapidly; technological advances are being made that will address these issues as time goes on.

Recommendations for teachers

What does all of this information mean for school personnel and their students? Once teachers understand the underlying processes and causes of reading disabilities, they can use this information as they work with students and their families. The following are specific recommendations based on the neurological research:

• Adequate assessment of language processing is important in determining why students struggle to learn to read.

Dyslexia, or reading disability, is a disorder of the language processing systems in the brain. Specific information about exactly what sorts of weaknesses are present is needed in order to determine the appropriate instruction to meet each student's needs.

• Imaging research confirms that simple tasks can more reliably be interpreted as "red flags" suggesting that a young child may be at risk for dyslexia.

It is vital to begin using screening and progress monitoring procedures early on

to measure children's understanding of sounds in speech, letter sounds in words, and fluent word recognition. Using such assessment in an ongoing way throughout a child's school career can help teachers know what skills to teach and whether a child is developing these skills.

• Explicit, intense, systematic instruction in the sound structure of language (phonemic awareness) and in how sounds relate to letters (phonics) is needed for readers with dyslexia.

Imaging research confirmed that instruction in the alphabetic principle caused distinct differences in brain activation patterns in the students with RD (Shaywitz et al., 2004). Keep in mind that the intervention was explicit, intense, long term, and specifically focused on phonological processing, phonics, and fluency.

• The roles of motivation and fear of failing are important when discussing reading problems.

Students do not struggle simply because they are not trying hard enough. They may have a brain difference that requires them to be taught in a more intense fashion than their peers. Without intense intervention, low motivation may develop as students try to avoid a difficult and painful task.

 School personnel can use their knowledge of the neurological characteristics and basis of dyslexia to help their students understand their strengths and weaknesses around reading and language.

Understanding a possible reason why they find something difficult that no one else seems to struggle with may help relieve some of the mystery and negative feelings that many people with a disability feel. Sharing our knowledge of brain research may demystify dyslexia and help students and their parents realize that language processing is only one of many talents that they have and that they are not "stupid," they simply process language differently than their peers.

Recommendations for parents

The identification of a child with dyslexia is a difficult time for parents and teachers. We suggest that teachers can help parents learn more about their child's difficulty in the following ways:

• Teachers can share information about the student's specific areas of weakness and strength and help parents realize the underlying causes of their child's difficulty.

This conversation can also include information about how to help their child use areas of strength to support areas of weakness.

• It is critical to help parents get clear about what dyslexia is and is not.

Sharing the common misconceptions and the correct information found in Table 1 with parents may help clear up any confusion that may exist.

• Early intervention with intense, explicit instruction is critical for helping students avoid the lifelong consequences of poor reading.

Engaging parents early in the process of identifying what programs and services are best for their child will ensure greater levels of success and cooperation between home and school.

• There are many organizations devoted to supporting individuals with RD and their families.

Accessing the knowledge, support, and advocacy of these organizations is critical for many families. A list of several large organizations to share with parents can be found in Table 3.

• Finally, teachers can often best help families by simply listening to the parents and their concerns for their children.

Understanding a disability label and what that means for the future of their child is a very emotional process for parents and many times teachers can help by providing a sympathetic ear as well as information.

TABLE 3: Informational resources about dyslexia for parents and teachers

The Council for Exceptional Children, Division for Learning Disabilities

1110 North Glebe Rd., Suite 300, Arlington, VA 22201-5704, USA Phone: 1-888-CEC-SPED URL: www.teachingld.org(http://www.teachingld.org/)

The Division for Learning Disabilities (DLD) is a division of the Council for Exceptional Children (CEC), an international professional organization dedicated to improving educational outcomes for individuals with exceptionalities and students with disabilities. DLD works on behalf of students with learning disabilities and the professionals who serve them.

The International Dyslexia Association

Chester Building, Suite 382, 8600 LaSalle Road, Baltimore, MD 21286-2044, USA Phone: 1-410-296-0232 URL: <u>www.interdys.org(http://www.interdys.org/)</u> The International Dyslexia Association (IDA) is a scientific and educational organization dedicated to the study and treatment of dyslexia. IDA focuses its resources in four major areas: information and referral services, research, advocacy, and direct services to professionals in the field of learning disabilities.

Learning Disabilities Association of America

4156 Library Road, Pittsburgh, PA 15234-1349, USA Phone: 1-412-341-1515 URL: www.ldaamerica.org(http://www.ldaamerica.org/)

The Learning Disabilities Association of America (LDA) is an organization founded by parents of children with learning disabilities. The LDA works to provide education,

encourage research into learning disabilities, create a climate of public awareness, and provide advocacy information and training.

LD OnLine

WETA Public Television, 2775 Quincy Street, Arlington, VA 22206, USA URL: www.ldonline.org(http://www.ldonline.org/)

LD OnLine is an educational service of public television station WETA in association with the Coordinated Campaign for Learning Disabilities. It features thousands of articles on learning and reading disabilities, monthly columns by experts, a free question-and-answer service, and a directory of professionals and services.

National Center for Learning Disabilities

381 Park Avenue S., Suite 1401, New York, NY 10016, USA Phone: 1-888-575-7373 URL: www.ncld.org(http://www.ncld.org/)

The National Center for Learning Disabilities (NCLD) is an organization devoted to working with individuals with LD, their families, educators, and researchers. NCLD provides essential information, promotes research and programs to foster effective learning, and advocates for policies to protect and strengthen educational rights and opportunities.

Imaging research has demonstrated that the brains of people with dyslexia show different, less efficient, patterns of processing (including under and over activation) during tasks involving sounds in speech and letter sounds in words. Understanding this has the potential to increase the confidence teachers feel when designing and carrying out instruction for their students with dyslexia.

References

References

Adams, M.J. (1990). Beginning to read: Thinking and learning about print. Cambridge, MA: MIT Press.

American Optometric Association. (2004). The use of tinted lenses and colored overlays for the treatment of dyslexia and other related reading and learning disorders. St. Louis, MO: Author. Retrieved on June 12, 2005, from www.aoa.org/documents/TintedLenses.pdf (http://www.aoa.org/documents/TintedLenses.pdf (http://www.aoa.org/documents/TintedLenses.pdf

Aylward, E.H., Richards, T.L., Berninger, V.W., Nagy, W.E., Field, K.M., Grimme, A.C., et al. (2003). Instructional treatment associated with changes in brain activation in children with dyslexia. Neurology, 61, 212-219.

Blachman, B.A., Schatschneider, C., Fletcher, J.M., Francis, D.J., Clonan, S.M., Shaywitz, et al. (2004). Effects of intensive reading remediation for second and third graders and a 1-year follow-up. Journal of Educational Psychology, 96, 444-461.

Booth, J.R., & Burman, D.D. (2001). Development and disorders of neurocognitive systems for oral language and reading. Learning Disability Quarterly, 24, 205-215.

Catts, H.W., & Kamhi, A.G. (2005). Language and reading disabilities (2nd ed.). Boston: Pearson.

Deutsch, G.K., Dougherty, R.F., Bammer, R., Siok, W.T., Gabrieli, J.D., & Wandell, B. (2005). Children's reading performance is correlated with white matter structure measured by diffusion tensor imaging. Cortex, 41, 354-363.

Francis, D.J., Shaywitz, S.E., Stuebing, K.K., Shaywitz, B.A., & Fletcher, J.M. (1996). Developmental lag versus deficit models of reading disability: A longitudinal, individual growth curves analysis. Journal of Educational Psychology, 88, 3-17.

Heim, S., & Keil, A. (2004). Large-scale neural correlates of developmental dyslexia. European Child & Adolescent Psychiatry, 13, 125-140.

Iovino, I., Fletcher, J.M., Breitmeyer, B.G., & Foorman, B.R. (1998). Colored overlays for visual perceptual deficits in children with reading disability and attention deficit/hyperactivity disorder: Are they differentially effective? Journal of Clinical & Experimental Neuropsychology, 20, 791-806.

Joseph, J., Noble, K., & Eden, G. (2001). The neurobiological basis of reading. Journal of Learning Disabilities, 34, 566-579.

Lyon, G.R., Shaywitz, S.E., & Shaywitz, B.A. (2003). Defining dyslexia, comorbidity, teachers' knowledge of language and reading. Annals of Dyslexia, 53, 1-14.

Morris, R.D., Stuebing, K.K., Fletcher, J.M., Shaywitz, S.E., Shankweiler, D.P., Katz, L., et al. (1998). Subtypes of reading disability: Variability around a phonological core. Journal of Educational Psychology, 90, 347-373.

National Institute of Child Health and Human Development. (2000). Report of the National Reading Panel. Teaching children to read: An evidence-based assessment of the scientific research literature on reading and its implications for reading instruction (NIH Publication No. 00- 4769). Washington, DC: U.S. Government Printing Office.

Papanicolaou, A.C., Pugh, K.R., Simos, P.G., & Mencl, W.E. (2004) Functional brain imaging: An introduction to concepts and applications. In P. McCardle & V. Chhabra (Eds.), The voice of evidence in reading research. Baltimore: Paul H. Brooks.

Rayner, K., Foorman, B.R., Perfetti, C.A., Pesetsky, D., & Seidenberg, M.S. (2001). How psychological science in-forms the teaching of reading. Psychological Science in the Public Interest, 2(2), 31-74.

Richards, T.L. (2001). Functional magnetic resonance imaging and spectroscopic imaging of the brain: Application of the fMRI and fMRS to reading disabilities and education. Learning Disability Quarterly, 24, 189-203.

Shaywitz, B.A., Shaywitz, S.E., Pugh, K.R., Mencl, W.E., Fulbright, R.K., Skudlarksi, P., et al. (2002). Disruption of posterior brain systems for reading in children with developmental dyslexia. Biological Psychiatry, 52, 101-110.

Shaywitz, S.E. (1996). Dyslexia. Scientific American, 275(5), 98-104.

Shaywitz, S.E., Fletcher, J.M., Holahan, J.M., Shneider, A.E., Marchione, K.E., Stuebing, K.K., et al. (1999). Persistence of dyslexia: The Connecticut Longitudinal Study at adolescence. Pediatrics, 104, 1351-1359.

Shaywitz, B.A., Shaywitz, S.E., Blachman, B.A., Pugh, K.R., Fulbright, R.K., Skudlarski, P., et al. (2004). Development of left occipitotemporal systems for skilled reading in children after a phonologically-based intervention. Biological Psychiatry, 55, 926-933.

Shaywitz, S.E., Shaywitz, B.A., Fletcher, J.M., & Escobar, M.D. (1990). Prevalence of reading disability in boys and girls: Results of the Connecticut Longitudinal Study. Journal of the American Medical Association, 264, 998-1002.

Shaywitz, S.E., Shaywitz, B.A., Fulbright, R.K., Skudlarski, P., Mencl, W.E., Constable, R.T., et al. (2003). Neural systems for compensation and persistence: Young adult outcome of childhood reading disability. Biological Psychiatry, 54, 25-33.

Shaywitz, S.E., Shaywitz, B.A., Pugh, K.R., Fulbright, R.K., Constable, R.T., Mencl, W.E., et al. (1998). Functional disruption in the organization of the brain for reading in dyslexia. Proceedings of the National Academy of Sciences, 95, 2636-2641.

Snow, C.E., Burns, M.S., & Griffin, P. (Eds.). (1998). Preventing reading difficulties in young children. Washington, DC: National Academy Press.

Torgesen, J.K. (2000). Individual differences in response to early interventions in reading: The lingering problem of treatment resisters. Learning Disabilities Research & Practice, 15, 55-64.

Torgesen, J.K. (2002). The prevention of reading difficulties. Journal of School Psychology, 40, 7-26.

Torgesen, J.K., Rashotte, C.A., & Alexander, A. (2001). Principles of fluency instruction in reading: Relationships with established empirical outcomes. In M. Wolf (Ed.), Dyslexia, fluency, and the brain. Timonium, MD: York.

Wagner, R.K., & Torgesen, J.K. (1987). The nature of phonological processing and its causal role in the acquisition of reading skills. Psychological Bulletin, 101, 192-212.

Ziegler, J.C., & Goswami, U. (2005). Reading acquisition, developmental dyslexia, and skilled reading across languages: A psycholinguistic grain size theory. Psychological Bulletin, 131, 3-29.

Endnotes

Endnotes

Click the "Endnotes" link above to hide these endnotes.

Note: The authors thank the many teachers whose valuable comments on previous versions of this manuscript have greatly improved its quality. In particular, we appreciate the helpful comments of Sondra Stauffer, Jason Maas, Jenny Levy, Jennifer Beach, and Carol Connor and students in the Language and Literacy Assessment course at Florida State University.

Hudson teaches at the University of Washington (Box 353600, Seattle, WA 98195, USA). E-mail **rhudson@u.washington.edu**. High teaches in the Taylor County School District, Perry, Florida. Al Otaiba teaches at the Florida Center for Reading Research and Florida State University in Tallahassee.

Hudson, R.F., High, L. Al Otaiba, S. Dyslexia and the brain: What does current research tell us? The Reading Teacher, 60(6), 506-515.

Reprints

For any reprint requests, please contact the author or publisher listed. Tags: <u>Brain and Learning</u> | <u>Basics</u> | <u>Dyslexia</u> | <u>Learning</u> <u>Disabilities</u> | <u>Parent Tips</u>

Add comment

Back to Schedule of Meetings

Shelton New Parent Support Program

Nov 03, 2015 10:01 AM EST

Dyslexia: Could An Early Intervention Narrow The Achievement Gap?

Dyslexia is a learning disorder characterized by difficulties reading from problems identifying both speech sounds and learning how to properly relate to letters and words. Though there is no cure for the problem, detecting the problem as early as first grade can narrow or even close the achievement gap with typical readers.

A new study by researchers at the University of California, Davis, and Yale University indicates that it's important to address the learning disability as soon as possible--not waiting until a child is in third grade or later to undertake efforts that would further help out.

Researchers focused on a longitudinal study of reading from first grade to 12th grade and beyond. The findings revealed that dyslexic readers showed lower reading scores when compared to early first graders. Furthermore, their trajectories over time never converged with those of typical readers, the study authors said.

"If the persistent achievement gap between dyslexic and typical readers is to be narrowed, or even closed, reading interventions must be implemented early, when children are still developing the basic foundation for reading acquisition," said Emilio Ferrer, a UC Davis psychology professor, in a news release.

The findings reveal that such differences are not so much a function of increasing disparities over time, but more so reflect marked differences already present in first grade between typical and dyslexic readers.

Implementing effective reading programs early during kindergarten or even preschool can offer the potential to close this achievement gap, researchers say.

 \star The study is published in The Journal of Pediatrics.

For more great science stories and general news, please visit our sister site, Headlines and Global News (HNGN).

Dyslexia

A new model of this reading disorder emphasizes defects in the language-processing rather than the visual system. It explains why some very smart people have trouble learning to read

by Sally E. Shaywitz


ne hundred years ago, in November 1896, a doctor in Sussex, England, published the first description of the learning disorder that would come to be known as developmental dyslexia. "Percy F.,... aged 14,... has always been a bright and intelligent boy," wrote W. Pringle Morgan in the *British Medical Journal*, "quick at games, and in no way inferior to others of his age. His great difficulty has been—and is now—his inability to learn to read."


In that brief introduction, Morgan captured the paradox that has intrigued and frustrated scientists for a century since: the profound and persistent difficulties some very bright people face in learning to read. In 1996 as in 1896, reading ability is taken as a proxy for intelligence; most people assume that if someone is smart, motivated and schooled, he or she will learn to read. But the experience of millions of dyslexics like Percy F. has shown that assumption to be false. In dyslexia, the seemingly invariant relation between intelligence and reading ability breaks down.

Early explanations of dyslexia, put forth in the 1920s, held that defects in the visual system were to blame for the reversals of letters and words thought to typify dyslexic reading. Eye training was often prescribed to overcome these alleged visual defects. Subsequent research has shown, however, that children with dyslexia are not unusually prone to reversing letters or words and that the cognitive deficit responsible for the disorder is related to the language system. In particular, dyslexia reflects a deficiency in the processing of the distinctive linguistic units, called phonemes, that make up all spoken and written words. Current linguistic models of reading and dyslexia now provide an explanation of why some very intelligent people have trouble learning to read and performing other language-related tasks.

In the course of our work, my colleagues and I at the Yale Center for the Study of Learning and Attention have evaluated hundreds of children and scores of men and women for reading disabilities. Many are students and faculty at our university's undergraduate, graduate and professional schools. One of these, a medical student named Gregory, came to see us after undergoing a series of problems in his first-year courses. He was quite discouraged.

Although he had been diagnosed as dyslexic in grade school, Gregory had also been placed in a program for gifted students. His native intelligence, together with extensive support and tutoring, had allowed him to graduate from high school with honors and gain admission to an Ivy League college. In college,





98 SCIENTIFIC AMERICAN November 1996 Copyright 1996 Scientific American, Inc.

Dyslexia

The Paradox of Dyslexia

Gregory had worked extremely hard and eventually received offers from several top medical schools. Now, however, he was beginning to doubt his own competence. He had no trouble comprehending the intricate relations among physiological systems or the complex mechanisms of disease; indeed, he excelled in those areas requiring reasoning skills. More problematic for him was the simple act of pronouncing long words or novel terms (such as labels used in anatomic descriptions); perhaps his least well-developed skill was rote memorization.

Both Gregory and his professors were perplexed by the inconsistencies in his performance. How could someone who understood difficult concepts so well have trouble with the smaller and simpler details? Could Gregory's dyslexia he was still a slow reader—account for his inability to name body parts and tissue types in the face of his excellent reasoning skills?

It could, I explained. Gregory's history fit the clinical picture of dyslexia as it has been traditionally defined: an unexpected difficulty learning to read despite intelligence, motivation and education. Furthermore, I was able to reassure Gregory that scientists now understand the basic nature of dyslexia.

Over the past two decades, a coherent model of dyslexia has emerged that is based on phonological processing. The phonological model is consistent both with the clinical symptoms of dyslexia and with what neuroscientists know about brain organization and function. Investigators from many laboratories, including my colleagues and I at the Yale Center, have had the opportunity to test and refine this model through 10 years of cognitive and, more recently, neurobiological studies.

The Phonological Model

o understand how the phonological I model works, one has first to consider the way in which language is processed in the brain. Researchers conceptualize the language system as a hierarchical series of modules or components, each devoted to a particular aspect of language. At the upper levels of the hierarchy are components involved with semantics (vocabulary or word meaning), syntax (grammatical structure) and discourse (connected sentences). At the lowest level of the hierarchy is the phonological module, which is dedicated to processing the distinctive sound elements that constitute language.

The phoneme, defined as the smallest meaningful segment of language, is the fundamental element of the linguistic system. Different combinations of just 44 phonemes produce every word in the English language. The word "cat," for example, consists of three phonemes: "kuh," "aah," and "tuh." (Linguists indicate these sounds as lkl, læl and ltl.) Before words can be identified, understood, stored in memory or retrieved from it, they must first be broken down, or parsed, into their phonetic units by the phonological module of the brain.

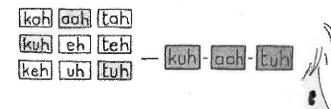
In spoken language, this process occurs automatically, at a preconscious level. As Noam Chomsky and, more recently, Steven Pinker of the Massachusetts Institute of Technology have convincingly argued, language is instinctive—all that is necessary is for humans to be exposed to it. A genetically determined phonological module automatically assembles the phonemes into words for the speaker and parses the spoken word back into its underlying phonological components for the listener.

In producing a word, the human speech apparatus—the larynx, palate, tongue and lips—automatically compresses and merges the phonemes. As a result, information from several phonemes is folded into a single unit of sound. Because there is no overt clue to the underlying segmental nature of speech, spoken language appears to be seamless. Hence, an oscilloscope would register the word "cat" as a single burst of sound; only the human language system is capable of distinguishing the three phonemes embedded in the word.

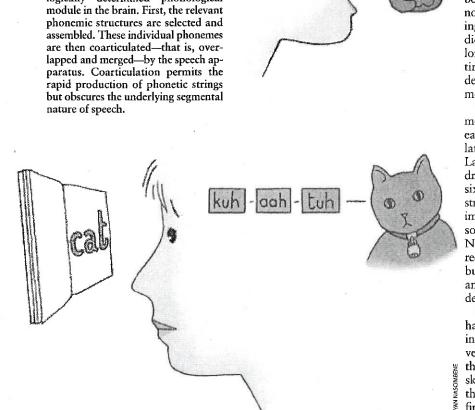
Reading reflects spoken language, as my colleague Alvin M. Liberman of Haskins Laboratories in New Haven, Conn., points out, but it is a much harder skill to master. Why? Although both speaking and reading rely on phonological processing, there is a significant difference: speaking is natural, and reading is not. Reading is an invention and must be learned at a conscious level. The task of the reader is to transform the visual

Amy don'f you know what a VOLCANO is ? Oh, a VOLCANO, it's a big mountain with a hole on top with a hole on top that fire and smoke comes out of and lots of hot lava tornado! that flows over everything and...

Dyslexia



SPEAKING is carried out at an automatic and unconscious level by a biologically determined phonological are then coarticulated-that is, overparatus. Coarticulation permits the



READING is not automatic but must be learned. The reader must develop a conscious awareness that the letters on the page represent the sounds of the spoken word. To read the word "cat," the reader must parse, or segment, the word into its underlying phonological elements. Once the word is in its phonological form, it can be identified and understood. In dyslexia, an inefficient phonological module produces representations that are less clear and hence more difficult to bring to awareness.

percepts of alphabetic script into linguistic ones-that is, to recode graphemes (letters) into their corresponding phonemes. To accomplish this, the beginning reader must first come to a conscious awareness of the internal phonological structure of spoken words. Then he or she must realize that the orthography-the sequence of letters on the page-represents this phonology. That is precisely what happens when a child learns to read.

In contrast, when a child is dyslexic, a deficit within the language system at the level of the phonological module impairs his or her ability to segment the written word into its underlying phonological components. This explanation of dyslexia is referred to as the phonological model, or sometimes as

the phonological deficit hypothesis.

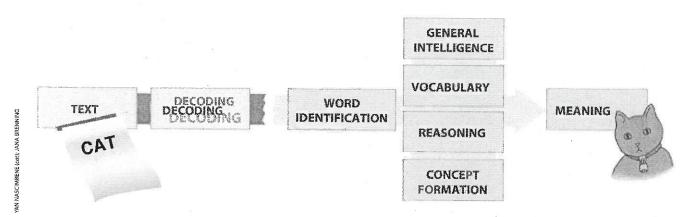
According to this hypothesis, a circumscribed deficit in phonological processing impairs decoding, preventing word identification. This basic deficit in what is essentially a lower-order linguistic function blocks access to higherorder linguistic processes and to gaining meaning from text. Thus, although the language processes involved in comprehension and meaning are intact, they cannot be called into play, because they can be accessed only after a word has been identified. The impact of the phonological deficit is most obvious in reading, but it can also affect speech in predictable ways. Gregory's dilemma with long or novel words, for example, is entirely consistent with the body of evidence that supports a phonological model of dyslexia.

That evidence began accumulating more than two decades ago. One of the earliest experiments, carried out by the late Isabelle Y. Liberman of Haskins Laboratories, showed that young children become aware between four and six years of age of the phonological structure of spoken words. In the experiment, children were asked how many sounds they heard in a series of words. None of the four-year-olds could correctly identify the number of phonemes, but 17 percent of the five-year-olds did, and by age six, 70 percent of the children demonstrated phonological awareness.

By age six, most children have also had at least one full year of schooling, including instruction in reading. The development of phonological awareness, then, parallels the acquisition of reading skills. This correspondence suggested that the two processes are related. These findings also converge with data from the Connecticut Longitudinal Study, a project my colleagues and I began in 1983 with 445 randomly selected kindergartners; the study continues in 1996 when these children are age 19 and out of high school. Testing the youngsters yearly, we found that dyslexia affects a full 20 percent of schoolchildren-a figure that agrees roughly with the proportion of Liberman's six-year-olds who could not identify the phonological structure of words. These data further support a connection between phonological awareness and reading.

During the 1980s, researchers began to address that connection explicitly. The groundbreaking work of Lynette Bradley and Peter E. Bryant of the University of Oxford indicated that a pre-

100 SCIENTIFIC AMERICAN November 1996 Copyright 1996 Scientific American, Inc.



IN READING, the word (here, "cat") is first decoded into its phonological form ("kuh, aah, tuh") and identified. Once it is identified, higher-level cognitive functions such as intelligence and vocabulary are applied to understand the word's meaning ("small furry mammal that purrs"). In people who have dyslexia, a phonological deficit impairs decoding, thus preventing the reader from using his or her intelligence and vocabulary to get to the word's meaning.

schooler's phonological aptitude predicts future skill at reading. Bradley and Bryant also found that training in phonological awareness significantly improves a child's ability to read. In these studies, one group of children received training in phonological processing, while another received language training that did not emphasize the sound structure of words. For example, the first group might work on categorizing words by their sound, and the second group would focus on categorizing words according to their meaning. These studies, together with more recent work by Benita A. Blachman of Syracuse University, Joseph E. Torgesen of Florida State University and Barbara Foorman of the University of Houston, clearly demonstrate that phonological training in particular-rather than general language instruction-is responsible for the improvements in reading.

Such findings set the stage for our own study, in the early 1990s, of the cognitive skills of dyslexic and nondyslexic children. Along with Jack M. Fletcher of the University of Texas–Houston and Donald P. Shankweiler and Leon-

NEURAL ARCHITECTURE for reading has been suggested by functional magnetic resonance imaging. Letter identification activates the extrastriate cortex in the occipital lobe; phonological processing activates the inferior frontal gyrus (Broca's area); and accessing meaning activates primarily the superior temporal gyrus and parts of the middle temporal and supramarginal gyri.

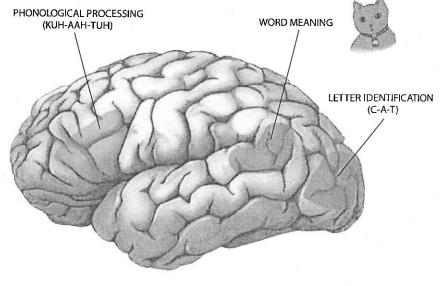
Dyslexia

ard Katz of Haskins Laboratories, I examined 378 children from seven to nine years old on a battery of tests that assessed both linguistic and nonlinguistic abilities. Our results as well as those of Keith E. Stanovich and Linda S. Siegel of the Ontario Institute for Studies in Education made it clear that phonological deficits are the most significant and consistent cognitive marker of dyslexic children.

One test in particular seemed quite sensitive to dyslexia: the Auditory Analysis Test, which asks a child to segment words into their underlying phonological units and then to delete specific phonemes from the words. For example, the child must say the word "block" without the "buh" sound or say the word "sour" without the "s" sound. This measure was most related to a child's ability to decode single words in standardized tests and was independent of his or her intelligence, vocabulary and reasoning skills. When we gave this and other tests of phonemic awareness to a group of 15-year-olds in our Connecticut Longitudinal Study, the results were the same: even in high school students, phonological awareness was the best predictor of reading ability.

If dyslexia is the result of an insufficiently developed phonological specialization, other consequences of impaired phonological functioning should also be apparent—and they are. Ten years ago the work of Robert B. Katz of Haskins Laboratories documented the problems

ran NASCIMBENE (car); CAROL DONNER (brain); from Brain, Mind and Behavior, by F. E. Bloom and A. Lazarson, W. H. Freeman, 1986



Copyright 1996 Scientific American, Inc.

poor readers have in naming objects shown in pictures. Katz showed that when dyslexics misname objects, the incorrect responses tend to share phonological characteristics with the correct response. Furthermore, the misnaming is not the result of a lack of knowledge. For example, a girl shown a picture of a volcano calls it a tornado. When given the opportunity to elaborate, she demonstrates that she knows what the pictured object is-she can describe the attributes and activities of a volcano in great detail and point to other pictures related to volcanoes. She simply cannot summon the word "volcano."

This finding converges with other ev-

idence in suggesting that whereas the phonological component of the language system is impaired in dyslexia, the higher-level components remain intact. Linguistic processes involved in word meaning, grammar and discourse-what, collectively, underlies comprehension-seem to be fully operational, but their activity is blocked by the deficit in the lowerorder function of phonological processing. In one of our studies, Jennifer, a very bright young woman with a reading disability, told us all about the word "apocalypse." She knew its meaning, its connotations and its correct usage; she could not, however, recognize the word on a printed page. Because she could not decode and identify the written word, she could not access her fund of knowledge about its meaning when she came across it in reading.

Of course, many dyslexics, like Gregory, do learn to read and even to excel in academics despite their disability. These so-called compensated dyslexics perform as well as nondyslexics on tests of word accuracy—they have learned how to decode or identify words, thereby gaining entry to the higher levels of the language system. But they do so at a cost. Timed tests reveal that decoding remains very laborious for compensated dyslexics; they are neither automatic nor fluent in their ability to identify

Playing Past Learning Disabilities

Dyslexia is the most common of the learning disorders, conditions that interfere with a normally intelligent child's ability to acquire speech, reading or other cognitive skills. Children with learning disabilities have become the basis of a thriving industry since 1968, when federal education officials first earmarked funds to help them. The number of children identified as having learning disabilities soared from 780,000 in 1976 to 2.3 million in 1993. An estimated \$15 billion is spent annually on the diagnosis, treatment and study of such disorders.

The definitions and diagnostic criteria for learning disorders are of-

ten subjective or ambiguous; their causes are typically obscure or controversial. For example, psychologist Gerald Coles of the University of Rochester challenges the claim that 20 percent of children are dyslexic, and not all researchers and educators accept a phonological (or even biological) explanation for dyslexia. Treatment is another area that has been fraught with controversy and, often, disappointment. Over the years, educators and parents have subscribed to many techniques that promised to help children overcome their learning disabilities, despite the absence of independent research to back up those claims. Nevertheless, ongoing research holds out prospects for some real progress.

VINA BERMAN Sipa

there is nonetheless broad overlap between the two groups. Studies have suggested that as many as 8 percent of all children may be language-impaired; of this group, more than 85 percent also exhibit dyslexia.

Tallal, who began studying language impairment in the late 1970s, has long suspected that this problem stems from an inability to process auditory information rapidly enough. Whereas most children can process phonemes lasting less than 40 milliseconds, the language-impaired may require as much as 500 milliseconds. To them, the word "bat" may be indistinguishable from "pat." This hypothesis,

Tallal says, is "compatible" with

the phonological-deficit model

of dyslexia but places more em-

phasis on the role of timing in

Language impairment, Tallal

believes, usually stems from an

organic deficit rather than from

environmental factors. Magnetic

resonance scans and other im-

aging studies, she states, have

turned up distinct neural differ-

ences between people with nor-

mal language skills and the lan-

guage-impaired. "But just be-

cause something is biologically

based doesn't mean it's irreme-

Two years ago she teamed up

with Merzenich and several oth-

er scientists to develop a com-

diable," Tallal adds.

neural processing.



FIVE-YEAR-OLD KEILLAN LECKY interacts with a languagelearning program at Rutgers University in Newark, N.J.

One of the most lauded treatments for learning disabilities to emerge in recent years has been developed by a group led by Paula Tallal, co-director of the Center for Molecular and Behavioral Neuroscience at Rutgers University in Newark, N.J., and Michael M. Merzenich of the Keck Center for Integrative Neuroscience at the University of California at San Francisco. Their research has not focused on dyslexics per se but on "language-impaired" children who have difficulty understanding speech. Not all language-impaired children are dyslexic, Tallal notes, and not all dyslexics are language-impaired, but puter-based therapy---an animated video game, essentially--for training language-impaired children. The core of the therapy is a speech-processing program that enables the researchers to alter the amplitude and duration of recorded sounds.

In one of the programs, which has a circus motif, a clown utters two closely related phonemes, such as "pa" and "da," that have been "stretched out" to a length that the children can easily comprehend. When the children correctly distinguish between the sounds, the clown congratulates them; progress is also represented by a bear moving along a tightrope.

102 SCIENTIFIC AMERICAN November 1996 Copyright 1996 Scientific American, Inc.

words. Many dyslexics have told us how tiring reading is for them, reflecting the enormous resources and energy they must expend on the task. In fact, extreme slowness in making phonologically based decisions is typical of the group of compensated dyslexics we have assembled as part of a new approach to understanding dyslexia: our neuroimaging program.

The Neurobiology of Reading

T he phonological model incorporates a modular scheme of cognitive processing in which each of the component processes used in word identification is

Once the children have mastered phonemes of a given duration—say, 400 milliseconds they can move on to more rapid, realistic phonemes. The youngsters also listen to stretched recordings of whole words, sentences and stories, such as *The Cat in the Hat*. Tallal and Merzenich reported in *Science* this past January that 11 children trained with these methods had acquired two years' worth of language skills in only one month. A control group given identical therapy, but without the stretched speech, progressed only one quarter as much.

This year Tallal, Merzenich and two colleagues founded a company called Scientific Learning Principles, based in San Francisco, to develop and market an interactive CD-ROM containing their learning program. They plan to test prototypes in 25 or more special education schools and clinics in the U.S. and Canada over the next year. As many as 500 children are expected to participate.

The studies will include not only languageimpaired children but also those diagnosed with dyslexia, attention-deficit disorder and other common learning disabilities. "We want to determine the generalizability of this technique," Tałlal notes. If all goes well, she says, the CD-ROMs will be made available to certified learning centers beginning next year.

Since the media first reported on this research a year ago, Tallal and her colleagues have been inundated with queries from the press and parents. In part to satisfy these demands, they have created a World Wide Web site (http://www.scilearn.com).

Tallal emphasizes that the questions raised by Coles and other skeptics about the causes and frequency of learning disabilities are important. She nonetheless thinks "it is a mistake to focus on all these differences in definition." Real progress, she says, will come about only through empirical research.

—John Horgan, staff writer

carried out by a specific network of brain cells. Until recently, however, researchers have had no firm indication of how that scheme maps onto the actual functional organization of the human brain. Unlike many other functions, reading cannot be studied in animals; indeed, for many years the cerebral localization of all higher cognitive processes could be inferred only from the effects of brain injuries on the people who survived them. Such an approach offered little to illuminate the phenomena my colleagues and I were interested in. What we needed was a way to identify the regions of the brain that are engaged when healthy subjects are reading or trying to read.

Our group became quite excited, then, with the advent in the late 1980s of functional magnetic resonance imaging (fMRI). Using the same scanning machine that has revolutionized clinical imaging, fMRI can measure changes in the metabolic activity of the brain while an individual performs a cognitive task. Hence, it is ideally suited to mapping the brain's response to stimuli such as reading. Because it is noninvasive and uses no radioisotopes, fMRI is also excellent for work involving children.

Since 1994, I have worked with several Yale colleagues to use fMRI in studying the neurobiology of reading. Bennett A. Shaywitz, Kenneth R. Pugh, R. Todd Constable, Robert K. Fulbright, John C. Gore and I have used the technique with more than 200 dyslexic and nondyslexic children and adults. As a result of this program, we can now suggest a tentative neural architecture for reading a printed word. In particular, the identification of letters activates sites in the extrastriate cortex within the occipital lobe; phonological processing takes place within the inferior frontal gyrus; and access to meaning calls on areas within the middle and superior temporal gyri of the brain.

Our investigation has already revealed a surprising difference between men and women in the locus of phonological representation for reading. It turns out that in men phonological processing engages the left inferior frontal gyrus, whereas in women it activates not only the left but the right inferior frontal gyrus as well. These differences in lateralization had been suggested by behavioral studies, but they had never before been demonstrated unequivocally. Indeed, our findings constitute the first concrete proof of gender differences in

The Myths of Dyslexia

Mirror writing is a symptom of dyslexia. In fact, backwards writing and reversals of letters and words are common in the early stages of writing development among dyslexic and nondyslexic children alike. Dyslexic children have problems in naming letters but not in copying letters.

Eye training is a treatment for dyslexia. More than two decades of research have shown that dyslexia reflects a linguistic deficit. There is no evidence that eye training alleviates the disorder.

More boys than girls are dyslexic.

Boys' reading disabilities are indeed identified more often than girls', but studies indicate that such identification is biased. The actual prevalence of the disorder is nearly identical in the two sexes.

Dyslexia can be outgrown.

Yearly monitoring of phonological skills from first through 12th grade shows that the disability persists into adulthood. Even, though many dyslexics learn to read accurately, they continue to read slowly and not automatically.

Smart people cannot be dyslexic.

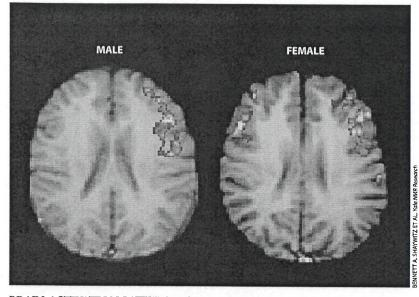
Intelligence is in no way related to phonological processing, as scores of brilliant and accomplished dyslexics among them William Butler Yeats, Albert Einstein, George Patton, John Irving, Charles Schwab and Nicholas Negroponte—attest.

brain organization for any cognitive function. The fact that women's brains tend to have bilateral representation for phonological processing explains several formerly puzzling observations: why, for example, after a stroke involving the left side of the brain, women are less likely than men to have significant decrements in their language skills, and why women tend more often than men to compensate for dyslexia.

As investigators who have spent our entire professional lives trying to understand dyslexia, we find the identification of brain sites dedicated to phonological processing in reading very exciting—it means that we now have a possible neurobiological "signature" for read-

Copyright 1996 Scientific American, Inc.

SCIENTIFIC AMERICAN November 1996 103



BRAIN ACTIVATION PATTERNS during reading, as revealed in these functional magnetic resonance images, differ in men and women. During phonological processing, men show primarily unilateral activation, in the left inferior frontal gyrus. In women, phonological processing activates both the left and the right inferior frontal gyri.

ing. The isolation of such a signature brings with it the future promise of more precise diagnosis of dyslexia. It is possible, for example, that the neural signature for phonological processing may provide the most sensitive measure of the disorder. Furthermore, the discovery of a biological signature for reading offers an unprecedented opportunity to assess the effects of interventions on the neuroanatomic systems serving the reading process itself.

Putting It in Context

The phonological model crystallizes exactly what we mean by dyslexia: an encapsulated deficit often surrounded by significant strengths in reasoning, problem solving, concept formation, critical thinking and vocabulary. Indeed, compensated dyslexics such as Gregory may use the "big picture" of theories, models and ideas to help them remember specific details. It is true that when details are not unified by associated ideas or theoretical frameworkswhen, for example, Gregory must commit to memory long lists of unfamiliar names-dyslexics can be at a real disadvantage. Even if Gregory succeeds in memorizing such lists, he has trouble producing the names on demand, as he must when he is questioned on rounds by an attending physician. The phonological model predicts, and experimentation has shown, that rote memorization and rapid word retrieval are particularly difficult for dyslexics.

Even when the individual knows the

information, needing to retrieve it rapidly and present it orally often results in calling up a related phoneme or incorrectly ordering the retrieved phonemes. Under such circumstances, dyslexics will pepper their speech with many um's, ah's and other hesitations. On the other hand, when not pressured to provide instant responses, the dyslexic can deliver an excellent oral presentation. Similarly, in reading, whereas nonimpaired readers can decode words automatically, individuals such as Gregory frequently need to resort to the use of context to help them identify specific words. This strategy slows them further and is another reason that the provision of extra time is necessary if dyslexics are to show what they actually know. Multiple-choice examinations, too, by their lack of sufficient context, as well as by their wording and response format, excessively penalize dyslexics.

But our experience at the Yale Center suggests that many compensated dyslexics have a distinct advantage over nondyslexics in their ability to reason and conceptualize and that the phonological deficit masks what are often excellent comprehension skills. Many schools and universities now appreciate the circumscribed nature of dyslexia and offer to evaluate the achievement of their dyslexic students with essays and prepared oral presentations rather than tests of rote memorization or multiple choices. Just as researchers have begun to understand the neural substrate of dyslexia, educators are beginning to recognize the practical implications of the disorder. A century after W. Pringle Morgan first described dyslexia in Percy F., society may at last understand the paradox of the disorder. 23

The Author

SALLY E. SHAYWITZ is, along with Bennett A. Shaywitz, co-director of the Yale Center for the Study of Learning and Attention and professor of pediatrics at the Yale University School of Medicine. She received her M.D. from the Albert Einstein College of Medicine in Bronx, N.Y., and has spent her entire professional career at Yale, where, since 1983, she has directed the Connecticut Longitudinal Study. Currently she is using functional magnetic resonance imaging to study the neurobiology of dyslexia in children and young adults. A pediatrician and neuroscientist, she received the impetus to study dyslexia from the many very bright dyslexics she came to know as patients, students and, often, colleagues. She acknowledges the helpful comments of the Shaywitz tribe-Adam, Jon and David-in preparing this article.

Further Reading

THE ALPHABETIC PRINCIPLE AND LEARNING TO READ. Isabelle Y. Liberman, Donald P. Shankweiler and Alvin M. Liberman in *Phonology and Reading Disability*. Edited by D. P. Shankweiler and I. Y. Liberman. University of Michigan Press, 1989. LEARNING TO READ. Edited by Laurence Rieben and Charles A. Perfetti. Lawrence Erlbaum Associates, Hillsdale, N.J., 1991.

EVIDENCE THAT DYSLEXIA MAY REPRESENT THE LOWER TAIL OF A NORMAL DIS-TRIBUTION OF READING ABILITY. Sally E. Shaywitz, Michael D. Escobar, Bennett A. Shaywitz, Jack M. Fletcher and Robert Makuch in *New England Journal of Medicine*, Vol. 326, No. 3, pages 145–150; January 16, 1992.

SEX DIFFERENCES IN THE FUNCTIONAL ORGANIZATION OF THE BRAIN FOR LAN-GUAGE. Bennett A. Shaywitz, Sally E. Shaywitz, Kenneth R. Pugh, R. Todd Constable, Pawel Skudlarski, Robert K. Fulbright, Richard A. Bronen, Jack M. Fletcher, Donald P. Shankweiler, Leonard Katz and John C. Gore in *Nature*, Vol. 373, pages 607–609; February 16, 1995.

TOWARD A DEFINITION OF DYSLEXIA. G. Reid Lyon in Annals of Dyslexia, Vol. 45, pages 3-27; 1995.

104 SCIENTIFIC AMERICAN November 1996 Copyright 1996 Scientific American, Inc.

Back to Schedule of Meetings

Shelton New Parent Support Program

JUST THE FACTS... Information provided by The International DYSLE×IA Association[®]

Attention-Deficit/Hyperactivity Disorder (AD/HD) and Dyslexia

AD/HD and dyslexia are distinct conditions that frequently overlap, thereby causing some confusion about the nature of these two conditions. AD/HD is one of the most common developmental problems, affecting 3-5% of the school population. It is characterized by inattention, distractibility, hyperactivity and impulsivity. It is estimated that 30% of those with dyslexia have coexisting AD/HD. Coexisting means the two conditions, AD/HD and dyslexia, can occur together, but they do not cause each other. Dyslexia is a language-based learning disability characterized by difficulties with accurate and fluent word recognition, spelling, and reading decoding. People with dyslexia have problems discriminating sounds within a word or phonemes, a key factor in their reading and spelling difficulties. (See IDA fact sheets "Definition of Dyslexia" and "Dyslexia Basics.")

How are AD/HD and dyslexia diagnosed?

AD/HD and dyslexia are diagnosed differently. An evaluation for AD/HD is carried out by a physician or a psychologist. This evaluation should include the following:

- 1. complete medical and family history
- 2. physical examination
- 3. interviews with parents and child
- 4. behavior rating scales completed by parents and teachers
- 5. observation of the child
- psychological tests to measure intellectual potential, social and emotional adjustment, as well as to assess for the presence of learning disabilities, such as dyslexia.

Although AD/HD has been given numerous names since it was first identified in 1902, the Diagnostic and Statistical Manual, 4th Edition (DSM-IV) identified three primary subtypes. These subtypes are

- 1. *AD/HD predominantly inattentive type* is characterized by distractibility and difficulty sustaining mental effort and attention.
- 2. *AD/HD predominantly hyperactiveimpulsive type* is characterized by fidgeting with hands and feet, squirming in one's chair, acting as if driven by a motor, interrupting and intruding upon others.
- 3. *AD/HD combined type* meets both sets of inattention and hyperactive/impulsive criteria.

Dyslexia is diagnosed through a psychoeducational evaluation. (See IDA fact sheet: "Testing and Evaluation.")

Is AD/HD overdiagnosed?

The American Medical Association and the Centers for Disease Control and Prevention have concluded that AD/HD is not overdiagnosed; however, increased awareness has resulted in an increase in the number of individuals diagnosed with AD/HD. Girls and gifted children are actually underdiagnosed or may be diagnosed late. Girls often have AD/HD predominantly inattentive type where the essential feature is inattention. This subtype of AD/HD can easily be overlooked because the more obvious characteristics of hyperactivity and impulsivity are not present. Gifted children may be identified late because their strong intellectual abilities help them to compensate for these weaknesses in attention.

Can individuals inherit AD/HD and dyslexia?

Both AD/HD and dyslexia run in families. Genetics play a role in about half of the children diagnosed with AD/HD. For the other half, research has yet to identify a cause. Regarding dyslexia, about one third of the children born to a dyslexic parent will also likely be dyslexic.

Are there characteristics that individuals with AD/HD and dyslexia have in common?

Dyslexic children and children with AD/HD have some similar characteristics. Dyslexic children, like children with AD/HD, may have difficulty paying attention because reading is so demanding that it causes them to fatigue easily, limiting the ability to sustain concentration. People with dyslexia and those with AD/HD both have difficulty with reading. The dyslexic person's reading is typically dysfluent, with major problems with accuracy, misreading both large and small words. The person with AD/HD may also be a dysfluent reader, but his or her reading is not characterized by misreading words. The AD/HD reader may skip over punctuation, leave off endings, and lose his or her place. The dysfluency of both the ADHD person and the dyslexic reader may negatively impact comprehension. Both may avoid reading and derive little pleasure from it. Both the person with dyslexia and the person with AD/HD typically have trouble with writing. The typical dyslexic writer has significant problems with spelling, grammar, proofreading, and organization. The AD/HD writer often has difficulty with organization and proofreading. Both the dyslexic writer and the AD/HD writer may have handwriting difficulties.

Individuals with dyslexia and AD/HD may be underachieving in school even though they are often bright and motivated. The goal for them, as it is for all children, is to meet their potential. It is critical that children with these disorders be carefully evaluated because treatment for one disorder is different from the other. Inaccurate diagnosis can lead to inappropriate intervention and a delay in timely, effective intervention.

Have neurological studies shown functional and/or anatomical differences in the brains of people with AD/HD as compared to dyslexia?

The scientific community has been attempting to define the exact changes in the human brain that lead to AD/HD and dyslexia. There have been pathologic studies of a few brains from people with dyslexia after they died. While some changes in the brain have been found between the brains of people with dyslexia and people who do not have dyslexia, no consistent pattern has emerged that allows the exact "dyslexic center" to be determined. More promising techniques have been developed, which can be performed in living persons. These include imaging studies, as well as physiologic studies. Once again, interesting leads have been found, but none has given us a definitive answer regarding the underlying mechanisms of these disorders. It should also be mentioned that these tests are research tools. There are currently no biologic tests routinely available that allow an objective diagnosis of dvslexia or AD/HD.

What is the outlook for children with dyslexia and AD/HD?

If dyslexia and AD/HD are identified and treated early, children with these disorders are more likely to learn to overcome their difficulties while maintaining a positive self-image. Even though children with dyslexia do not outgrow their disability, they can learn to adapt and improve their weak skills. With proper remediation and needed accommodations, students with dyslexia can go on to be very successful students in colleges and universities, as well as in professional and adult life. After puberty, about 40–50% of children with AD/HD will improve

and develop enough coping skills so that their symptoms no longer have a negative impact on their quality of life; however, the other 50-60% will continue to exhibit symptoms of AD/HD through adolescence and adulthood that will negatively affect their lives. It is important to remember that many students with AD/HD with appropriate support and accommodations can be very successful with higher level academic work and in their professional lives. It is never too late to diagnose these disorders. It is not uncommon for a gifted person in college or graduate school to be diagnosed with dyslexia or AD/HD. Such individuals can learn to develop their personal strengths and become not only successful students, but happy and productive adults, as well.

References

- Dakin, K. E., & Erenberg, G. (2005). Questions about attention-deficit/hyperactivity disorder and dyslexia. Baltimore: The International Dyslexia Association.
- Tridas, E. Q. (2007). From ABC to ADHD: What parents should know about dyslexia and attention problems. Baltimore: The International Dyslexia Association.

The International Dyslexia Association (IDA) thanks Karen E. Dakin, M.Ed., and Gerald Erenberg, M.D., for their assistance in the preparation of this fact sheet.

"promoting literacy through research, education and advocacy" TM

The International Dyslexia Association · 40 York Road · Fourth Floor · Baltimore · MD · 21204 Tel: 410-296-0232 · Fax: 410-321-5069 · E-mail: info@interdys.org · Website: http://www.interdys.org

©Copyright 2008, The International Dyslexia Association (IDA). IDA encourages the reproduction and distribution of this fact sheet. If portions of the text are cited, appropriate reference must be made. Fact sheets may not be reprinted for the purpose of resale. Fact sheet revised May 2008.

1st published in The Horizon, article February 2004

By Joyce S. Pickering, Hum.D., Executive Director Emerita

Current Knowledge on ADHD

Research continues to increase our knowledge about Learning Differences. In <u>ADHD</u>, a Booklet for Parents by Larry B. Silver, M.D., he states, "Between 10 and 20 percent of all school-aged children have learning disabilities. Of those with LD, about 20 to 25 percent will also have ADHD. LD and ADHD are two separate problems; however, they occur together so frequently that it is useful to consider them related. In addition, most children and adolescents with LD and/or ADHD develop emotional social, and family difficulties. These are the result of frustrations and failures experienced with family and peers and at school."

Many questions come to the staff of Shelton about ADHD.

- Does it exist?
- What causes it? Is it genetic?
- What are the academic challenges?
- What are the co-existing conditions?
- What about medication?
- Do children "outgrow" ADHD?

Does ADHD really exist?

Yes, There are individuals who are unable to sustain attention, focus, and concentration. Without sustained attention, information given by a parent or teacher cannot be stored consistently in memory. This, of course, causes difficulty in making academic progress. Technically, the "prevalence estimates for ADHD vary widely. . . Nationwide estimates of prevalence suggest that between 3% and 9% of children are affected (e.g. American Psychiatric Association, 1987, 1994) The core clinical features of ADHD, many of which can be detected as early as 3 years of age (Campbell, et al., 1986; Palfrey et al., 1985) and persist through the school years, include developmentally inappropriate activity levels, low frustration tolerance, impulsivity, poor organization of behavior, distractibility, and an inability to sustain attention and concentration (Pelham, 1982). . . . Unfortunately, the core clinical symptoms of ADHD (inattention, impulsiveness, and hyperactivity) reflect impairment in precisely the domains of functioning that are central to mastery of the major developmental tasks of childhood." (Journal of American Academy of Child and Adolescent Psychiatry, 34.8, August 1995)

The <u>Developmental Statistical Manual</u> of the American Psychiatric Association indicates three types of ADHD:

- 1. ADHD Distractible Type
- 2. ADHD Hyperactive Type
- 3. Combined Type

The areas of academic difficulty most frequently seen in students with ADHD are math, comprehension and written expression. Social skills are frequently an area of weakness.

What causes it? Is it genetic?

ADHD can be hereditary or the result of insult or injury. In many families there is a history of a number of family members with ADHD through generations. According to Dr. Gerald J.

LaHoste and his colleagues at The University of California at Irvine, and the University of Toronto, "hyperactivity has long been known to run in families; but Dr. LaHoste's work is the first to purport to show why. His group focused on the dopamine D4 receptor, one of five types of dopamine receptors in the brain. . . Dopamine is a hormone used by brain cells to transmit messages among themselves . . . The researchers found that about half of the ADHD children had a D4 gene containing a unique segment that repeats itself seven times. This aberrant form of the gene was found in only 21 percent of children in the control group. . . The new findings shed light on the activity of Ritalin, which is known to stimulate dopamine release in the brain." (Gene linked to hyperactivity disorder in children, <u>The Dallas Morning News</u>, May 1, 1996)

What are the academic challenges?

Abstractions are the challenge for many with ADHD. Math and inferential comprehension require reasoning in the abstract. Many ADHD individuals, though intelligent, are very concrete and literal in their thinking. Abstraction in math can be made more understandable if manipulatives are consistently used. Reading comprehension requires literal comprehension (Who discovered America?) and inferential comprehension (As the result of the Industrial Revolution, how did life change in America?). Implied messages, innuendo, even sarcasm, require higher-level skills for abstraction. Many, but by no means all, individuals with ADHD have difficulty with abstractions.

What are co-existing conditions?

Individuals with ADHD may also have depression, anxiety, oppositional defiant disorder, obsessive-compulsive disorder. These disorders can occur alone or in any combination.

Depression or anxiety may be mistaken for ADHD. Bipolar Disorder is sometimes missed, and a diagnosis of ADHD is given.

The Excite.Health with WebMD describes conditions with similar symptoms of ADHD.

Oppositional Defiant Disorder

About half the children diagnosed with ADHD also have oppositional defiant disorder (ODD). The most common symptom for this disorder is the child's refusal to follow any or all instructions or directives. In addition to displaying inattentive and impulsive behavior, these children demonstrate aggression, have frequent temper tantrums, and display antisocial behavior. Up to 25% of children with ODD have phobias and other anxiety disorders, which should be treated separately.

Pervasive Developmental Disorder

Pervasive development disorder (PDD) is rare and usually marked by autistic-type behavior – hand-flapping, repetitive statements, slow social development, and speech and motor problems. If a child who has been diagnosed with ADHD does not respond to treatment, the parents might inquire about PDD, which often responds to antidepressants.

Primary Disorder of Vigilance

Primary disorder of vigilance is a term for a syndrome that includes poor attention and concentration as well as difficulties staying awake. People with vigilance disorder tend to fidget, yawn and stretch, and appear to be hyperactive in order to stay alert; they typically have kind and

affectionate temperaments. The condition is inherited and gets worse with age, but is treatable with stimulants.

Bipolar Disorder (Manic Depression)

A recent study found that as many as 25% of children diagnosed with attention deficit disorder may also have bipolar disorder, commonly called manic depression. Indications of this problem include episodes of depression and mania (with symptoms of irritability, rapid speech, and disconnected thoughts), sometimes occurring at the same time.

What about medication?

"There are billions of nerve cells in the brain; most inter-connect with the others. Electric impulses pass from nerve to nerve throughout the brain. The impulse goes from one nerve to another across microscopic space called a synapse. Chemical substances called neurotransmitters are present in the synapse. The medications used for psychiatric disorders alter the quantity of neurotransmitters in the synapses. This alters the electrical flow, which may then affect the way a person thinks, feels, and/or reacts. When psychoactive medication is given, it affects the neurotransmitters in all the brain's synapses. Some medications have partial selectivity for specific areas of the brain. For example, stimulants seem to have the greatest effect in the area of the brain controlling motor activity and attention span. However, stimulants will also affect the mood, appetite and sleep centers of the brain. Researchers are continually trying to develop drugs that are so specific they affect only the area of the brain that is malfunctioning." (Psychoactive medications used for children, Dan A. Myers, M.D, F.A.P.A, November 2003)

Is medication the only treatment?

"It's an important aspect of treatment. We find that most parents and children with ADHD (adults and their spouses as well) benefit for attention and behavior management counseling. There are also a number of important school (or on the job) interventions that help. New forms of treatment (like Biofeedback) are also proving to be helpful. Of course, any additional problems need to be addressed as well. However, in many cases, medication is needed." (All you ever wanted to know about Attention Deficits but didn't know whom to ask, Corman, Clifford L. M.D., et al., Universal Attention Disorders, Inc., 1997)

The American Academy of Pediatrics estimates that nearly 9% of school-age children are handicapped by ADD, which can be diagnosed to 95% confidence using the Conners scales. More than 200 controlled studies, involving more than 6,000 subjects, clearly indicate the safety and effectiveness of stimulants as a primary treatment modality for ADD. A vast clinical experience over more than 40 years supports this research. Stimulants do not "dope" kids, they enable certain young people to overcome serious handicaps and perform up to their potential both academically and sociality. The National Institute of Mental Health (NIMH) recently published its Multimodel Treatment Study of ADD, showing that stimulants alone are a better treatment for ADD than the best behavioral management programs that have yet been developed." (John M. Rathbun, M.D., Aboite Behavioral Health Services, Fort Wayne, Indiana, <u>The Wall Street</u> Journal, February 8, 2001)

Do children "outgrow" ADHD?

"Most do not. Clinicians used to believe that ADHD was "outgrown" in the early teen years because the hyperactivity component generally "drops out" or lessens considerably by then. Since the incidence studies relied on behavior ratings that stressed the hyperactivity component, it's easy to see why we used to think that ADHD just disappeared. In reality, we now know that less than half of the children with ADHD will "outgrow" it. (All you ever wanted to know about Attention Deficits but didn't know whom to ask, Corman, Clifford L. M.D., et al., Universal Attention Disorders, Inc., 1997)

Dr. Edward Hallowell in his books <u>Driven to Distraction</u> and <u>Answers to Distraction</u> discusses five factors which are important to managing ADHD. These include:

- Adequate sleep
- Nutritionally balanced diet
- Regular exercise
- Prayer or meditation
- Medication, if necessary

"The treatment of ADD varies considerably from person to person. Depending on the severity and complexity of the situation, the treatment may last from a few sessions to several years. Sometimes the treatment consists just in making the diagnosis and providing some education. Sometimes the treatment becomes very involved, requiring years of individual and family therapy, various medications, and much persistence and patience. Sometimes there is spectacular improvement; sometimes the change is so slow that it is difficult to recognize. There is no one recipe for the treatment of ADD." (Driven to Distraction, Hallowell, M. Edward, M.D., Simon & Schuster, 1995, p 262)

National Institutes of Heaith / U.S. National Library of Medicine



Home \rightarrow Latest Health News \rightarrow Article

URL of this page: https://www.nlm.nih.gov/medlineplus/news/fullstory_154463.html

HealthDay

One-Third of U.S. Kids With ADHD Diagnosed Before Age 6: Report

But researchers add that few valid tests exist to support diagnosis in children that young

(*this news item will not be available after 12/02/2015) Thursday, September 3, 2015



THURSDAY, Sept. 3, 2015 (HealthDay News) -- Almost a third of U.S. children with attention deficit hyperactivity disorder (ADHD) were diagnosed before the age of 6, even though there aren't many valid tests to support diagnosis in children that young, a new federal government report shows.

It's difficult to determine whether the results show overdiagnosis of ADHD or not, said Joel Nigg, director of the division of psychology at Oregon Health & Science University in Portland.

"Although guidelines and instrumentation for diagnosing preschool children, for example, are weaker, the condition itself is developmental and expected to exist in preschool," said Nigg, who was not involved in the study. "So, many of those young diagnoses may be valid."

Symptoms of the common disorder include inattention, hyperactivity and impulsive behavior, which can affect a child's ability to learn.

The study was done by Susanna Visser, a researcher at the U.S. National Center on Birth Defects and Developmental Disabilities, and published in a Sept. 3 report from the U.S. Centers for Disease Control and Prevention.

The researchers interviewed nearly 3,000 parents of children ever diagnosed with ADHD and 115 parents of children diagnosed with Tourette's syndrome. About half the children with ADHD had been diagnosed before age 7, and 31 percent had been diagnosed before age 6.

Among the children diagnosed before age 6, a parent or other family member was the first one to become concerned about the child's attention or behavior in three of every four cases, the

researchers found.

Just over half the children with ADHD received their diagnosis from a general pediatrician or family doctor. Only a quarter of the children diagnosed before age 6 had seen a psychiatrist for their diagnosis, but children were even less likely to get their diagnosis from a psychiatrist as they grew older.

"One of the most striking things is that most providers are, in fact, trying to follow the guidelines – - trying to use rating scales and get information from multiple informants, like teachers, in addition to parents," Nigg said.

If doctors are using information from teachers in making a diagnosis, that suggests doctors are not making quick decisions in 15 or 30 minutes based only on a parent's description of their child's behavior, Nigg added.

Yet overdiagnosis may still be occurring, based on the report, said Dr. Danelle Fisher, vice chair of pediatrics at Providence Saint John's Health Center in Santa Monica, Calif.

"Overdiagnosis presents a number of problems, including being improperly labeled as ADHD if, in fact, another behavioral or psychiatric problem is the cause of the symptom," Fisher said. "This could also lead to overmedication of such children."

Both Fisher and Nigg suggested it is unwise to rush to a judgment of ADHD if a preschool child seems particularly boisterous or difficult to manage.

"Children are developing rapidly at that age, and many 4-year-olds who seem excessively hyperactive tend to stabilize during the major development shift from 4 to 6 years old," Nigg said. But he added that the situation can become too severe to wait it out sometimes.

"In cases where the child is unable to learn, unable to participate in group or preschool activities, or where a negative relationship is developing between parent and child, then a professional evaluation and intervention are likely indicated," Nigg added.

Several options may be available for parents, Fisher said.

"Firstly, parents should look into parenting classes in order to help them manage difficult or unruly behavior," Fisher said. "Secondly, if there is a family history of ADHD or other childhood behavior disorders, neuropsychological testing should be performed by a qualified professional, including a psychologist, psychiatrist or neurologist."

A key aspect of an ADHD diagnosis, she added, is that the symptoms occur across multiple settings, such as at home and at school.

"Parents should be wary of an ADHD diagnosis made on the observation of symptoms in only one

setting," Fisher said.

SOURCES: Joel Nigg, Ph.D., director, division of psychology, and professor, psychiatry, pediatrics and behavioral neuroscience, Oregon Health & Science University, Portland, Ore.; Danelle Fisher, M.D., vice chair, pediatrics, Providence Saint John's Health Center, Santa Monica, Calif.; Sept. 3, 2015, National Health Statistics Report Number 81

HealthDay

Copyright (c) 2015 HealthDay [http://www.healthday.com/] . All rights reserved.

More Health News on: Attention Deficit Hyperactivity Disorder [https://www.nlm.nih.gov/medlineplus/alphanews_a.html#attentiondeficithyperactivitydisorder]

Recent Health News [https://www.nlm.nih.gov/medlineplus/healthnews.html]

Related MedlinePlus Health Topics

Attention Deficit Hyperactivity Disorder [https://www.nlm.nih.gov/medlineplus/attentiondeficithyperactivitydisorder.html]

Get email updates Subscribe to RSS Follow us on Twitter

Disclaimers Copyright Privacy Accessibility Quality Guidelines Viewers & Players MedlinePlus Connect for EHRs For Developers

U.S. National Library of Medicine 8600 Rockville Pike, Bethesda, MD 20894 U.S. Department of Health and Human Services National Institutes of Health

Page last updated on 4 September 2015

Back to Schedule of Meetings

Shelton New Parent Support Program

http://www.thejennyevolution.com/adhd-mythsfacts/?utm_campaign=shareaholic&utm_medium=email_this&utm_so urce=email

ADHD MYTHS: GET THE REAL FACTS

by The Jenny Evolution The Jenny Evolution blog post, May 2017

When it comes to understanding Attention-Deficit/Hyperactivity Disorder, there are a LOT of ADHD myths out there! The problem with a lot of these myths is it can easily mislead people into how they manage and approach the children with ADHD in their lives, not to mention getting the proper diagnosis and treatment! Personally, I find the worst is when people judge my family and spout off these myths to me about my own child. Grrr.

ADHD MYTHS: GET THE REAL FACTS

When we first uncovered that my son has ADHD, one thing I noticed was there are a lot of myths and misinformation floating around. Seriously... what is a mom to believe?


In fact, the first time I ever told someone my son had ADHD, she casually commented that it seemed everyone was getting diagnosed with ADHD... basically implying that I was making this up or something!

"ADHD is a very real neurodevelopmental disorder that affects people of every age, gender, IQ, religion and socioeconomic background. It's characterized by a persistent pattern of inattention and/or

hyperactivity and impulsivity that interferes with daily functioning and life's achievements, and can have potentially devastating

consequences when not properly identified, diagnosed and treated." — David W. Goodman, MD, FAPA, Assistant Professor of Psychiatry and Behavioral Sciences, Johns Hopkins University School of Medicine

The next time someone shoots off a judgmental comment to dismiss the real things you are facing with your child, keep in mind the most common ADHD myths and the facts debunking those myths.



TOP 10 ADHD MYTHS

MYTH #1: ADHD ISN'T REAL.

Fact: Some may claim that only Americans are falsely "diagnosed" with ADHD; however, ADHD is recognized by the World Health Organization (WHO) as a neurodevelopmental disorder of international proportions, with scientific research conducted on every continent.

MYTH #2: BAD PARENTING IS THE CAUSE OF ADHD IN CHILDREN.

Fact: ADHD is found around the world in a diverse range of cultures, economies, social and educational systems. It is not the result of bad parenting.

MYTH #3: THERE IS NO CLEAR MEDICAL PROOF FOR ADHD. Fact: Thirty years of medical imaging proves that there are multiple differences in the ADHD brain versus the normal brain.

MYTH #4: CHILDREN OUTGROW ADHD.

Fact: At least 60 percent of children with ADHD will continue to exhibit symptoms of the disorder to an impairing degree during adulthood.



MYTH #5: ADHD AFFECTS ONLY BOYS.

Fact: Girls are just as likely to have ADHD as are boys, and gender makes no difference in the symptoms caused by the disorder. But because this myth persists, boys are more likely to be diagnosed than girls.

MYTH #6: IF YOU WEREN'T DIAGNOSED WITH ADHD AS A CHILD, YOU CANNOT HAVE ADHD AS AN ADULT. Fact: In the largest U.S. study of psychiatric disorders among the general population, 75 percent of adults with ADHD were never diagnosed as children.

MYTH #7: ADHD IS NOT PASSED DOWN THROUGH GENETICS. Fact: Current research shows that 75 percent of ADHD diagnoses are linked to genetic causes.



MYTH #8: ADHD DOESN'T CAUSE SEVERE PROBLEMS. Fact: ADHD life can be riddled with difficulties in functioning, interpersonal, social, academic and professional skills. It can lead to significant issues at school and work, relationship problems, anxiety, depression, financial struggles and legal difficulties, which is why proper diagnosis and treatment are key to supporting children and adults with ADHD.

MYTH #9: MEDICATIONS ARE TOXIC AND THERAPY DOESN'T WORK.

Fact: ADHD is highly manageable with an individualized, multimodal treatment that can include behavioral interventions, parent and patient training, educational support and medication. Also, ADHD medications have been proven safe and effective during more than 50 years of use. These drugs don't cure ADHD, but they are highly effective at easing symptoms of the disorder.

MYTH #10: ADHD IS OVER DIAGNOSED.

Fact: It is estimated that 17 million children and adults in the United States alone have ADHD. In many populations, ADHD is actually under-diagnosed. For example, studies show that black and Hispanic students in grades one through eight are significantly less likely to receive an accurate diagnosis, and when diagnosed, are less likely to receive medication.

The fact remains that many children and adults remain undiagnosed, while many who have been diagnosed are not receiving the proper treatment.

A special thanks to <u>CHADD</u> (Children and Adults with Attention-Deficit/Hyperactivity Disorder), for providing materials used to create this post. CHADD serves as home to the National Resource Center on ADHD, funded by the U.S. Centers for Disease Control and Prevention and is a leading resource on ADHD, providing support, training, education and advocacy for families, adults, educators and healthcare professionals impacted by ADHD.



FIRST PERSON

10 Tips for a Smooth School Year for Students With ADHD

By Thomas Armstrong

August 30, 2017

It's a new school year, and many of the **6.4 million U.S. children ages 4-17** who've been diagnosed with attention deficit hyperactivity disorder are coming back to the classroom in varying states of readiness for the rigors of academic life.

The big question is: Are you ready for them?

ADHD is considered to be a neurobiological condition that has three primary symptoms: hyperactivity, impulsivity, and distractibility. Students diagnosed with ADHD may have difficulty focusing on classroom tasks, organizing their assignments, and even staying in their seats at school. I worked for five years as a special education teacher, and know that teaching kids with ADHD can be quite a challenge. While medications may help many students cope with the stress of coming back to the classroom, drugs alone often aren't enough. Here are 10 strategies to help students with ADHD have a smooth transition into the school year:

1. Let them fidget. Fidgeting helps ADHD-diagnosed students focus better, research shows. Naturally, you'll need to help them find a way to fidget without disturbing other students. Some teachers give students squeeze balls, while others make use of elastic Bouncy Bands stretched across the bottom of a desk or chair, so that kids can quietly bounce their legs as they do classwork.

2. Engage them in active learning. Studies suggest that when kids with ADHD are involved in passive learning, such as listening to a lecture or silently reading a book, their symptoms become more pronounced. But when they are actively involved in learning—through spirited class discussions, reading out loud, or writing activities—their behaviors become indistinguishable from those students

without ADHD. Add collaborative, hands-on, and project-based learning to the mix, and you'll go a long way toward providing the extra stimulation ADHD-diagnosed students need.

3. Provide physical activity breaks. One of the reasons for the **skyrocketing rates of ADHD** (up 11 percent from 2003 to 2011, according to the Centers for Disease Control and Prevention) has to do with the decline in moderate to vigorous physical activity in the classroom. Plan on having an exercise break

every 20 to 30 minutes between lectures and textbook or worksheet learning. Some teachers play a video of aerobic exercises set to music that students can follow. Others use exercises from books such as Sarah Longhi's *Classroom Fitness Breaks to Help Kids Focus* (Scholastic).

4. Integrate the arts into lessons. Students with ADHD are burgeoning fountains of energy, and the creative arts help provide a channel for directing that energy toward constructive, rather than loose, ends. Have students put on an improvised play or puppet show to act out the plot of a story. Allow students to keep a sketch diary to record the visual thinking required in their math or science lessons. Permit students to work on history or social studies projects that integrate music or dance with words and numbers.

5. Take your teaching outdoors. When students diagnosed with ADHD are in natural environments such as gardens, parks, or woods, **their symptoms decrease**—often substantially. Some teachers take their students on walks through nature while reading aloud from a piece of literature. Others allow their students to do fieldwork outdoors when doing science observations, or carry on class discussions outside.

6. Allow students to make choices. Giving all of your students meaningful choices to make in the classroom will expand their repertoire of social and emotional skills while also empowering ADHD-diagnosed students with rewarding activities that can lessen their symptoms. Let them choose their own books to read, their own math problems to work on, their own homework assignment to complete, or their own long-term project to engage in.

7. Bring novelty into your lesson plan. Students with ADHD **get bored more easily** than typically developing students. Spice up your next lesson plan with a little something extra to grab students' interest. Wear a costume that goes with the lesson, such as an Einstein wig for science class. Draw pictures to go along with math problems. Find a few minutes during your history lecture to sing a song from the Civil War. Bring in an animal skeleton for an anatomy lesson.

8. Use interactive technology. With the development of new learning technologies—from virtual and augmented reality to video games that help develop focus and working memory—there is now a cornucopia of apps and programs for teachers to reach every kind of learner. Students with an ADHD diagnosis respond well to strong stimulation, so choose apps for them that include vivid colors and sound effects, frequent feedback on performance, and highly interactive lessons.

9. Share stress-management techniques. Give students strategies for remaining composed in situations when they're more likely to become stressed or hyper, including during testing or at the end of the school day. Have them practice deep breathing. Show them how to stiffen their muscles (like a robot) and then relax them (like a rag doll). Ask them to visualize their most peaceful image or scene (For some kids with an ADHD diagnosis, it might involve a monster truck rally.).

10. Promote positive teacher-student rapport. Kids with ADHD often have had previously difficult experiences with their teachers. Work hard to make sure that this doesn't happen in your own relationship. Greet them when they come into the classroom. Find out as much as you can about their strengths and abilities (you can ask parents about this during parent-teacher conferences), and let them know you see the best in them. Finally, short-circuit difficulties by having 1-on-1 student-teacher conferences to work out misunderstandings and mistakes.

Having kids with ADHD in your classroom doesn't need to add to your teaching burden. By recognizing what students are best at and capitalizing on their strengths, you can transform difficulties into opportunities and provide these students with a successful school year.

CAREERS

The 5 Best Jobs for People With ADD and ADHD

Kristen Bahler Sep 11, 2017

A common scapegoat for the bored, forgetful, and disorganized, Attention Deficit Hyperactivity Disorder (ADHD) and Attention Deficit Disorder (ADD) are referenced so frequently (and often flippantly) that a diagnosis can seem more colloquial than medical. But for roughly 4% of adults, it's a serious neurological condition. And the poor concentration, restlessness, and impulsivity that accompanies it can easily derail a career.

"People are struggling with this," says David Ballard, Ph.D., assistant executive director of the American Psychological Association's Center for Organizational Excellence. "Research suggests that people with ADHD are often underutilized, underemployed, and in jobs that are below their actual capabilities. Often, how they're functioning may not reflect how smart and capable they actually are."

Certain accommodations, like organizational systems that manage workflow and desk spaces designed to minimize distractions, can help some employees with ADHD function effectively, Ballard says. But like every other group of people, this is a diverse bunch — there's no job, industry, or task that will resonate with all of them.

There are some jobs, however, that attract more ADHD employees than others. If you (or your kid) has been diagnosed, here's a mini-career guide to the big ones.

Entrepreneur

Roles that are challenging, rewarding, and ever-changing offer an escape from the usual office drudgery. ADHD employees tend to gravitate towards these jobs and research suggests they may be uniquely positioned to succeed in them.

A report published last year in the *Journal of Business Venturing Insights* suggests that for entrepreneurs with ADHD, symptoms like hyperfocus and impulsivity could actually give them an edge.

The study, led by Johan Wiklund, Ph.D., of Syracuse University, tapped a group of entrepreneurs who had been previously diagnosed with the condition.

"For people with ADHD, what is appropriate is to act, not think or wait; to seek novelty," it says. "Our results suggest that ADHD symptoms—despite their otherwise negative connotation—convey a different logic, which seems better attuned to entrepreneurial action."

Jim Fowler, founder and CEO of the business insight platform Owler, says this isn't a secret in the business world.

"You don't meet many entrepreneurs who are good at focusing on one thing for a long time," he says. "In this business, you wake up in the morning, look in the mirror, and see the person to blame if things don't work. That solves a lot of the potential boredom issues. I wear a lot of hats, and I jump from department to department. I have ADD, so it's perfect for me. "

Sales

"There's a certain adrenaline rush that comes with sales," Fowler says. "It's constantly changing, every sale has a new

process. I came up through the tech industry in sales, and I loved it."

In a column for ADDitude magazine, clinical psychologist and ADHD specialist Russell Barkley writes that sales positions have indeed provided a successful career path for some of his adult patients.

"These jobs involve freedom of movement, changes in setting, a flexible schedule, frequent meetings with new contacts, opportunities for talking and social interaction, and passion for the product," he writes. "Adults with ADD/ADHD may need assistance back at the home office with completing reports and paperwork, but they do well in the field."

Food Industry

Cooking, bartending and serving gigs offer a mix of creativity, instant gratification, and quick, manageable tasks — a good combination for some people with ADHD, according to Barkley.

"Unusual or flexible hours, with sporadic ebb-and-flow pacing, add just the right touch of excitement to keep you alert and focused on the work at hand," he writes in the ADDitude column.

There are some wild success stories in the ADHD-culinary arts word. In interviews earlier this year, California's Jeremy Fox and London's Gizzie Erskine spoken candidly about their diagnosis.

Last year, the UK-based chef Heston Blumenthal told the education news site TES that he struggles "quite severely" with the condition.

"But I wouldn't change it for the world," he says. "I have a very busy head."

Medical work

Medical professionals like nurses and emergency room staff are constantly on their toes, leaving little room for the redundancies that tend to make ADHD employees cringe.

"In the medical field you truly do not know what to expect every time you step into your place of work," says Joel Klein, a New York-based business coach and producer of *BizTank*. "There are so many new faces that you see every day, new circumstances, different results. And making a difference in other people's lives gives you the drive and energy to keep going and not get bored."

In a recent Reddit thread for people with ADHD, users made a long list of the jobs they've found amenable to their condition. Hospital escorts, X-ray technicians, and therapy assistants were among the many medical professions that made the cut.

Teaching

Teaching requires self-direction, ample preparation, and lightning-quick reactions — a good fit for some ADHD minds.

"It's a job that does not require you to sit at a desk, read through emails and have the same type of experience every day," Klein says. "You hardly will teach the same thing twice, and when you do, it's to a different audience. No two days are the same, especially when you work with small children."

Tulsa-based career coach Mike Whitaker, author of *The Decision Makeover*, says that for ADHD employees who fear the mundane, teaching and other "interactive positions," (career coach, waitress, personal assistant, physical therapist) are the

best career bet.

"You don't know how your day is going to go, and that is interesting and challenging," he says. "You respond to the needs, questions, requests and urgency of other people. It is less predictable and more varied in what is asked of you."

http://time.com/money/4935349/best-jobs-attention-deficit-hyperactivity-disorderadd/?utm_source=time.com&utm_medium=email&utm_campaign=thebrief&utm_content=2017091211am&xid=newsletter-brief Back to Schedule of Meetings

Shelton New Parent Support Program



Follow Us On 👪 😂 🔇

SIGN UP FOR FREE NEWSLETTER

Health Conditions

s - HealthDay Video

Wellness Library

search

HealthDay en Español

Physician's Briefing

License Our News

ADHD May Have Different Effects on Brains of Boys and Girls

Study findings might explain different behaviors seen in genders, experts say



By <u>Tara Haelle</u> HealthDay Reporter

THURSDAY, Oct. 22, 2015 (HealthDay News) -- Attention-deficit/hyperactivity disorder (ADHD) manifests itself differently in the brains of girls than in the brains of boys, new research suggests.

The results may help scientists better understand how ADHD affects boys and girls in unique ways, the researchers said.

"The findings showed differences in the white matter microstructure between boys and girls," said study co-author Lisa Jacobson, a pediatric neuropsychologist at the Kennedy Krieger Institute, in Baltimore. White matter helps different regions of the brain communicate with each other.

"These structural differences were associated with observed behavioral differences," Jacobson said. "Taken together, our findings provide preliminary evidence for unique differences in the brain's white matter structure and function between boys and girls with ADHD."

Kathryn Moore, a psychologist at Providence Saint John's Child and Family Development Center in Santa Monica, Calif., said, "Females are more likely to present with the inattentive symptoms of ADHD, while males are more likely to present with hyperactive and impulsive features of ADHD."

- RELATED STORIES
- Better Diets May Be Extending Americans' Lives
- <u>Teens Do Listen to Parents' Advice About Sex:</u>
 <u>Study</u>
- Weight, Exercise May Affect Children's Thinking Skills
- 'Green' Office May Boost Brainpower
- Kids in Foster Care Have Tripled Rates of ADHD, Study Finds
- Builied Teens Face Roadblocks to Mental Health
 Services

Moore, who was not involved with the new research, noted that the study authors could not explain the reasons for their findings. ADHD is also diagnosed in boys at about twice the rate as in girls, she said, but this study does not necessarily explain why that is.

"The most striking finding in this study is that there are differences in brain functioning between boys and girls with ADHD," Moore added. "Perhaps the disorder of ADHD is caused by these neurological differences, or perhaps ADHD causes these neurological differences."

For the study, 120 children between the ages of 8 and 12 had a type of MRI called diffusion tensor imaging, which allows researchers to see neurological differences in the brain. Half of the children had been diagnosed with ADHD. The children without ADHD were matched to the children with ADHD, based on age, IQ and handedness (being left- or right-handed). Each of the groups, with and without ADHD, had 30 boys and 30 girls.

The researchers found several differences in the white matter of children with ADHD compared to those without ADHD, but the variations showed up in different parts of the brain based on gender.

In boys with ADHD, the differences showed up in the primary motor cortex, a part of the brain responsible for controlling basic motor functions. In girls with ADHD, the differences appeared in the prefrontal regions of the brain, which control motivation and ability to regulate emotions, the study authors said.

It's possible that the differences seen relate to how the different sexes mature, suggested Dr. Glen Elliott, chief psychiatrist and medical director of Children's Health Council in Palo Alto, Calif.

"Boys and girls differ in a number of different ways, obviously including rates of maturation," Elliott said. He added that differences in the brains of males and females are present even during fetal development.

"Certainly some aspects of these findings might be reflective of previous studies done by other researchers showing that ADHD is associated with a delay in maturation, especially of frontal brain structure," Elliott said.

Moore explained that the differences seen in the brain functioning of people with ADHD, regardless of sex, is generally in the same larger region of the brain, the frontal lobe. The frontal lobe controls executive functioning, which involves "impulse control, decision-making, cognitive flexibility and planning," she said.

Elliott said: "Possibly more relevant are the findings that, as they move through their teens into adulthood, boys with ADHD tend to get into trouble with externalizing problems, such as conduct disorder and reckless behaviors, while girls with ADHD have, in general, a more internalizing presentation, with depression, anxiety, eating disorders and self-harm."

But none of this might make a difference in how the disorder is treated, Elliott said.

"The 'why' of these differences remains unclear and could well be associated with quite distant other parts of the brain that connect to the regions being studied," Elliott said. "Similarly, the findings do not really suggest unique treatment options."

The primary first-line treatment for ADHD is still medication, usually stimulants, Moore said.

"Most psychologists would also advocate for additional interventions, such as using rewards and consequences to shape behavior, learning better problem-solving skills and increasing effective communication between parents and the child," Moore added.

The study findings were published Oct. 22 in the *Journal of the American Academy of Child* and Adolescent Psychiatry.

More information

For more about ADHD, visit the U.S. Centers for Disease Control and Prevention.

SOURCES: Lisa Jacobson, Ph.D., psychologist and pediatric neuropsychologist, department of neuropsychology, Kennedy Krieger Institute, Baltimore; Kathryn Moore, Ph.D., psychologist, Providence Saint John's Child and Family Development Center, Santa Monica, Calif.; Glen Elliott, Ph.D., M.D., chief psychiatrist and medical director, Children's Health Council, Palo Alto, Calif.; Oct. 22, 2015, Journal of the American Academy of Child and Adolescent Psychiatry

0 0

Parenting Children with Learning Disabilities, ADHD, and Related Disorders

Laamerica.org/what-do-parents-of-children-with-learning-disabilities-adhd-and-related-disorders-deal-with/

Children with learning disabilities, attention deficit/hyperactivity disorder (ADHD), and related disorders puzzle parents because of their many abilities and disabilities. It can also be difficult to understand how much of their behavior is the nature of the condition and how much is oppositional. It is all too easy for parents to sense a child's feelings of inadequacy and then feel bad as a parent. Parenting approaches that include clear, concise instructions; structure without rigidity; nurturing a child's gifts and interests; and constant approval of positive behavior help parents feel better and help children feel



safe. It takes time for both children and parents to embrace the concept that being different does not mean being inferior and, in fact, can be a good thing. Parents need to be nurtured and praised to help them nurture and praise their children. Most parents use almost every resource they have to help their children flourish, and still, they worry they are not doing a good enough job. Usually they are!

Introduction

Few people realize how difficult it is to be a parent... until they become a parent. Parents are totally responsible for the safety, welfare, and education of a tiny infant who quickly becomes a growing, ever-changing, maturing child. Parents have to set their own rules, develop their own routines, and form their own expectations. When parents are married, differences of opinions have to be worked out with the greater good of the child held aloft. If it is difficult to be a parent, it is even more difficult to be a parent of a child with special needs.

Discovering the Problem

Discovering a child's special needs is often a confusing and painful process for parents. First of all, because learning difficulties can be subtle, multiple, and difficult to pinpoint, it can be hard for parents to know whether things are normal or not. Especially with a first child, parents may not know when to expect vocalizing, playing with sounds, and learning to speak. It is also difficult to distinguish between a healthy, very active toddler and a hyperactive toddler with ADHD. What is the difference between the child who is a little clumsy (which will be outgrown) and a child having significant motor skills problems? What are the indications of children being off course in their ability to listen and follow directions? It may take some time for parents to recognize and articulate concerns.

Even after a diagnosis, parents often face a whole gamut of emotions before they can grapple effectively with the stark truth that their child has learning disabilities. Parents may move through emotions like Kubler-Ross' (

1980) stages of grief, initially denying there is a problem and rationalizing why it's not a problem, then having to deal with the fear, the anger, and the guilt of having a child who experiences many difficulties. It is normal for parents to want to blame somebody – anybody – and to bargain in the sense of thinking that changing neighborhoods, schools, or doctors might make the problems go away. Grieving for what might have been follows, and finally parents can come to accept the child's strengths and weaknesses and try to figure out a helpful plan of action (Kubler-Ross, 1980; Smith, 1995).

Neurologic Basis

Parents often feel guilty because they feel their child's learning disabilities, ADHD, and related disorders are somehow their fault. But, that is not true. Parents may tend to feel that if they had been stricter, demanded more, forced more practice, it would have changed the situation. That would not have changed the situation.

Children and adults with learning disabilities often have clusters of difficulties that lead to academic failure or low achievement. These disabilities emanate from a neurophysiological base. It is as though the switchboard of the brain short circuits some of the information coming in, scrambles it, and then loose wires interfere with the ability to get that information out. This neurological dysfunction contributes to disorder, disorganization, and problems with communication. Parents can be reassured that these problems are organic and are not caused by external factors (Smith, 1991; 1995).

For years there have been nay-sayers who claim that there is no such thing as learning disabilities – that there are lazy children and motivated students, that there are stupid children and bright students. However, technological advances over the last 5-10 years have laid those issues to rest. Brain researchers using magnetic resonance imaging (MRI) have shown differences between the brains of individuals with learning disabilities and those without (Dr. Martha Denckla, personal communication). Researchers have also found images of ADHD in the central nervous system (Dr. Xavier Castellanos, personal communication). The architecture of the brain of the child with learning disabilities is different.

Brain researchers also point out that neuronal links in the brain typically travel in particular patterns, but in individuals with learning disabilities, they are scattershot all over the brain, resulting in unusual linkages (Dr. Gordon Sherman, quoted in The Doctor is In, 1988). Consequently, exceptional disabilities are often linked with exceptional abilities. As an example, for over 35 years, graduates of the Lab School of Washington have become very successful in the arts as graphic artists, film makers, fashion designers, jewelry makers, actors, architects, photographers, musicians, dancers, and computer graphic specialists. A number of the graduates have also become highly successful entrepreneurs and business executives. Parents can take reassurance in the fact that many abilities usually accompany the constellation of problems or cluster of difficulties that constitute learning disabilities.

Understanding Behaviors

It is often confusing to parent children with learning disabilities, ADHD, and related disorders. One of the biggest confusions and challenges parents face is the large hiatus between what the children can do and what they cannot do. Often they are very smart, know a great deal, and reason well, yet cannot read or write. School teachers and family may be telling them to try harder, and they are usually trying their hearts out. They tend to work 10 times harder than everyone else does, but still they may be called lazy.

Another aspect of the confusion for parents lies in how hard it can be to distinguish between a child who can't do something and a child who won't do something. For parents, it can be vexing not to be able to control a 5 or 6-year-old or to know whether to push an adolescent or reduce expectations. In this confusion, parents tend

to ask, What is wrong with me? rather than What challenges is my child having to face? Shifting this focus can be therapeutic for parents and children.

Children may seem to be having behavior problems when, in fact, they are confronting difficulties in accomplishing a task. Children tend to withdraw or act out when a task is too demanding. It can help parents to know that when children say they hate something that usually serves as a wonderful diagnostic tool, indicating what is difficult or impossible for them. For example, when a child loves dance, art, and music but hates drama, it could be that the child has a speech/language problem. When a child hates math or reading, these are likely areas of difficulty. Conversely, what children like and want to do usually serve as indicators of their strengths.

While a diagnosis will help to some extent, the job of sorting out these issues on a day-to-day basis is no small task. On a planning level, confusion occurs because teachers, doctors, psychologists, and social workers may disagree not only on diagnosis but on the best treatments or programs for a child. This can be frustrating and anxiety-provoking for parents who have to pull all the information together and decide what to do, right or wrong. Additionally, at home and elsewhere, parents must anticipate problems and sense when their children are tired, or frustrated, or about to explode. Parents must trust their guts as to how long the child can last at a party, or sit in a restaurant, or be pleasant with visitors. While parents have to do this with all children, it is much more challenging with this population.

Parents of children with special needs are constantly trying to puzzle out what's working, what's not working, what causes the child's frustration, and what brings the child pleasure. Parents have to analyze everything, think carefully, reflect on activities of each day, and problem solve to recognize the child's strengths, interests, and areas of difficulty, and come up with plans for managing the child's behavior and supporting the child's development.

The Family with the Child with Special Needs

Learning disabilities can be hard on a family. One parent, often the mother, may recognize and face the problem sooner or more readily than the other. Misunderstanding and conflict can result. Brothers and sisters often resent the amount of attention given to a child with special needs and may proclaim knowingly that the child is a spoiled brat who is perfectly capable. Grandparents tend to blame parents for not doing enough, not being disciplined enough, organized enough, or not giving enough direct help to the child. Neighbors can be intolerant if the child is very hyperactive or has low frustration tolerance and tends to explode or cry at each hurdle.

On a daily basis, children with special needs typically raise the irritant factor in family life. They tend to leave everyone on edge because their behavior is unpredictable, erratic, inconsistent and full of ups-and-downs. Children with learning disabilities and ADHD are usually very disorganized. They have trouble dealing with sequences and order, so they don't plan well. They are distracted easily and often impulsive. Just getting washed and dressed in the morning can be an arduous task. Sometimes resulting in explosions on the part of the children, their parents, or both. Clashes frequently emanate from a child's misunderstanding of instructions or going off on a tangent. To complicate the problem, when wrong or criticized, children with learning disabilities tend to fall apart, withdraw into day dreaming, or strike out in one form or another.

Emotionally this population is very immature and fragile. These children tend to personalize things that have nothing to do with them. For example, when family members are laughing at something, children with special needs are often convinced that they are being laughed at, and, as a result, they get very upset. Furthermore, their moods swing widely, and a child may be laughing one moment, crying the next (Smith, 1995). This emotional lability is hard to live with. Children with learning disabilities and ADHD are prone to depression

(Smith, 1991). Their sense of defeat and failure is contagious and, sometimes, the whole family feels their helplessness and despair. Often adults, otherwise incredibly competent in their daily lives, feel incredibly incompetent when with these children. This can take a toll on parents, and support and education may be necessary to bolster parents' sense of confidence and competence in effectively parenting the child with learning disabilities.

Parenting Strategies

Addressing difficulties with time and space. Space and time are organizing systems involved in every task, every performance and every aspect of life. Yet, because of central nervous system dysfunction, neural immaturity that tends to disorder, and poor organization, many children with learning disabilities are very disorganized – unable to keep their rooms anything but a complete mess, unable to accomplish even the simplest task in a timely fashion, unable to follow instructions, likely to lose belongings frequently, and appearing lost in time and space. Problems with sequencing explain why they have trouble remembering the days of the week, seasons, the alphabet, counting, and the order of tasks and instructions. These problems are why they have trouble beginning projects, sustaining them, and finishing them. Poor organization not only affects home life and relationships with friends, who will take only a certain amount of forgetting and lateness, but also academic life. Poor organization means forgetting to bring home the homework or not having the time management skills to meet deadlines. It affects being able to establish priorities -what is most important to study, what is less so. Often this disorganized behavior looks oppositional and hostile, when actually it stems from the very nature of the learning disability.

Parents and teachers of children with learning disabilities can help them by providing clear structuring of time and space. To help children with structuring space, visual aids can be useful. For example, shelves can be used instead of drawers so children can see where things belong and how to put them back. The use of other visual cues, such as lists or labels, can augment efforts to help children organize tasks and belongings.

Developing understandable and reinforced routines can help with structuring time. Breaking routines and other tasks into manageable chunks and communicating what must be done first, next, and last is important. A large number of children with learning disabilities have language learning disabilities, which means they have trouble deciphering language, listening, and following instructions. Because of this, it is also helpful if parents and teachers limit the number of words used in giving directions, using simple phrases such as. Go upstairs. Close the window. Come down.

Parents can also assist their children by engaging them in planning activities. Examples include planning celebrations, planning a garden, organizing what needs to be done to collect food for the homeless, or any other kind of planning that involves developing lists, going shopping, checking off the lists, and then charting the tasks still to be done (which can then in turn be checked off). All of these projects are useful, engaging, and have the hidden agenda of working on organization skills.

Addressing relationship difficulties. While children with learning disabilities face challenges academically, a problem that many parents find more troubling than difficulties with the 3 R's (reading, writing, `rithmetic) is the 4th R: relationships. Many children with learning disabilities cannot play successfully with even one child and certainly not two. They don't read social signals: facial expressions, gestures, or tones of voice any more than they read letters or words. Additionally, many of these children are literal and concrete; they cannot deal with subtleties, nuances, inferences, or multiple meanings. This affects family life and peer relationships because they often cannot understand jokes, subtle teasing, or sarcasm. One of the consequences of this is that they have to be taught explicitly how to relate to others. Parents have to work with them on reading faces, reading gestures and movements, and learning what is and is not appropriate to say. Parents may have to coach them

through common social situations until they develop appropriate interpersonal behaviors.

Parents can provide their children with practice in anticipating what might happen in various social situations. They can role-play with their children about what to do or say when they want to join a game that their cousins or friends are playing, or when grandparents say, "Read this to me." Some parents have found it useful to show the wrong way of handling a situation and then to have their children critique them. The process of acting situations out, problem solving, and talking about the situations, helps many children with learning disabilities and ADHD think through various options.

Promoting self-esteem. Early on, children with learning disabilities begin to notice that others can do tasks easily that are intensely difficult for them, and they begin to feel bad about themselves. They may receive frequent criticism or, at best, global praise such as "You are doing better" (better than what?), "You are doing fine" (what is fine?), "You are making progress" (what is progress?). Criticism damages self-esteem, and global praise is often too abstract to be meaningful to concrete thinkers.

By training themselves to comment on the positive as much as possible, by offering concrete comments on what their child is doing well, and by using very specific praise, parents will cultivate desired behaviors and boost their children's self-esteem (Smith, 2001). Examples of specific praise include phrases such as: You finished the assignment, You are listening carefully, You are sitting properly and looking at me, You remembered to bring home the work you have do, You cleaned the table after dinner, You picked up the bag the lady dropped. Thank you. With specific praise, a child can be very clear on what behaviors are liked and expected.

Visual, concrete proof of progress also helps children notice and feel confident about their progress and accomplishments. Home made certificates, gold stars, stickers, charts, and check lists with lots of checks can be used when children work hard on tasks at home, such as remembering to take out the garbage, shopping without forgetting, setting the table correctly, making their beds, and putting the toilet paper into the holder when the last piece has gone.

Parents and teachers also boost children's self-esteem by seeking out what they can do well and fostering and supporting these areas to the hilt. Whether it is an art form, science, nature, photography, computer work, selling things, inventing, or telling stories, children with learning disabilities need parental support to become the best in this area at home and to bring their talent into school. It won't help them feel better about their academic performance, but it will help them feel better about themselves.

Teaching children that many people have overcome difficulties to become successful is another valuable parenting strategy. One way to do this is to read or play tapes of biographies in which children or adults have had to struggle to achieve their goals -adventures where the characters got lost or had to fight sharks or other beasts; stories of achieving despite illness or disability; or stories of fighting prejudice or unfairness. Children enjoy and benefit from discussing these kinds of challenges. Additionally, when parents can introduce their children to highly effective members of society who struggle with disabilities, particularly disabilities similar to those the child faces, children can hold their heads higher. All members of society who are functioning well with learning disabilities and ADHD – firemen, policemen, plumbers, day care center workers, business executives, park rangers, recreation coaches, athletes, and celebrities can serve as role models and inspiration for children with learning disabilities.

When parents learn to cherish diversity, their children learn there are many different ways to celebrate birthdays, get married, raise children, and so forth (Smith, 1994). These children feel better about themselves when they understand that doing things differently, learning differently, being different is OK, and that differences can enrich our lives. Artist Chuck Close said, *I think accomplishment is figuring out your own*

idiosyncratic solutions. Accomplishment is being able to do what you want to do even if you don't do it the way everybody else does it. (Smith, 1991, p. 703, and personal communication).

Empowerment. Children with learning disabilities and ADHD often feel powerless and inadequate. They tend to be passive learners and need to be totally involved in activities to make them active learners. Parents can encourage hands-on activities, such as cooking, cleaning, shopping, and running errands to show children that they can make things happen. These learning activities have the additional benefit of resulting in tangible, visible products appreciated by the whole family.

Parents must beware of doing too much for children with learning disabilities because that does not empower them. The effects of active engagement are in fact neurological. California neurobiologist Marion Diamond's research (Diamond & Hopson, 1998) shows that the sights and sounds of enriched environments cause dendrites to form neural pathways that she calls *magic trees of the mind*. Her data demonstrate that the curious mind, stimulated to further inquiry, makes the central cortex thicker, activating the brain to further enhance learning (Smith, 1995).

Parents can also empower their children to view obstacles as challenges and to know that they have a lot going for them and a team behind them. It helps children with learning disabilities when parents can adopt a problem-solving mode rather than always providing the answers. It helps to say. *What can we do about this? What options do we have? Let's figure out where we can find the information we need instead of doling out the right answer much of the time.* Parenting children with learning disabilities and ADHD demands enormous amount of problem solving, and on top of that, parents need to help turn their children into outstanding problem solvers. Grappling with adversity, figuring out strategies that work for them, and learning when to ask for help and who to ask are crucial life skills that these children must learn and will hold them in good stead.

Parents can foster curiosity in their children and lay the framework for thinking and questioning. When children's minds are questioning everything, their bodies are active, and their hands are into things, children are helped to achieve the highest cognitive development possible. Parents work with their children to develop critical thinking skills when they have them look at photos or drawings and piece together what could be going on; when the family watches a TV show and the children are asked what the big message was; when a mystery story has been read and the children guess who did it; or when a family plays games like chess, checkers, Clue,® and Stratego™. Children often can teach their parents how to work computers, and programs like HyperStudio® allow children to draw, to photograph, to speak, to scan objects from the Internet, and to make rewarding, satisfying multimedia presentations that simultaneously use and develop many skills.

Cultivating Parental Optimism

Because it can be frustrating to parent children with learning disabilities and behavioral challenges, it is encouraging for parents to know that some of the negative behaviors of their children very often become positive attributes in adulthood. For example, the most stubborn children often turn out to have fierce determination. The most manipulative children often turn out to be fabulous entrepreneurs, leaders, or politicians. The children who argue all the time like jail house lawyers actually become lawyers, and those who doodle and draw all through school may well become artists in adulthood. In 35 years of experience at the Lab School in Washington, DC, this pattern has been evidenced again and again. The boy who sold his mother's jewelry for 25 cents apiece grew up to be a real estate mogul. The boys who were tinkerers, taking everything apart, became mechanical engineers. The girl who tried to help her classmates avoid arguing, who was teased because she was always trying to make peace and never projected any opinion of her own, became a mediator – and a good one at that! Numbers of very hyperactive youngsters have turned out to be very energetic, productive entrepreneurs. The inflexible one way kids have often become scientists who study one

problem in depth for many years or airplane controllers who focus intensely on the task at hand. Many bright children with ADHD, who were impulsive, very distractible, and had poor attention spans, have grown up to be outstanding emergency health care specialists, paramedics, and firemen. In an emergency, their adrenaline is apparently stimulated, so they become highly focused, able to put their excellent analytic abilities to use while doing many tasks.

Self-care should be a priority for parents of children with learning disabilities. Parents themselves need nurturing to help nurture their child with special needs. They need to go out and have fun regularly. They need more sleep than other parents, for these children sap their energy, and their condition demands help from parents constantly. Finding supportive friends or relatives, or locating a support group or an online parent support community can provide a place for parents to vent frustrations and obtain valuable suggestions, strategies, and support. Laughter is also important for parents and the whole family. Children with learning disabilities and ADHD need to feel that it is not the end of the world that they have these disabilities – nuisances – and they need to laugh at some of the nonsense they go through. Parents, too, need lightness and humor. When parents can have fun with their children – even being silly and laughing – and can enjoy life as much as possible together, everyone benefits.

It is hard to be a grownup, difficult to be a parent, even more challenging to be a parent of a child with special needs when the parent must become the analyst, the interpreter, the problem solver, the cheerleader, the lawyer, the psychiatrist, the spiritual advisor, the organizer, the notetaker, the friend, companion, advocate, and disciplinarian. Most parents use every resource they have to help their child flourish, and yet, they worry they are not doing enough or a good enough job. Chances are parents are doing an incredibly fine job under difficult circumstances. Professionals need to realize and appreciate the heavy load carried by parents of children with learning disabilities, ADHD, and other related disorders.

References

Diamond, M. & Hopson, J. (1998). *Magic trees of the mind: How to nurture your child's intelligence, creativity, and healthy emotions. New York: Penguin Books.*

Kubler-Ross, E. (1980). Death ... the final stage of growth. New York: Simon and Schuster.

Smith, S.L. (1991) Succeeding against the odds. New York: Jeremy P. Tarcher/Putnam.

Smith, S.L. (1994). Different is not bad, different is the world. Longmont, CO: Sopris West.

Smith, S.L. (1995). No easy answers. New York: Bantam.

Smith, S.L. (2001). *The power of the arts: Creative strategies for exceptional learners*. Baltimore: Paul H. Brookes.

The Doctor Is In. (1988). (Video). Lebanon, NJ: Dartmouth-Hitchcock Medical Center.

About the author: Sally L. Smith, MA, BA, (deceased) was Founder and Director, The Lab School of Washington: Head, Graduate Program, Special Education: Learning Disabilities. American University, Washington, DC. This article first appeared in Pediatric Nursing, May/June 2002 Volume 28/Number 3 and is reprinted here with permission.

Back to Schedule of Meetings

Shelton New Parent Support Program

6/2/17, 9:51 AM

By Frica Patino What You'll Learn

What are nonverbal learning disabilities?

How common are nonverbal learning disabilities?

What causes nonverbal learning disabilities?

What are the symptoms of nonverbal learning disabilities?

What skills are affected by nonverbal learning disabilities?

How are nonverbal learning disabilities diagnosed?

What conditions are related to nonverbal learning disabilities?

How can professionals help with nonverbal learning disabilities?

What can be done at home for nonverbal learning disabilities?

What can make the journey easier?

Many people think of "learning disabilities" as issues with verbal skills such as reading or writing. But what if your child has strong verbal skills and a big vocabulary, but doesn't understand when somebody is being sarcastic? What if he reads at an advanced level but can't tell you the most important parts of the story?

These are classic signs of nonverbal learning disabilities (NVLD). NVLD is a brain-based condition that affects skills like abstract thinking and spatial relationships. While NVLD can affect your child's learning in many ways, it creates an even bigger challenge when it comes to your child's social life. Read more about the signs of NVLD, possible treatments and ways you can help your child at home.

What are nonverbal learning disabilities?

Many learning and attention issues create social challenges. But these are the main symptoms of NVLD. NVLD affects a child's social skills, but not his speech or writing skills.

Children with NVLD tend to talk a lot, but they don't always share in a socially appropriate way. Or they might not relay the most important information. They often miss social cues, so making and keeping friends is a big challenge. There can also be misunderstandings with teachers, parents and other adults.[1]

Unlike kids with language-based learning disabilities like <u>dyslexia</u>, kids with NVLD have trouble understanding communication that *isn't* verbal. That includes body language, tone of voice and facial expressions.

When a classmate says something in a teasing voice, a child with NVLD may think it's serious. He may also laugh at something serious if the speaker is smiling a little. Not getting the subtle, unspoken messages people send out makes it hard to form friendships and fit in with other kids.[2]

To better understand what nonverbal learning disabilities are, it helps to know more about languagebased learning disabilities. Kids with those issues have trouble with reading, writing and spoken language. Their speech and language skills tend to be weak; they struggle with accuracy and speed in their work.[1]

Some children with NVLD have good language skills, but they have trouble sorting through information and understanding bigger concepts. They may not have issues with written or spoken language. But they may think in literal terms and miss subtle, nonverbal cues.[3]

Researchers don't know the exact cause of NVLD. But they believe it's related to differences in various brain processes located in the left and right regions of the brain.[4]

Although there's growing awareness of the condition, NVLD is controversial in medical circles. It does not appear in the *Diagnostic and Statistical Manual of Mental Disorders* (DSM-5), the latest update of the guide used by doctors and therapists to diagnose learning disabilities.[5]

Also, NVLD is not recognized as a disability covered by the Individuals with Disabilities Education Act (IDEA). Children with NVLD-related symptoms may still be eligible for special education services if they're found to have a specific learning disability that's interfering with educational progress.

NVLD can make learning difficult, but that doesn't mean a child with NVLD isn't bright. Like most kids with learning disabilities, kids with NVLD typically have average or above-average intelligence.[1] It's also important to know that NVLD is not the same as Asperger's syndrome or autism, though each can affect social skills and social interaction.

How common are nonverbal learning disabilities?

It's hard to know exactly how many kids have NVLD. That's because there's no clear definition of what this category of learning disabilities includes.[1] Studies estimate that around 1 in 100, or 1 percent, of kids in the United States may have NVLD.[6] It tends to affect boys and girls about equally. It doesn't seem to run in families the way attention issues and language-based learning disabilities do.[7]

NVLD often coexists with Asperger's syndrome. In fact, studies suggest that up to 80 percent of kids with Asperger's also have NVLD-related symptoms.[8] NVLD symptoms may coexist with ADHD, though statistics aren't available.[9]

Back to the top

What causes nonverbal learning disabilities?

Experts don't know the exact cause of NVLD-related symptoms. But they are looking into a number of theories involving differences in important brain processes and functions in the left and right sides of the brain.

There's a lack of consensus among experts regarding whether NVLD exists and what could be the underlying causes for NVLD symptoms. For example, some experts think the issues may be caused by damage to the part of the brain that sends signals between the two sides. Others think the problems may lie with the frontal lobe of the brain, an area of the brain that includes executive functioning skills such as working memory, organization and planning.[3,7]

Back to the top

What are the symptoms of nonverbal learning disabilities?

While symptoms of NVLD may include poor social skills, NVLD may show up in other ways. For example, children with NVLD *may* struggle with math, reading comprehension, writing, and/or physical coordination. Here are some of the symptoms you may be seeing in your child.

- · Remembers information but doesn't know why it's important
- Shares information in socially inappropriate ways

- · Pays attention to details but misses the big picture
- Struggles with reading comprehension
- Struggles with math, especially word problems
- · Is physically awkward and uncoordinated
- Has messy handwriting
- Thinks in literal, concrete terms
- Misses social cues such as verbal and/or nonverbal expressions, which may make your child seem "off" to others
- Has poor social skills
- · Stands too close to people
- Is oblivious to people's reactions
- · Changes the subject abruptly in conversation
- · Is overly dependent on parents
- · Is fearful of new situations
- Has trouble adjusting to changes

Kids with NVLD are often misunderstood because of these behaviors. Peers and adults may see them as odd or immature. Without knowing a child has NVLD, a teacher may think he's inattentive or defiant.

Symptoms May Change as Children Get Older

Young children with NVLD may seem bright and precocious because they have good verbal skills. They're like little professors, asking adults lots of questions and spouting off information they've heard. Some children may have good memory, but they also can have trouble interpreting and drawing conclusions from what they read.

But as kids get older, the symptoms of NVLD may become more obvious and create more problems. Kids realize they perceive social situations differently than their peers, but don't know what to do about it.[10] Some develop anxiety, which can lead to compulsive behaviors such as touching a doorknob a certain number of times before opening it.

The earlier you know about your child's issues, the sooner you'll be able to find treatments and strategies that can help build social skills and relieve anxiety.

What skills are affected by nonverbal learning disabilities?

NVLD doesn't affect all kids in the same way or to the same degree. But for most, the condition will have some impact on the following skills:

- **Conceptual skills:** Trouble grasping large concepts, problem-solving and cause-and-effect relationships.
- **Motor skills:** Problems with coordination and movement. This includes gross motor skills (like running and kicking), fine motor skills (like writing and using scissors), and balance (such as riding a bike).
- Visual-spatial skills: Has trouble with visual imagery, visual processing, and spatial relations. Kids may remember what they hear, but not what they see.
- Social skills: Difficulty picking up on social cues and sharing information in a socially appropriate way. They may not understand sarcasm or teasing, and may interrupt in the middle of conversation.
- Abstract thinking: Trouble with reading comprehension and understanding the "big picture." Kids may be good at memorizing details but not at understanding the larger concepts behind them. They may also have trouble organizing their thoughts.[11]

Back to the top

How are nonverbal learning disabilities diagnosed?

Nonverbal learning disabilities aren't included in the *DSM*, the manual psychologists and other professionals use to make a diagnosis. But you can still have your child evaluated to find out if he has NVLD.

Since there is no single test for NVLD, getting a diagnosis involves a number of steps, including:

Step 1: Get a medical exam. Your child's primary doctor probably isn't an expert in learning issues, but starting here allows you to talk about your concerns and find out if a medical condition could be causing your child's symptoms. The doctor can rule out some conditions, but you may be referred to a specialist such as a neurologist for further evaluation.

Step 2: Get a referral to a mental health professional. After ruling out medical causes, your child's doctor will likely refer you to a mental health professional such as a child neuropsychologist. The specialist will talk to you and your child about your concerns. Then he'll use a variety of tests to evaluate your child's abilities in these areas:

- Speech and language: Speech development in younger kids; and verbal skills, understanding of abstract ideas and use of context in older kids
- Visual-spatial organization: The ability to connect visual information with abstract concepts, such as telling time and reading a map
- Motor skills: Fine motor skills like drawing and writing, and gross motor skills like throwing and catching objects

The specialist will look at how your child performs these skills, and will ask you about the symptoms you see in your child.[4,12]

Step 3: Put the pieces together. After gathering all the information, the specialist will look for a pattern of strengths and weaknesses that are common in kids with NVLD. This will help determine if your child has the condition.[12]

Common Strengths

- Average to above average intelligence
- High verbal scores
- Early language development
- Strong ability to remember and repeat spoken information
- · Learns better by hearing information than by seeing it

Common Weaknesses

- Social skills
- · Balance, coordination and handwriting
- Understanding cause and effect
- Visualizing information
- Activity level (high when young; low when older)

í

What conditions are related to nonverbal learning disabilities?

NVLD is the condition most closely associated with social skills issues. However, there are several other conditions that make it hard for kids to connect. These conditions are separate, but they can occur along with NVLD.

- ADHD: Kids with NVLD may first be misdiagnosed with ADHD. The two conditions have some similar symptoms, such as excessive talking, poor coordination and interrupting conversations. But ADHD isn't a learning disability. It's a brain-based condition that can make it difficult for kids to concentrate, consider consequences and control their impulses.[9]
- Language disorders: These are problems with talking (expressive language disorder) and understanding (receptive language disorder) language. Kids with these conditions may have trouble understanding and using gestures, following directions and knowing how to maintain a conversation.[1] NVLD also may resemble some symptoms of social (pragmatic) communication disorder.
- Asperger's syndrome: This is a developmental disorder that affects a child's ability to socialize and communicate clearly with others. It falls on the mild end of the autism spectrum. There is a lot of overlap in the symptoms of Asperger's syndrome and NVLD, and studies suggest that up to 80 percent of kids with Asperger's also have NVLD. But they are separate conditions.[8]

Back to the top

How can professionals help with nonverbal learning disabilities?

There are a number of therapies and educational strategies that can help your child manage and work around NVLD symptoms. These include:

- **Social skills groups** to teach kids how to handle social situations such as greeting a friend, joining a conversation, and recognizing and responding to teasing.
- **Parent behavioral training,** run by a psychologist, to help parents learn how to collaborate with teachers. It also can teach parents how to help kids with social skills in playdates and extracurricular activities.
- Occupational therapy to build tolerance for outside experiences, improve coordination and

enhance fine motor skills.

- Cognitive therapy to help deal with anxiety and other mental health issues.
- Your child's school to determine what services might be available.

NVLD is not one of the disabilities covered by IDEA. This means having NVLD does not make him eligible for special education services. However, if you and the school think your child needs special education services, the school may test him and identify him as having the most similar disability covered by IDEA. This would allow him to have an Individualized Education Program (IEP).

Another option may be for your child to receive services under Section 504, which is less restrictive in the types of disabilities it covers.

Once your child has an IEP or a 504 plan, you and the school will decide what accommodations and modifications his education plan should include. NVLD and "new" methods for treating it are still considered controversial. For that reason, the school may prefer to use "tried-and-true" methods for helping your child. That should work well as long as the plan addresses your child's specific challenges.

If your child doesn't qualify for either an IEP or a 504 plan, the school may be willing to give him informal accommodations.

Back to the top

What can be done at home for nonverbal learning disabilities?

Parenting a child with NVLD can be challenging, but there are many things you can do at home to help your child manage symptoms and learn social skills. You can also try some of the strategies from our behavior experts. These steps can help you make positive changes in your child's life and in your family life.

- Think about how you say things. Remember that kids with NVLD have trouble sensing sarcasm and tone of voice, and they're likely to take instructions literally. For example, if you say, "Don't let me see you playing with that toy," he might continue playing with the toy but turn his back so you can't see him. Give clear instructions such as, "Please put that toy down and come over here."
- Help with transitions. Kids with NVLD tend to dislike change because it's hard for them to understand. They may not have the abstract thinking skills needed to envision what's going to happen next. You can prepare your child for a change in routine by using logical explanations.

Instead of saying, "We're leaving soon to have dinner with Grandma," try "We're going to eat dinner at Grandma's house tonight because it's her birthday. We need to leave in an hour."

- Keep an eye on your child. Kids with NVLD can become overwhelmed by too much sensory input, such as noise, smells, sounds and temperature. Try to avoid situations that could trigger those reactions in your child.
- Encourage playdates. Help your child find kids who are interested in the same things he enjoys, whether it's comic books or cooking. Set up one-on-one playdates at your home, so your child can get social experience in a familiar setting. Make sure to keep the playdate structured, organizing activities to keep your child and his friend busy. It's also a good idea to plan playdates for a time of day when your child tends to be on his best behavior.

Back to the top

What can make the journey easier?

Whether you're just starting your journey or are well on your way to understanding NVLD, there are many ways you support your child.

- Take notes. Keep track of the behaviors and symptoms you see in your child and when and where they happen. Your observations will provide valuable information for the professionals who can help your child.
- Take your notes to your child's doctor to discuss possible next steps. That might include referrals to a psychologist who can conduct a comprehensive evaluation and figure out a treatment plan.
- Talk with your child's teacher to see what problems your child is having in the classroom. Ask about what interventions have been used and which, if any, are effective. You also may want to talk to the school about whether your child may need special education services.
- **Connect with other parents.** You can find other parents who are dealing with the same issues you are in our online community.

NVLD can cause both social and academic challenges for your child, and there's no surefire way to treat it. But there are many supports, therapies and strategies that can help your child build social skills and recognize weaknesses. Learning as much as you can will help you make the best choices for your child.

Back to the top

Key Takeaways

- The diagnosis of NVLD is controversial among doctors and psychologists.
- NVLD isn't recognized as a disability under the Individuals with Disabilities Education Act, but there are still ways kids with NVLD could be eligible for special education services.
- There are therapies and strategies that can help kids with NVLD at home and at school.

Sources

[1] Horowitz, Sheldon H. "Nonverbal Learning Disabilities: A Primer." NCLD.org. National Center for Learning Disabilities. Web. http://www.ncld.org/types-learning-disabilities/adhd-related-issues/autism-spectrum-disorders/nonverbal-learning-disabilities

[2] "Non-Verbal Learning Disability (NLD or NVLD): Your Child." Med.umich.edu. University of Michigan Health System. Web. http://www.med.umich.edu/yourchild/topics/nld.htm

[3] "Nonverbal Learning Disorder Syndrome." Spinabifidasupport.com. Hydrocephalus Association. Web. http://www.spinabifidasupport.com/nvldsyndrome.htm

[4] Fudge, Emily S. "What Is NLD Syndrome?" NIdontheweb.org. NLD on the Web. Web. http://www.nldontheweb.org/nldentrylevelreading/whatisnldsyndrome.html

[5] "DSM-V to Exclude Asperger's, PDD-NOS & NLD in 2013; Wait, What?" Lifedevelopmentinstitute.org. Life Development Institutes. Web. http://lifedevelopmentinstitute.org/aspergers-syndrome/dsm-v-to-exclude-aspergers-pdd-nos-waitwhat/

[6] Torppa, Cynthia B. Autism, Asperger's Syndrome, and Nonverbal Learning Disorder: When Does Your Child Need Professional Help? Ohio State University Extension, 2009. http://ohioline.osu.edu/flm03/FS11.pdf

[7] Zieman, Gayle. "Nonverbal Learning Disability: The Math and Handwriting Problem." Parenting New Mexico Feb. 2000. Ziemang.com. Web. http://www.ziemang.com/pnm_articles/0002ld.htm

[8] Dinklage, David. "Asperger's Disorder and Non-Verbal Learning Disabilities: How Are These Two Disorders Related to Each Other?" AANE.org. Asperger's Association of New England. Web. http://www.aane.org/asperger_resources/articles/miscellaneous/ asperger_nonverbal_learning.html

[9] Butcher, Brianne J. "Attention in Children and Adolescents with Nonverbal Learning Disabilities." Thesis. University of Texas at Austin, 2009. University of Texas at Austin. Web. http://repositories.lib.utexas.edu/handle/2152/6546

[10] Volden, Joanne. "Nonverbal Learning Disability: What the SLP Needs to Know." Asha.org. American Speech-Language-Hearing Association. Web. 20 Jan. 2014. http://www.asha.org/Publications/leader/2002/021022/f021022.htm

[11] Brace, Patty. "What Are Nonverbal Learning Disabilities?" LDAO.ca. Learning Disabilities Association of Ontario. Web. http://www.ldao.ca/introduction-to-ldsadhd/ldsadhs-in-depth/articles/about-lds/what-are-nonverbal-learning-disabilities/

[12] Hubbard, Anastasia, and Brenda S. Myles. "Nonverbal Learning Disabilities." GreatSchools.org. GreatSchools. Web. http://www.greatschools.org/special-education/LD-ADHD/907-nonverbal-learning-disabilities.gs

About the Author



Erica Patino is an online writer and editor who specializes in health and wellness content.

Reviewed by



Linda Reddy, Ph.D., is a professor of school psychology at Rutgers University.



1

The Difference Between Sensory Processing Issues and ADHD Back to Schedule of Meetings

Shelton New Parent Support Program

Non-Verbal Learning Disabilities


Idaamerica.org /types-of-learning-disabilities/non-verbal-learning-disabilities/

Has trouble interpreting nonverbal cues like facial expressions or body language and may have poor coordination.

Non-Verbal Learning Disability (NVD or NVLD), is a disorder which is usually characterized by a significant discrepancy between higher verbal skills and weaker motor, visual-spatial and social skills.

Signs and Symptoms

 Has trouble recognizing nonverbal cues such as facial expression or body language



- Shows poor psycho-motor coordination; clumsy; seems to be constantly "getting in the way," bumping into people and objects
- Using fine motor skills a challenge: tying shoes, writing, using scissors
- Needs to verbally label everything that happens to comprehend circumstances, spatial orientation, directional concepts and coordination; often lost or tardy
- · Has difficulty coping with changes in routing and transitions
- Has difficulty generalizing previously learned information
- Has difficulty following multi-step instructions
- Make very literal translations
- Asks too many questions, may be repetitive and inappropriately interrupt the flow of a lesson
- Imparts the "illusion of competence" because of the student's strong verbal skills

Strategies

- · Rehearse getting from place to place
- Minimize transitions and give several verbal cues before transition
- Avoid assuming the student will automatically generalize instructions or concepts
- Verbally point out similarities, differences and connections; number and present instructions in sequence; simplify and break down abstract concepts, explain metaphors, nuances and multiple meanings in reading material
- Answer the student's questions when possible, but let them know a specific number (three vs. a few) and

that you can answer three more at recess, or after school

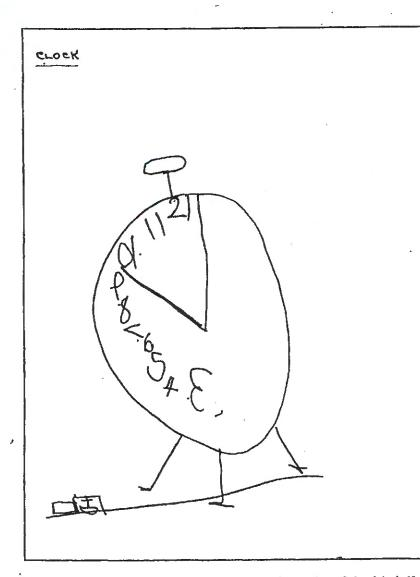
- Allow the child to abstain from participating in activities at signs of overload
- Thoroughly prepare the child in advance for field trips, or other changes, regardless of how minimal
- Implement a modified schedule or creative programming
- Never assume child understands something because he or she can "parrot back" what you've just said
- Offer added verbal explanations when the child seems lost or registers confusion

Excerpted from the LDA of California and UC Davis M.I.N.D. Institute "Q.U.I.L.T.S." Calendar 2001-2002

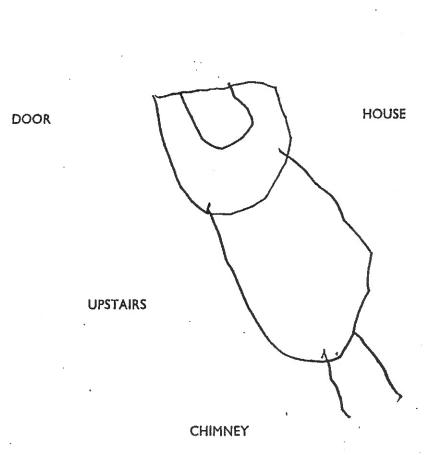
lash Monday We wently the ZOO. We spent much Time in Frunt of an etah ion cag with hal Senner manger they made has ust bul rfe went wen They use put out they POURS For NUTS

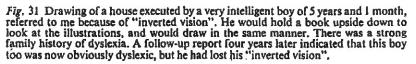
Last Monday we went to the Zoo. We spent much time in front of an iron cage which held seven monkeys. They made us laugh when they put out their paws for nuts.

WRITING TO DICTATION. RG, dyslexic male, age 11 years MacDonald Critchley. Charles C. Thomas, 1964



Drawing of a clock, showing severe spatial difficulties, neglect of the right half of the dial, and various rotations and reversals. The child was an intelligent boy of 6 years 8 months with a family history of dyslexia. Seen again at the age of 9 years and 1 month, his reading and spelling ages were at a 7-year level. His spontaneous drawing of a clock was then well executed.



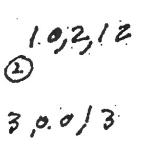


٦ C Ā . jdq 10/20/03

.

12,40

(1) 1,240



20020 (4)

1,001 6

107,014

(3) 107,014

3

2,00,6

(4) 2,000,020 (5) 3,000,013 (6) 1,001 (7) Fig. 25 Dictation of numerals. M.M., female aged 21 years.

(2) 10,212

 (\mathcal{S})

Patient was asked to write down:-

(7) 200,006

BEFORE & AFTER - SAME STUDENT

Jones Spontaneous Writing Sample **Student Response Form** 8/30/94 Date Name Write Five Sentences: trator and +1(A DVEYA 001 1. T COLMY + MO ON 0+ MUDSOWN WOW ATO FEMLEK INK THUR TED They 2.+ - bat: 6 nºWQ Wint W DOG JAPY. 3. WY6 +01 h Ίλ W------D x . 11 î N : 1 The SPONTANEOUS WRITING SAMPLE Student Response Form DATE 1-31-96 NAME: Write Five Sentences: 1. D. is a din ardi Plane Like 7 mu DIAM no Utru place quitant. 3. ny dad. is like me 5. I may went that in

19

Whatgoes on in an Add's 34ep 1. Lets box inside an add brain step 2. Lets sea what. They Thank ٢Ÿ

From: Asperger Experts <<u>hello@aspergerexperts.com</u>> Date: Wed, Aug 17, 2016 at 11:05 AM Subject: Getting vs Letting

We've been doing our work here at Asperger Experts for 4 years now. And in that time, we've noticed some patterns that develop in the 50,000+ questions we've gotten.

This is the biggest one.

There are two separate & distinct mindsets that parents usually come to us with. 99% of the time, we can tell where a parent is in their journey through these 2 simple words: **Getting & Letting**.

A lot of the parents that ask us questions end up starting with "How do I get my son/daughter to..."

A lot of other parents that ask us questions start with "How to I help/let/enable my son/daughter to...."

That one difference sheds a TON of light on the 2 different mindsets. Let's start with the first one:

Getting.

When you are in a mindset of "getting" your child to do something, that usually implies a few things:

#1) You don't trust them to do it on their own

#2) You have to manipulate, force, control, coerce, persuade or convince them to do even basic tasks, because they "won't"But when we realize that the biggest form of communication is not the words we use, but the actions we take, then this paints a different picture.

What ends up happening is that

A) The manipulation/control tactics break down trust and cause more divides, anger, fighting and stress

B) The behaviors involved with "getting them to" show them that you inherently don't trust or believe in them to do it (whatever activity that may be) on their own.

Thus they retreat into themselves and go further into <u>Defense Mode</u>. On the other hand, we have "**Letting**".

Letting implies that they CAN do an activity and that you do believe in them, but there may just be some blocks in their way. (Getting implies that they are inherently flawed and cannot do the activity on their own) That one simple shift changes the entire relationship dynamic. It is no longer about control, manipulation or lack of trust. When you start with trust, confidence & belief, everything changes. Just some food for thought. Talk soon, Danny Raede Asperger Experts Back to Schedule of Meetings

Shelton New Parent Support Program

Infants, Children, and Adolescents By Laura E. Berk Illinois State University Allyn and Bacon Boston, London, Toronto, Sydney, Tokyo, Singapore

Due to the difficulty in reading the colored charts on pages 179, 277, 387, 495, and 605 when the pages are copied in black and white, the pages were retyped to assist the reader.

Chapter 5, Physical Development in Infancy and Toddlerhood Page 179

Figure 5.7 – Gross and fine motor skills achieved during the first 2 years. The average age at which each skill is attained is presented, followed by the age range during which 90 percent of infants master the skill. (From Bayley, 1969.)

Head erect and steady	6 weeks; 3 weeks-4 months
Elevates self by arms	2 months; 3 weeks-4 months
Rolls from side to back	2 months; 3 weeks-5 months
Grasps cube	3 months, 3 weeks; 2-7 months
Rolls from back to side	4 1/2 months; 2-7 months
Sits alone	7 months; 5-9 months
Crawls	7 months; 5-11 months
Pulls to stand	8 months; 5-12 months
Plays pat-a-cake	9 months, 3 weeks; 7-15 months
Stands alone	11 months; 9-16 months
Walks alone	11 months, 3 weeks; $9 - 17$ months
Builds tower of 2 cubes	13 months, 3 weeks; 10-19 months
Scribbles vigorously	14 months; 10-21 months
Walks up stairs with help	16 months; 12-23 months
Jumps in place	23 months, 2 weeks; 17-30 months
Walks on tiptoe	25 months; 16-30 months

Chapter 7: Emotional and	Social Development in Infancy and Toddlerhood
Page 277	

	MILESTONES OF DEVI	ELOPMENT IN INFAN	CY AND TODDLER	HOOD
Age	Physical	Cognitive	Language	Emotional/Social
Birth – 6 months	Rapid height and weight gain. Reflexes decline. Sleep organized into a day/night schedule. Holds head up, rolls over, and reaches for objects. Can be classically and operantly conditioned. Habituates to unchanging stimuli. Hearing well developed. Depth and pattern perception emerge and improve.	Repeats chance behaviors leading to pleasurable and interesting results. Displays object permanence in habituation — dishabituation task. Recognition memory for people, places, and objects improves. Able to categorize simple stimuli.	Cooing and babbling emerge. Establishes joint attention with caregiver, who labels objects and events.	Expresses basic emotions (happiness, interest, surprise, fear, anger, sadness, disgust). Social smile and laughter emerge. Matches adults' emotional expressions. Displays unique temperamental traits.
7-12 months	Sits alone, crawls, and walks. Shows refined pincer grasp. Displays greater sensitivity to speech sounds of own language. Depth and pattern perception improve further.	Combines, sensorimotor schemes. Engages in intentional or goal-directed behavior. Finds object hidden in one place. Capable of deferred imitation. Recall memory for people, places, and objects improve. Groups stimuli into wider range of categories.	Babbling expands to include sounds of spoken languages. Uses preverbal gestures (showing, pointing) to communicate.	Anger and fear increase in frequency and intensity . Stranger anxiety and separation anxiety appear. Uses caregiver as a secure base for exploration. Engages in social referencing. "Clearcut" attachment to caregiver appears.
13-18 months	Height and weight gain rapid, but not as great as in first year. Walking better coordinated. Scribbles with pencil. Builds tower of 2-3 cubes.	Experiments with objects in a trial-and-error fashion. Finds object hidden in more than one place. Actively categorizes objects during play.	Actively joins in turn- taking games, such as pat-a-cake and peekaboo. Says first words. Makes errors of underextension and overextension.	Actively joins in play with siblings. Recognizes images of self in mirrors and on videotape. Shows signs of empathy. Capable of compliance.
19-24 months	Jumps, runs, and climbs. Manipulates objects with good coordination. Builds tower of 4-5 cubes.	Solves sensorimotor problems suddenly. Finds object moved while out of sight. Active categorization of objects during play improves.	Vocabulary increases to 200 words. Combines two words, consistent grammar not yet present.	Complex emotions (shame and embarrassment) emerge. Acquires a vocabulary of emotional terms. Starts to use language to assist with emotional self regulation. Begins to tolerate caregiver absences more easily. Self- recognition well- established. Uses own name or personal pronoun to label image of self. Categorizes the self and others on the basis of ages and sex. Shows sex-typed toy choices.

Chapter 10: Emotional and Social Development in Early Childhood Page 387

Age	Physical	F DEVELOPMENT IN EA	Language	Emotional/Social
2 years	Slower gains in height and weight than in toddlerhood. Balance improves, walking becomes better coordinated. Running, jumping, hopping, throwing, and catching appear. Puts on and removes some items of clothing. Uses spoon effectively.	Make-believe becomes less dependent on realistic toys, less self-centered, and more complex. Able to take the perspective of others in simple situations. Recognition memory well developed. Aware of he difference between inner mental and outer physical events.	Vocabulary increases rapidly. Sentences follow basic word order of native language, grammatical markers are added. Shows effective conversational skills, such as turn taking and topic maintenance.	Begins to develop self- concept and self- esteem. Distinguishes intentional from unintentional acts. Pee cooperation and instrumental aggressior appear. Understands causes and consequences of basic emotions. Empathy increases. Sex-typed beliefs and behavior increase.
3-4 years	Running, jumping, hopping, throwing, and catching become better coordinated. Galloping and one-foot skipping appear. Rides tricycle. Uses scissors, draws first picture of person. Can tell the difference between writing and non- writing.	Notices transformations, reverses thinking, and has a basic understanding of causality in familiar situations. Classifies familiar objects hierarchically. Uses private speech to guide behavior when working on challenging tasks. Remembers familiar experiences in terms of scripts. Able to generalize remembered information from one situation to another. Understands that people can hold false beliefs. Aware of some meaningful features of written language. Counts small numbers of objects and grasps the cardinality principle.	Overextends grammatical rules to exceptions. Understands many culturally accepted ways of adjusting speech to fit the age, sex, and social status of speakers and listeners.	Emotional self- regulation improves. Complex emotions (shame, embarrassment guilt, envy, and pride) increase. Nonsocial activity declines and joint, interactive play increases. Instrumental aggressive déclines and hostile aggression increases. First friendships form. Distinguishes moral rules and social conventions. Preference for same sex playmates increases.
5-6 years	Body is streamlined and longer-legged with proportions similar to that of adults. First permanent tooth erupts Skipping appears. Gross motor skills increase in speed and endurance. Ties shoes, draws more elaborate pictures, writes name. Able to discriminate more fine-grained visual forms, such as letters of the alphabet.	Ability to distinguish appearance from reality improves. Time spent attending to tasks increases. Recall and scripted memory improve. Understands that letters and sounds are linked in systematic ways. Counts up and down, engaging in simple addition and subtraction.	Vocabulary reaches about 14,000 words. Has mastered many complex grammatical forms.	Bases understanding of people's intentions on wider range of social cues. Ability to interpret, predict, and change others' emotions improves. Relies on language to express empathy. Has acquired many morally relevant rules and behaviors. Grasps genital basis of sex differences and shows gender constancy.

Chapter 13: Emotional and Social Development in Middle Childhood Page 495

		DEVELOPMENT IN MID		
Age	Physical	Cognitive	Language	Emotional/Social
6-8 years	Slow gains in height and weight continue until adolescent growth spurt. Gradual replacement of primary teeth by permanent teeth throughout middle childhood. Writing becomes smaller and more legible. Letter reversals decline. Organized games with rules and rough and tumble play become common.	Thought becomes more logical, as shown by the ability to pass Piagetian conservation, class inclusion, and seriation problems. Understanding of spatial concepts and ability to integrate distance, time, and speed improve. Attention becomes more focused, adaptable, and planful. Memory strategies of rehearsal and organization appear. Awareness of importance of memory strategies and psychological factors (attention, motivation) in task performance	Vocabulary continues to increase rapidly throughout childhood. Word definitions are concrete, referring to functions and appearance. Language awareness improves over middle childhood.	Self-esteem differentiates become hierarchically organized, and declines to a more realistic level Distinguishes ability, effort, and luck in attributions for success and failure. Understands that access to different information often causes people to have different perspectives. Becomes more responsible and independent. Distributive justice reasoning changes from equality to merit to benevolence. Pride and guilt are integrated with personal responsibility.
9-11 years	Adolescent growth spurt begins 2 years earlier for girls than boys. Gross motor skills of running, jumping, throwing, catching, kicking, batting, and dribbling are executed more quickly and with better coordination. Reaction time improves contributing to motor skill development. Depth cues appear in drawings.	In the proves. Logical thought remains tied to concrete situations until end of middle childhood. Piagetian tasks continue to be mastered in a step-by-step fashion. Memory strategies of rehearsal and organization become more effective. Memory strategy of elaboration appears. Long-term knowledge base grows larger and becomes better organized. Self- regulation of cognitive performance improves.	Word definitions emphasize synonyms and categorical relations. Understanding of complex grammatical forms improves. Grasps double meanings of words, as reflected in comprehension of metaphors and humor. Adapts messages to the needs of listeners in complex communicative situations. Conversational strategies become more refined.	Self-concept includes personality traits and social comparisons. Self-esteem tends to rise. Recognizes that individuals can experience more than one emotion at a time. Emotional self- regulation includes cognitive strategies. Can "step in another's shoes" and view the self from that person's perspective. Later, can view the relationship between self and other from the perspective of a third, impartial party. Appreciates the linkage between moral rules and social conventions. Peer groups emerge. Friendships are defined by mutual trust. Academic subjects and personality traits become sex stereotyped, but children (especially girls) view the capacities of males and females more flexibly.

Chapter 16: Emotional and Social Development in Adolescence

Page 605

	MILESTONES O	F DEVELOPMENT IN	ADOLESCENCE	
Age	Physical	Cognitive	Language	Emotional/Social
Age Early adolescence 11-14 years				Emotional/Social Moodiness and parent-child conflict increase. Spends less time with parents and siblings. Spends more time with peers. Friendships are defined by intimacy and loyalty. Peer groups become organized around cliques. Crowds form as
Middle adolescence	If a girl, completes	Evaluates vocational options in terms of interests. Is likely to show	situation.	interest in the opposite sex increases Peer pressure to conform increases. Combines features of
14-18 years	growth spurt. If a boy, reaches peak and then completes growth spurt. If a boy, voice deepens. If a boy, adds muscle while body fat declines. If a boy, starts to ejaculate seminal fluid. May have had sexual intercourse. If a boy, motor performance increases dramatically.	formal operational reasoning on familiar tasks. Long-term knowledge base continues to expand. Develops more complex rules for solving problems. Becomes less self- conscious and self- focused. Becomes better at every day planning and decision making. Evaluates vocational options in terms of interests, abilities and values.	interpret adult literary works.	the self into an organized self- concept. Self-esteem differentiates further. Self-esteem tends to rise. Is likely to be searching for an identity. Is likely to engage in societal perspective- taking. Is likely to have a conventional moral orientation. Has probably started dating.
Late adolescence 18-21 years	If a boy, gains in motor performance continue.	Narrows vocational options and settles on a specific career.		Is likely to be identity achieved. May develop a postconventional moral orientation. Is likely to move away from home.

Back to Schedule of Meetings


Shelton New Parent Support Program

Organization and Study Skills

Prioritizing



Sequencing



Pre-Planning



Montessori Parenting

Goal The Importance of Parenting

I. Warm Up Exercise

Where are you in birth order in your family? What did you like/what would you change in your home?

II. Successful Homes – Where Parents Parent

- A. Assume authority
- B. Communicate rules
- C. Have consistent, appropriate consequences
- D. RESULT \Rightarrow INDEPENDENT COPING CHILDREN

III. Montessori Philosophy

The child is interested in the process, the adult in the end result.

IV. The Montessori Home

- A. Prepared environment (for child of differing ages)
- B. Observation of the child
- C. Writing, listening (focus on the child)
- D. Fostering independence
- E. Schedules
- F. Building home guidelines
- G. Rules of respect for all

Discussion Group I Design of home (activity in each room)

Discussion Group II Rules of Respect

* * * * * * * * * * *

Homework:

- One (1) short observation of child each day: eating, playing, interacting with others, etc.
- · Watch video tape

SYSTEMS OF TRAINING AN OUTLINE OF TWO SYSTEMS

MONTESSORI PHILOSOPHY

I. Structure

There must be a structure appropriate to the age-level of the children in the class with freedoms and limits clearly defined.

- A. Prepared Environment
- B. Rules of the Room (All based on consideration of others.)

II. Imitation

The teacher is an example. She must follow the room rules and use the manners she teaches to the children.

III. Direct Teaching

Grace and courtesy lessons. Part of the curriculum includes the following presentations:

A. Exercises in opening and shutting doors, cupboards, windows, boxes, drawers, bottle tops.

B. Social Relations - shaking hands. Greeting a visitor. Offering something to someone. Inviting someone to do something. Making way for someone to pass. Asking someone's pardon. Walking in front of another person. Watching another work. Interrùpting another person. Asking for something. Asking to do something. Sitting on a chair. Rising from a chair. Eating properly. Serving juice.

IV. Work

Through meaningful satisfying work the child is occupied in challenging endeavors and time is spent in a positive way. The time for or the need to use negative behavior is lessened or gone. The child becomes "normalized."

SHEDD PHILOSOPHY

I. Structure

Every situation should be as structured as possible for success. There should be a reliable structure in the home and school. Children should know their limits and the result of the violation of these limits.

- A. Home Duties
- B. Homework Time
- C. Class Schedule
- D. New Situations

II. Imitation

The adult must present a mature, rational role model if the child is to develop like behavior.

III.Direct Teaching

Concepts must be presented clearly and concisely. Stories, fables, etc., that illustrate these concepts should be discussed. Role playing of various situations is important to help the child practice mature behavior. The socially accepted value is always given strong positive reinforcement.

IV. <u>Work</u>

Good work and social habits must be taught to children and insisted upon. A teacher should never take less than a child's best. Through success in his work a child's self-concept is enhanced.

V. Independence

The teacher never does anything for a child he can do for himself. She fosters independence which enhances a child's self-concept. She allows children to settle their own differences if they can, and helps them to do it if they need her guidance.

VI. <u>Correction is Specific</u>

If he abuses materials in the class, he is shown how to use it properly. It is explained why we care for our materials. If he continues to abuse the material, he is calmly told he may not use it unless he can do so properly.

Other examples:

Running - go back and walk.

Loud and disruptive - quiet chair to gain voice and body control.

V. Independence

All children should be trained to be responsible for themselves. School is their job, as the parents each have their own. He should fulfill his own duties and not rely on others to do for him. A parent who does for a child what he can do for himself weakens the child.

VI. <u>Correction is Specific</u>

It is also as consistent as humanly possible and reliable. If a certain rule of home or class is broken there is a certain reaction. It is the same and always takes place. The corrector is objective but firm. The critical factor is that the teacher or parent must assume the authority to correct. Techniques: Isolation Removal of Privilege Repetitive Behavior Behavior Modification

Analysis of Home Space



🛰 Living Room

II chairs appropriate for child's size

II book holder with children's books



Family Room

- II comfortable furniture appropriate to family sizes
- II games in cabinet
- II toys in cabinet
- II books in basket

Kitchen

- II cabinet for child's toys
- II table & chairs child size
- II glasses, dishes appropriate for size and age of child



Bedroom

- II low rack for hanging child size hangers
- II holder for shoes
- II limited number of toys on shelves
- I book shelf
- II music



- II area for child's equipment labeled with name
- II hooks, holders to organize equipment



OBSERVATIONS

	Above Average	Average	Below Average	Low
Motor Skills			Threndye	
Walking				
Judging Space				
Running				
Jumping				
Hopping				
Skipping				
Language				
Vocabulary				
Use of Sentences				
Conversation				
Describing an Event				
Speech				
Articulation				
Fluency				
Voice				
Attention				
To spoken information				
To games				
To books				
Το ΤV				
Social Skills				
Cooperation with adults				
Cooperation with other children				
Consideration				
Kindness				
Service				

Schedules

(Creation of the second	Serve Us
Morning	
	Rise & Shine
8:35 a.m.	School Bell Rings
Afternoon	
LS 3:10/	School Dismissal
UE 3:35 p.m.	
Activities	
Homework	
Evening & Bedtime	
8:00 p.m.	Sweet Dreams
0.00 p.m.	Sweet Dreums

Back to Schedule of Meetings

Shelton New Parent Support Program

Shelton Study Skills Curriculum Parent Information Packet

Foundations of the Shelton Organization System

- Go Folder (through 5th grade)
- Binder (1st 12th grades)
- Nine Weeks folder (at the end of the grading period, 5th- 8th grades)
- Tub file $(6^{th} 12^{th} \text{ grades})$
- Laptop computers (6th 12th grades)

Goals of the Go Folder

- $\sqrt{\text{Provide the student with a place for papers they take home}}$
- $\sqrt{\text{Provide communication between the school and the parent}}$
- $\sqrt{\text{Provide an organizational system for the student}}$

Goals of the Binder System

 $\sqrt{\text{Provide the student with a place for every paper}}$

- $\sqrt{Provide}$ communication between the school and the parent
- \sqrt{Expand} and reinforce an organizational system for the student

Goals of the Tub File

- $\sqrt{\text{Clean out the nine-weeks folder}}$
- $\sqrt{\text{Continue to expand and reinforce an organizational system for the student}}$
- $\sqrt{\text{Prepare the student for exams}}$

Goals of the Tub File

 $\sqrt{\text{Clean out the nine weeks folder}}$

- $\sqrt{\text{Continue to expand and reinforce an organizational system for the student}}$
- $\sqrt{\text{Prepare the student for exams}}$

Goals of the Laptop Computer

- $\sqrt{Provide further communication between students and teachers}$
- $\sqrt{\text{Access resources on the internet}}$
- $\sqrt{\text{Enhance the learning environment}}$
- $\sqrt{\text{Provide assistive technology}}$
- $\sqrt{\text{Provide organizational tools}}$

 $\sqrt{\text{Provide alternative ways to create, complete, and turn in assignments}}$

Locker Management Goal

✓ Provide the student with a system for book storage and retrieval

<u>Method</u>

- ✓ Inserted shelves for additional surface space
- ✓ Lid organizer to hold books upright
- ✓ Magnets to hold notes

Shelton Study Skills Parent Information Packet 2020, page 1

Daily Schedule

Monday/ homework time	
3:00 PM	7:00 PM
4:00 PM	8:00 PM
5:00 PM	9:00 PM
6:00 PM	10:00 PM
Tuesday/ homework time	
3:00 PM	7:00 PM
4:00 PM	8:00 PM
5:00 PM	9:00 PM
6:00 PM	10:00 PM
Wednesday/ homework time	
3:00 PM	7:00 PM
4:00 PM	8:00 PM
5:00 PM	9:00 PM
6:00 PM	10:00 PM
Thursday/ homework time	
3:00 PM	7:00 PM
4:00 PM	8:00 PM
5:00 PM	9:00 PM
6:00 PM	10:00 PM
Friday/ homework time	
3:00 PM	7:00 PM
4:00 PM	8:00 PM
5:00 PM	9:00 PM
6:00 PM	10:00 PM

Space at home

- $\sqrt{\text{Appropriate noise level}}$
- $\sqrt{\text{Appropriate lighting}}$
- $\sqrt{\text{Writing surface}}$
- $\sqrt{\text{Limited distractions}}$
- $\sqrt{\text{Supplies available}}$
- $\sqrt{\text{Set up a consistent routine after school for homework}}$

An efficient desk

- \sqrt{M} Materials are organized and readily available.
- $\sqrt{\text{Desktop}}$ is cleaned off so work can be done.

Desk supplies

- $\sqrt{\text{Dictionary}}$
- $\sqrt{\text{Thesaurus}}$
- $\sqrt{\text{Clock}}$
- $\sqrt{\text{Calendar}}$
- √ Paper

 $\sqrt{\text{notebook}}$ $\sqrt{\text{graph paper}}$ $\sqrt{\text{printer}}$

Study Skills Tool Box Contents

- Pencils (colored and #2)
- Pens (blue, black, red, and green)
- Colored markers
- o Sharpie
- Highlighters (multiple colors)
- o Large eraser
- o Post-it pads (large and small)
- o Page flags
- o Paper clips
- o Book Mark
- Index cards (two colors of 3 X 5)
- o Glue stick
- o Tape
- o Stapler & staples

- o Staple remover
- o Scissors
- Three hole punch
- Small pencil sharpener (with reservoir)
- Reinforcement labels
- o Rubber bands
- o Ruler

Coordination of Study Skills

Listening Direct for details	At Home Homework
Direct for details	
Indian of four and and and	Up-date calendar
Indirect for overview	File all papers
	Do in class order
Class participation	Reading textbooks
Appropriate interaction	Flags
Follow procedures	SQ5R
Netztel	~ ~ ~ ~ ~
Notetaking Cornell Method	Studying for tests
Comen Method	Start early
	Set a schedule
	Stick to the schedule
	Use mnemonics
Taking tests	
Use a strategy	
Read all directions	
Check your work	
Writing papars	/ Doing projects
/ Writing papers Start e	
Start	
Stick to the	
Neatness	

SQ5R

Survey	Make sure you can identify the topic. Look at the pictures, maps, or graphs. Read the captions. Read any insets. Get the overview.
Question	What do I want to know? What does the book want me to know? What does my teacher want me to know?
Read	Small portions.
Recite	Paraphrase.
Respond	To the questions they create or are given at the start of the section/chapter.
Review	Make sure you can paraphrase the main idea of the section in your own words. Take notes. Highlight. Mark answers.
Reflect	Tie it to previously learned material.

Cornell Note Taking Guide

Title: (name of topic for the day) Date: Day of week, month and date, E.g.: Thursday, 10/26/05

Key (for abbreviations)

This column is for Key words and phrases	Key words and phrases can be written in as notes are taken, or they may be filled in later the same day.
Acts as a great study tool; this column can be turned into questions	This column can be turned into answers.
Question words should be in this column: WHO? WHAT? WHEN? WHERE? WHY? HOW?	Answers go in this column.
Handwriting	Must be able to read in three weeks.
Abbreviations	Should be encouraged, and a key should be set up in advance.
Code notes.	Students should number, star, and highlight notes as a teacher reviews the material at a later date.
Use lots of paper!	Skip lines and only write on one side of the paper, this allows for the addition of extra information at a later date.

Back to Schedule of Meetings

Shelton New Parent Support Program

DYSLEXIA

- Books on audio any novel, textbook Shelton librarians can help
- Continue reading to them to speed up the process and the child getting the information
- Worry about child getting the information. If child is reading to you, helpful suggestions would be to pat out the syllables, use word families, sound out word. If context is too difficult, read the information to them.
- Let them dictate to you, depending on age or severity be the scribe for them
- Don't feel guilty about being the scribe
- Memory board for memorization, spelling

ADHD

- Develop systems and structure
- Place for backpack
- Place for lunch
- Place for <u>anything</u>
- Uniforms out at night
- Shoes at the right place
- Backpack ready to go NO loose papers
- Breakfast already planned
- Lunch already planned packed the night before even better
- Consistent medicine establish routine and time for taking
 - Don't play around with the dosages without doctor's direction
 - Inform teachers of medication changes
 - As child gets older may need medicine to do homework address issue with doctor
- Establish a place to do homework and provide supplies needed
- Calendar at home tests, their appointments, sports review each week to plan their time
- Student notebooks know about notes to parents section; your job to find papers requiring your signature/assist your child with this. Use Google Calendar and Google Classroom.

DYSCALCULIA

- Have graph paper at home on which to work problems
- Be a scribe write problem for them goal of Shelton is for them to eventually write out the problem for themselves if at all possible
- Memory board some sort of tactile board to use when they get stuck with facts

RECEPTIVE AND EXPRESSIVE LANGUAGE DISORDER

- Talk slowly
- Not too much verbiage
- 1 or 2 directions at one time
- Have the child repeat directions to you to check for understanding
- Give the child time to get his thoughts expressed
- Don't talk for the child nor let siblings take over for the child
- Have a globe or map where they may have a visual for where they are going or have been (time and space)
- Board games language development
- Simple crossword puzzles
- Always connect language with meaning -- in the grocery store, billboards, TV advertising
- Explain jokes and riddles
- Have them sequence events explain events of a movie etc,

WRITTEN LANGUAGE DISORDER

- Depends on age and severity
 - Student can dictate to the parent (scribe)
 - Technology the key typing skills, grammar check; spell check
 - As a parent, don't change everything they have written; teacher needs to see rough drafts
 - Editing at home don't overwhelm one goal at a time

ALL LEARING DIFFERENCES

- Always inform people about your child's LD coaches, Sunday School, etc. so they are aware and don't ask your child to read or write in front of others
- No power struggles
- Let the child call the teacher and figure it out
- Provide structure and consistency at home let them know your expectations
- Continue finding strengths of the child, not academic find something
- If something is overwhelming the child, let advisor know -- child doesn't have to know you contacted advisor.
- Most students at Shelton are a combination of more than one learning difference.

Executive Function Fact Sheet

By: National Center for Learning Disabilities (NCLD)

What is Executive Function?

"Executive Function" is a term used to describe a set of mental processes that helps us connect past experience with present action. We use executive function when we perform such activities as planning, organizing, strategizing and paying attention to and remembering details.

People with executive function problems have difficulty with planning, organizing and managing time and space. They also show weakness with "working memory" (or "seeing in your mind's eye"), which is an important tool in guiding one's actions.

As with other manifestations of LD, disorders in executive function can run in families. Problems can be seen at any age but tend to be increasingly apparent as children move through the early elementary grades; the demands of completing schoolwork independently can often trigger signs that there are difficulties in this area.

How does Executive Function affect learning?

In school, at home or in the workplace, we're called on all day, every day, to self-regulate behavior. Normally, features of executive function are seen in our ability to:

- make plans
- keep track of time
- keep track of more than one thing at once
- meaningfully include past knowledge in discussions
- engage in group dynamics
- evaluate ideas
- reflect on our work
- change our minds and make mid-course and corrections while thinking, reading and writing
- finish work on time
- ask for help
- wait to speak until we're called on
- seek more information when we need it.

These skills allow us to finish our work on time, ask for help when needed, wait to speak until we're called on and seek more information.

Problems with executive function may be manifested when a person:

- has difficulty planning a project
- has trouble comprehending how much time a project will take to complete
- struggles to tell a story (verbally or in writing); has trouble communicating details in an organized, sequential manner
- has difficulty with the mental strategies involved in memorization and retrieving information from memory
- has trouble initiating activities or tasks, or generating ideas independently
- has difficulty retaining information while doing something with it; e.g., remembering a phone number while dialing.



Handy Handouts®

Free, educational handouts for teachers and parents Number 248

Executive Functions—Something to *Think* **About**

by Julie A. Daymut, M.A., CCC-SLP

Executive functions are thoughts that we carry out or "execute" as actions in order to reach a goal. Another name for executive functions is *critical-thinking skills*. Our brains control our executive functioning. Executive functions include skills such as "maintaining attention, controlling impulses, keeping free of distractions, engaging in mental planning and problem solving, maintaining flexibility, time management, setting priorities, organizing, and executing a task" (Geffner, 2007, slide 2). Difficulty with any of these abilities can cause academic problems as well as problems with everyday life tasks. Terms for such difficulties are *executive dysfunction* or *executive function disorders*.

Academic Difficulties Related to Executive Functions

Focus, attention, and memory help us to carry out executive functions. In the school setting, a child with executive-functioning problems may...not turn in assignments, miss parts of assignments, forget to take home books, forget to write down important information, not follow a logical order when completing a task, not finish work on time, not seek out needed information, have difficulty solving problems, delay initiating projects, not be able to monitor progress, not plan next steps, be unable to revise plans, not manage several tasks at a time, and more. The classroom teacher and any specialists, such as a speech-language pathologist, can work with the child to help him/her learn and use strategies to improve executive functioning.

Strategies to Help a Child Who Has Difficulty with Executive Functions


Each child is unique with his/her own strengths and challenges, and certain teaching techniques and compensatory strategies may benefit one child more so than another. Provide support and assistance as the child needs it, and let him/her be increasingly responsible for organizing his/her thoughts and actions. Acknowledge a child's attempts to initiate behaviors, complete tasks, and then self-evaluate performance. By recognizing these efforts, you are helping the child learn and grow as well as become more independent!

Below are some examples of strategies to help a child who has difficulty with executive functions.

In School:

Use timers. Help a child monitor and manage time by having timers in the classroom. Sand timers or *Time Timers* are great ways to let a child "see" how much time is left to complete an assignment, task, or test. Audio timers can beep when time is almost up (five minutes left, for example).

Display to-do lists. Write a daily outline on the board to visually show the structure of the school day. Include subjects and times (e.g., Art – 10:15-11:15).



Provide organizational tools. For example, have a child keep different colored homework folders together — *red* = due tomorrow, *yellow* = due this week, *green* = due in the future.

Encourage self-responsibility. Ask questions to a child to help him/her focus on a task. Have the child generate his/her own questions to extend what you've already asked. Ask the child to come up with a plan and follow through with it. Use a checklist to do this.



At Home:

Keep a "reminder" calendar. Mark important dates with specific times and places. You can color code the calendar (e.g., doctor's appointments are *red*, sports practices are *blue*, etc.).

Provide organized storage. Have labeled bins for keeping things in their places (e.g., *yellow* bins are for toys, *green* bins are for art supplies, *blue* bins are for sports equipment, etc.).

Give praise and feedback. For example, when your child completes an executive-function task, like pre-planning, you can say: "I like how you put your homework in your homework folder" or "I like how you made yourself a note to put your homework folder in your book bag at the end of the school day."

Help your child "think through" a problem or project. Ask questions about the problem/ project and have your child answer them. Then see if he/she can come up with questions on his/ her own. For example, you could say, "What is your science project?" "When is it due?" "What supplies do you need to make it?" Then, you could say, "What other questions do we need to answer about your science project?" Make a list of all these questions and answers together. Refer to the list as your child completes the project. Add in new questions and answers that will help complete the project as you go along.

Resource

Geffner, D. (2007). Managing executive function disorders. Retrieved from http://search.asha.org/default.aspx?q=executive function

For more Handy Handouts®, go to www.handyhandouts.com.

Helpful Products

The list of Super Duper[®] products below may be helpful when working with children who have special needs. Visit <u>www.superduperinc.com</u> and type in the <u>item name or number in our</u> <u>search engine</u>. Click the links below to see the product description.

Map It Out: Visual Tools for Thinking, Organizing, and Communicating Item #TP-18701

Webber[®] HearBuilder[™] Following Directions – Professional Edition Item #HBPE-133 Something Happens in Sequence Fun Deck[®] Item #FD-133

Webber® Problem Solving Photo Lotto Item #BGO-176

Classroom Time Timer Item #TTA-88

Webber[®] HearBuilder[™] Following Directions – Home Edition Item #HBHE-122

*Handy Handouts® are for classroom and personal use only. Any commercial use is strictly prohibited.

Back to Schedule of Meetings


Shelton New Parent Support Program

Social Values

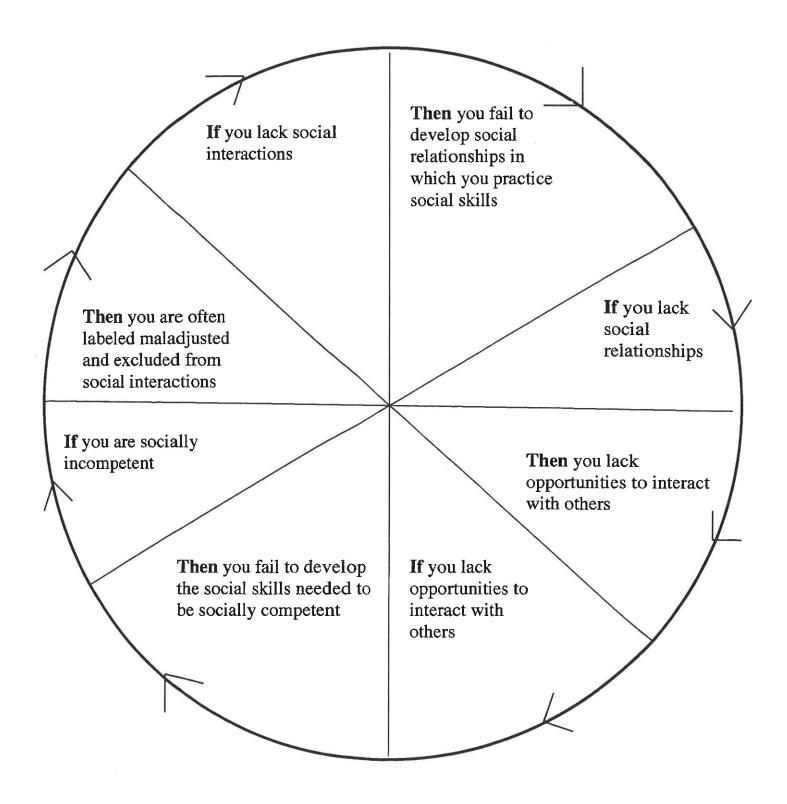
Social Skills/Choices



Ethics



A NEGATIVE CYCLE OF SOCIAL INCOMPETENCE



<u>Developmental Dysfunctions and Their Potential Impacts on Social</u> <u>Ability</u>

Area of Dysfunction	Possible Effects
Attention and inattention	Impulsive, poorly planned (or unplanned) social acts Insensitivity to feedback cues Egocentricity, trouble sharing Lack of attention to social detail Aggression (in some cases) Spatial and temporal-sequential: problems reading nonverbal feedback functions (i.e. facial expressions) Sequential: difficulty with social prediction (sequential flow in social contexts)
Memory	Problems with social learning from experience Discrete impediments (e.g., recall of names, faces, appointments)
Language	Poor use of verbal methods of "titrating" relationships Deficient verbal pragmatic strategies
Higher-order cognition	Inadequate social cognition Problems assessing attributions or engaging in moral reasoning
Production capacities	Difficulties with body image Peer ridicule of clumsiness or awkwardness

Adapted from Table 8-2, p. 281 of <u>Developmental Variation and</u> <u>Learning Disorders</u> (1999) by Melvin Levine, M.D.

What Is Choices?

- Teaching designed to improve social interactions can improve the social development of LD children.
- •
- Because LD children don't absorb this knowledge intuitively, social behaviors must be learned through direct teaching.
- An intervention program, *Choices: A Comprehensive Character Education Curriculum*, has been developed by Laure Ames and Joyce Pickering for use by The Shelton School.
- "Choices" is based on the *Social Values* program developed by Charles Shedd in 1971. Dr. Shedd studied 240 cultural value systems and identified a basic set of values that are similar across cultures.
- Dr. Shedd stressed the "universality of moral codes and... their necessity" and believed a child is an "infinitely malleable tabula rasa who depends on experience and social learning for solving human tasks. These tasks must be solved within a framework of values so that personal and social integrity can be maintained."
- "Choices" is a structured, multisensory program taught daily for 30 minutes to grades 1 through 8 over the academic year.
- "Choices" incorporates the salient features of social skills training, problem-solving techniques, affective regulation, cognitive restructuring, and behavior modification intervention models into a Structured Learning Model for teaching.
- "Schools must unabashedly teach students about such key virtues as honesty, dependability, trust, responsibility, tolerance, respect, and other commonly held values"- *Breaking Ranks: Changing an American Institution*, National Association of Secondary School Principals
- "We learn that we may know how to act"-*The Talmud*

Choices: A Comprehensive Social Values Curriculum

- I. Skills for Success
 - A. Communication Skill
 - B. Decision Making Skill (Stop-Think-Choose)
 - C. Problem Solving Skill (PACT)
- II. Responsibility
 - A. At School
 - 1. Why We Go To School
 - 2. School Behaviors
 - a. Behaviors for Success (Appropriate)
 - b. Daydreaming (Inappropriate)
 - c. Bullying (Inappropriate)
 - d. Showing Off (Inappropriate)
 - e. Dishonesty (Inappropriate)
 - B. At Home
 - 1. Taking Care of Yourself
 - 2. Taking Care of People and Possessions
 - 3. Habits
- III. Self-Discipline
 - A. Courage
 - **B.** Respect
 - C. Integrity
 - D. Perseverance
 - E. Truth
 - F. Attitude
- IV. Self-Control
 - A. Prudence
 - B. Communicating Feelings
 - C. Assertiveness, Not Aggressiveness
 - D. Handling Stress
- V. Consideration for Others
 - A. Compassion
 - B. Tolerance
 - C. Cooperation
 - D. Manners
- VI. Social Competence
 - A. Review Communication, Decision Making, Problem Solving
 - B. Making Friends
 - C. Keeping Friends
 - D. You and Others
- VII. Destiny
 - A. Concept of Destiny
 - B. Defining Your Direction

A Four-Step Teaching Method

1. Introduce the **concept**

2. Read the story

- Discuss vocabulary
- Analyze cause-and-effect
- Discuss questions related to the story

3. Role-playing

 Critique verbal and non-verbal communication using the Communication Checklist

4. Research activities

The Effectiveness of Choices

A longitudinal study to determine if LD children's social skills improved when taught *Choices*, a social skills intervention curriculum, is being conducted through the psychology department at Southern Methodist University under the supervision of Dr. Curt McIntyre and Dr. Laure Ames. Our initial analyses of the effectiveness of the *"Choices"* curriculum have shown increased levels of social skill, as measured by the Social Skills Rating System (Gresham and Elliot, 1990), after two years of curriculum exposure. In addition, children receiving the lowest social skill ratings by their teachers at pretesting improved significantly.

Research assessing the effectiveness of social skills interventions has not been promising. Specifically, the skills learned in the intervention setting often do not generalize to other social settings.

Three factors seem to explain the effectiveness of the Choices curriculum:

- A. Role playing allows generalization
- B. Daily reinforcement of lessons by every staff member allows generalization
- C. Longer duration of training

Back to Schedule of Meetings

Shelton New Parent Support Program

SELF-DISCIPLINE



- THINKING IT THROUGH
- STORIES/ CAUSE AND EFFECT CHART
- LET'S TALK (DISCUSSION)
- LET'S ACT (ROLE-PLAY)/ COMMUNICATION CHECKLIST
- LET'S INVESTIGATE (STORIES/VIDEO)
- REFERENCES

TIMELINE

Monday/Tuesday Wednesday/Thursday Friday/Monday Tuesday/Wednesday

Thursday/Friday

Introduction of Concept Read Story/ Cause and Effect Chart Let's Talk (Discussion) Let's Act (Role Play)/ Communication Checklist Let's Investigate (Stories/Video)

This timeline is set up for a two week presentation. Teachers may need two weeks for some sections due to a longer story, a need for more discussion, or the needs of the group. If you have any question about the time frame for a section, see the Social Skills supervisor.

THINKING IT THROUGH

Self-Discipline

- Courage
- Respect
- Integrity
- Perseverance
- Truth
- Attitude



Integrity is feeling that you are a good person with both strengths and weaknesses. You accept yourself. You say "I Am OK" or "I Am Lovable" to yourself. You say "I Can Do It" and believe that you can. Integrity is self-esteem.



"The Deer and the Hunter" Aesop Fable

The Deer was once drinking from a pool of water and admiring the noble, handsome figure his reflection made in the water. "Ah," said he, "Where can you see such noble horns as these, with such antlers! I wish I had better legs to carry such a noble crown. It is a pity they are so slim and slight." At that moment a Hunter approached and sent an arrow whistling toward him. Away ran the Deer, and soon, by the aid of his quick and nim ble legs, was nearly out of sight of the Hunter. However, he did not notice where he was going and he passed under some trees with branches growing low. His antlers caught and the Hunter had to catch up. "Alas! alas!" cried the Deer.

Moral: "We often despise what is most useful to us."



- integrity doing the right thing even if no one is watching
- <u>self-esteem</u> a feeling of personal pride and respect for yourself
- admiring to look at something and enjoy it
- noble distinguished, kingly, of high status
- <u>nimble</u> to move quickly and lightly
- <u>despise</u> to dislike something or someone greatly

UNDERSTANDING CAUSE & EFFECT Example Chart: "The Deer Hunter"

The Problem

The deer believed his antlers made him look powerful, but did not like his legs. He did not realize that his legs allowed him to be quick, but his antlers could cause him a problem.

The Cause

The antlers which the deer admired so much got caught up in the branches while he was trying to get away from a hunter.


The Effect (What Happened?)

The deer is going to be caught by the hunter.



- 1. What part of the deer's body did he dislike? Have you ever disliked something about yourself?
- 2. What part of the deer's body did he think was special? Did it turn out to help him or hurt him in the end?
- 3. We must accept ourselves just as we are. Each of us is an individual, different from anyone else. Do you think the deer learned this lesson?

DRAW A PICTURE OF THIS STORY



Teacher Grade 3 265

LET'S ACT!



- 1. John is the biggest student in third grade. Sam is one of the smallest. John thinks it is fun to tease the girls in their class when they are on the playground. Sam has gone along because he does not want John to pick on him. However, his conscience has always bothered him. One day he decides to stick up for what he believes in and tells John to stop. His teacher praises him for his integrity in doing the right thing. Have three students assume the roles of John, of Sam, and of their teacher.
- 2. Sue accidentally hurts her friend Pam's feelings one day. At lunch she made fun of the way Pam had answered a question in class. She saw immediately that she had done wrong by the hurt look on Pam's face. She apologized to her friend the minute they were alone. Pam realizes her friend did not mean to hurt her and appreciates that Sue was able to admit her mistake. Have two students assume the roles of Sue and of Pam.

$\sqrt{}$ COMMUNICATION CHECKLIST

Facial Expression

- ____Interested
- ____Good eye contact
- Uninterested

Posture/Proximity

Straight back

____Good personal distance between the two people communicating

____Inappropriate personal distance--too close or too far

Gesture

_____Uses gestures that help the listener understand

_____Inappropriate gestures that are confusing <u>or</u> uses no gestures at all

Tone of Voice

____Good feelings shown

____Confusing feelings shown

LET'S INVESTIGATE!



Teacher Directions

1. Read the following poem:

KIDS WHO ARE DIFFERENT by Digby Wolfe

Here's to the kids who are different, The kids who don't always get A's, The kids who have ears twice the size of their peers, And noses that go on for days... Here's to the kids who are different, The kids they call crazy or dumb, The kids who don't fit, with the guts and the grit, Who dance to a different drum... Here's to the kids who are different, The kids with the mischievous streak, For when they have grown, as history has shown, It's their difference that makes them unique.

Your uniqueness is what makes you special. Accept it and believe in yourself.

 Read <u>Don't Feed the Monster on Tuesday: The Children's Self-Esteem</u> <u>Book</u> by A. Moser. Have the students draw a picture of the monster in their journal. Share ideas for not allowing the monster to make them feel bad about themselves!

FURTHER REFERENCES



STORYBOOKS

- 1. Lopshire, R. <u>I Want To Be Somebody New</u>, New York: Random House, 1986.
- 2. Moser, A. Don't Feed the Monster on Tuesday: The Children's Self-Esteem Book, Kansas City, MO: Landmark Editions, 1991.
- 3. Janover, C. Josh. A Boy With Dyslexia, Burlington, VT: Waterfront Books, 1988.
- 4. Kraus. Leo The Late Bloomer.
- 5. Dram. <u>Reckless Ruby</u>.
- 6. Martin. Rough Faced Girl.
- 7. Wood. King Bidgood.
- 8. Rathmann. Ruby the Copycat.
- 9. Dr. Seuss. Horton Hears A Who.
- 10. Cosgrove. Merrily.
- 11. Blue, R. Me and Einstein. New York: Human Science Press, 1985.
- 12. Clarke, L. <u>Can't Read, Can't Write, Can't Talk Too Good</u> Either, New York: Walker, 1973.

TEACHER GUIDES:

- 13. Shapiro, L. <u>The Building Blocks of Self-Esteem</u>, King of Prussia, PA: The Center for Applied Psychology, 1993.
- 14. Pincus, D. Feeling Good About Yourself: Strategies to Guide Young People Toward More Positive, Personal Feelings. Parsippany, NJ: Good Apple, 1990.
- Kaufman and Raphael. <u>Stick Up for Yourself! Every Kid's</u> <u>Guide to Personal Power and Positive Self-Esteem</u>. Minneapolis, MN: Free Spirit Publishing, 1990.

REFERENCES:

- 16. Levine, M. Educational Care: A System for Understanding and Helping Children with Learning Problems at Home and in School. Cambridge, MA: Educators Publishing Service, 1994.
- 17. Levine, M. <u>All Kinds of Minds</u>. Cambridge, MA: Publishing Service, 1993.
- 18. Goleman, D. <u>Emotional Intelligence</u>. New York: Bantam Books, 1995.
- 19. Lavoie, R. <u>How Difficult Can This Be? The F.A.T. City</u> <u>Workshop</u> (Video). Washington, D. C.: Peter Rosen Productions/PBS Video.
- 20. Shapiro, L. <u>Sometimes I Drive My Mom Crazy But I Know</u> <u>She's Crazy About Me: A Self-Esteem Book for ADHD</u> <u>Children</u>. King of Prussia, PA: The Center for Applied Psychology.
- 21. Levinson, H. and Sanders, A. <u>The Upside Down Kids: Helping</u> <u>Dyslexic Children Understand Themselves and Their</u> <u>Disorder</u>, New York: M. Evans, 1991.
- 22. Levinson, H. and Sanders, A. <u>Turning Around the Upside</u> <u>Down Kids: Helping Kids Overcome Their Disorder</u>, New York: M. Evans, 1992.

Social Behavior

1.<u>The Friendship Factor: Helping Our Children Navigate Their Social</u> <u>World-And Why It Matters For Their Success and Happiness</u>. Kenneth Rubin. ISBN #0142001899.

2. <u>Best Friends, Worst Enemies: Understanding The Social Lives Of</u> <u>Children.</u> Michael Thompson. ISBN # 0345438094.

3. <u>No One To Play With: The Social Side Of Learning Disabilities.</u> Betty Osman. ISBN # 0878796878.

4. Jarvis Clutch-Social Spy. Mel Levine. ISBN # 0838826202.

5. <u>Developmental Variation and Learning Disorders.</u> Mel Levine. ISBN #0838819923.

6. <u>A Mind At A Time</u>. Mel Levine. ISBN# 0743202236.

7. All Kinds Of Minds. Mel Levine. ISBN# 0838820905.

8. Keeping A Head In School. Mel Levine. ISBN# 0838820697.

9. Learning Disabilities and Social Skills with Richard Lavoie: Last One Picked...First One Picked On (Video)- Lavoie (PBS 1-800-344-3337)

10. <u>Helping the Child Who Doesn't Fit In</u>. Stephen Nowicki and Marshall Duke. ISBN# 1561450251.

11. <u>Cliques: 8 Steps To Help Your Child Survive The Social Jungle</u>. Charlene Giannetti and Margaret Sagarese. ISBN# 0767906535.

Laure Ames, Ph.D. The Shelton School 972-774-1772 Back to Schedule of Meetings

Shelton New Parent Support Program

Middle School

Grades 6^{th} through 8^{th}

Social Skills



Shelton Middle School

Social Skills Topics

Middle school students have social skills lessons daily with their advisory. Resources include

- Shelton's Choices Social Skills curriculum
- <u>Scholastic's Choices magazine</u>, which includes life skills, character education, nutrition, health and fitness
- Ron Clark's The Essential 55
- Various other resources and teacher created materials

Topics vary by grade level. Some examples are:

Advisory Pledge and Charter

This is written by the students in each advisory and represents what they believe are important character traits and their goal(s) for the year as a group.

The Relationship Tight Rope

Includes problem solving, bullying, getting along with peers/family/other adults, tolerance, treating others with dignity and respect, being tolerant; internet relationship dangers; how texting/Facebook pages can harm a relationship; problem solving

Healthy You

Includes exercise, nutrition, hygiene, stress relief, drugs and alcohol, sleep, healthy relationships, human development (puberty), importance of sleep, making good choices, cause and effect

Citizenship/Giving Back to Society

Includes taking responsibility for actions; manners/etiquette; having *Spirit* – school spirit, heroes in society, meaningful ways to spend time, volunteering, community service

Understanding Learning Differences

Includes the brain, learning differences, learning styles, having empathy, understanding others

Communication

Includes responsible communication; meeting people –having a conversation; communicating safely on the internet/photos and video/texting/email; interviewing – giving and receiving information

Leadership

Includes: having integrity; leading others; acknowledging others; public speaking; evaluating famous & infamous leaders; managing; goal setting; ways kids can lead

High School Preparation (8th)

Includes: self-advocacy; knowing yourself as a learner, understanding your strengths and weaknesses and what strategies work best for you; preparing for increased responsibility and independence; goal-setting; life skills – money management

Current Events

Includes: forming an opinion and reacting to events; having intellectual conversation about what is happening in our world and our community

Other Life Skills

Includes: public speaking – giving and evaluating speeches; careers/vocations/life paths, evaluate strengths and weaknesses, personal surveys, community service

SOME SOCIAL THINKING VOCABULARY BY MICHELLE GARCIA WINNER

- **SOCIAL THINKING-** The idea that we are social thinkers everyday whether it is at home or in the classroom. We should be aware that people around us have thoughts and feelings. It includes sharing a space with others effectively and understanding the perspective and intentions of others. Although it is abstract, the vocabulary and lessons are concrete and talk about how the social world works.
- WHOLE BODY LISTENING-Idea that the whole body (eyes, ears, mouth, hands, feet, bottom, and brain) needs to be focused on the group in order to listen and show you are listening.
- **EXPECTED BEHAVIORS** -Understanding that a range of hidden rules exist in every situation and people are responsible for figuring out what those rules are and then following them. By doing so, we keep other people thinking good thoughts about us. Doing what is expected is different based on where we are and who we are with.
- **UNEXPECTED BEHAVIORS**-Failing to follow the set of rules, hidden or stated, in the environment. People who don't follow the rules are doing what is 'unexpected' and people may have "uncomfortable" or 'weird' thoughts about them.
- **THINKING WITH YOUR EYES** Your eyes are 'tools' that help you figure out your environment and what other people might be thinking about. It puts the emphasis on the students becoming good observers and to use the clues to make smart guesses about what other people might be thinking about. They are encouraged to use this information to adapt their thinking, words, and behavior. Also, if you use your eyes to look at a person, it makes them feel that you are thinking about what they are saying or doing.

YOUR BODY IS IN THE GROUP/YOUR BODY IS OUT OF THE GROUP-

When someones body is turned into the group and they look like they are working as part of the group. We notice when somebody's body is not part of the group. YOUR BRAIN IS IN THE GROUP/YOUR BRAIN IS OUT OF THE GROUP- We notice when somebody's is in the group and their brain is paying attention. We think that person is doing a really good job participating in the group. We also notice when somebody's body is in the group, but is does not appear like their brain is part. It does not appear that their brain is thinking about the same thing as the group. We say "your brain is not a part of the group".

BEING A "THINKING OF YOU " KID VERSUS A "JUST ME' KID-

These terms are used to define the difference between cooperating in a group versus just focusing on one's own needs.

- **THE THREE PARTS OF PLAY-** Play involves 3 steps: set up, play, and clean up. Many students take way to long to set up because they insist that things be a certain way. We want them to learning that it takes away from play time which is what they really want. Also, helps with cooperation.
- **SOCIAL DETECTIVE** Everyone is a social detective. We are good social detectives when we use our eyes, ears, and brains to figure out what others are planning to do next, or what they are presently doing and what they mean by what they say. We use our eyes, ears, brains to figure out people and places.
- **SMART GUESSES-** This is when we use all of our tools to figure things out and then make guesses based on what we know about the world.
- WACKY GUESSES- If we forget and don't think about what we know and see, then we just make a random guess without having any information. As we learn in school, our teachers do not expect us to make wacky guesses.
- **BIG PROBLEM / LITTLE PROBLEM-** Not all problems should get the same emotional reaction. Students use a rating scale (1-5) to help understand the range of their behavior. Big problems call for stronger emotions and help. Little problems are called 'glitches' and can be worked out if you stay flexible.
- **SUPERFLEX-** A comic superhero who helps kids overcome the challenges in different social situations that arrive across the school and home day.

FLEXIBLE THINKING - Needed to interpret verbal and nonverbal information based on different points of view or different contexts. This is the opposite of having a rigid brain, where one follows a rule all the time or cannot interpret subtle different meanings in language or expression.

Back to Schedule of Meetings

Shelton New Parent Support Program

The Shelton Ethics Curriculum

For

Grades Nine through Twelve





Shelton School & Evaluation Center 17301 Preston Road Dallas, TX 75252 972-774-1772 www.shelton.org The following concepts and terms are taken from the book, <u>How</u> <u>Good People Make Tough Choices</u> by Rushworth Kidder, Simon and Schuster, 1995

Moral Temptation: a choice between right and wrong

Front Page Test Legal Test Mom/Mentor test Stench Test

Ethical Dilemma: a choice between two rights

Four Paradigms of Ethical Dilemmas:

Truth versus Loyalty Individual versus Community Short-Term versus Long- Term Justice versus Mercy

Trilemma: "...a third way forward, a middle ground between two seemingly implacable alternatives." (p. 167)

Resolution Theories

Ends Based Thinking:

*focuses on consequences *the greater good for the greater number

Rules Based Thinking: *focuses on universal guidelines/rules *does not look at consequences

Care Based Thinking: *principle of reversibility *concept found in every major world religion Kidder's Nine Checkpoints for Ethical Decision Making

- 1. Recognize that there is a moral issue. (awareness)
- 2. Determine the actor. (Who has the responsibility to act vs. myob)
- 3. Gather the relevant facts. (We need good information to make good decisions)
- 4. Test for right versus wrong issues.
- 5. Test for right versus right paradigms.
- 6. Apply the resolution principles
- 7. Investigate the "trilemma" options.
- 8. Make the decision. (moral courage)
- 9. Revisit and reflect on the decision. (learning from our experiences)

Autobiography in Five Short Chapters By Portia Nelson

I.

I walk down the street. There is a deep hole in the sidewalk. I fall in. I am lost forever...I am helpless. It isn't my fault. It takes forever to find a way out.

II.

I walk down the same street. There is a deep hole in the sidewalk. I pretend I don't see it. I fall in again. I can't believe I am in the same place. But it isn't my fault. It still takes a long time to get out.

III.

I walk down the same street. There is a deep hole in the sidewalk. I see it is there. I still fall in...it's a habit. My eyes are open. I know where I am. It is my fault. I get out immediately.

IV.

I walk down the same street. There is a deep hole in the sidewalk. I walk around it.

V.

I walk down another street.

REFERENCES

How Good People Make Tough Choices: Solving the Dilemmas of Ethical Living. Rushworth Kidder

The Moral Intelligence of Children. Robert Coles

Character First: The Hyde School Differences. Joseph Gauld

Building Character in Schools. Kevin Ryan and Karen Bohlin

Character is Destiny: The Value of Personal Ethics in Everyday Life. Russell Gough

Emotional Intelligence. Daniel Goleman

Education for Character. Thomas Lickona

Raising Good Children. Thomas Lickona

Schools of Hope. Douglas Heath

Raising Self-Reliant Children in a Self-Indulgent World. H. Stephen Glenn

7 Strategies for Developing Capable Students. H. Stephen Glen & Michael Brock

Back to Schedule of Meetings

Shelton New Parent Support Program

SOCIAL AND EMOTIONAL PROBLEMS RELATED TO DYSLEXIA

Do emotional disorders cause dyslexia?

Research indicates that dyslexia is caused by biological factors, not emotional or family, problems. Samuel T. Orton, M.D., was one of the first researchers to describe the emotional aspects of dyslexia. According to his research, the majority of preschoolers with dyslexia are happy and well adjusted. Their emotional problems begin to develop when early reading instruction does not match their learning style. Over the years, the frustration mounts as classmates surpass the student with dyslexia in reading skills. Recent research funded by the National Institute of Health has identified many of the neurological and cognitive differences that contribute to dyslexia. The vast majority of these factors appear to be caused by genetics rather than poor parenting or childhood depression or anxiety.

Why is dyslexia discouraging and frustrating?

The frustration of children with dyslexia often centers on their inability to meet expectations. Their parents and teachers see a bright, enthusiastic child who is not learning to read and write. Time and again, children with dyslexia and their parents hear, "He's such a bright child; if only he would try harder." Ironically, no one knows exactly how hard he is trying.

For students with dyslexia, the pain of failing to meet other people's expectations is surpassed only by the inability to achieve their goals. This is particularly true of those who develop perfectionistic expectations in order to deal with their anxiety. They grow up believing that it is "terrible" to make a mistake. However, their learning disability, almost by definition means that these children will make many "careless" or "stupid" mistakes. This is extremely frustrating to them, as it makes them feel chronically inadequate.

Children with dyslexia frequently have problems with social relationships. These can be traced to the following causes:

- They may be physically and socially immature in comparison to their peers. This can lead to a poor self-image and less peer acceptance.
- Their social immaturity may make them awkward in social situations.
- Many children with dyslexia have difficulty reading social cues. They may be oblivious to the amount of personal distance necessary in social interactions or insensitive to other people's body language.
- Dyslexia often affects oral language functioning. Affected persons may have trouble finding the right words, may stammer, or may pause before answering direct questions. This puts them at a disadvantage as they enter adolescence, when language becomes more central to their relationships with peers.

My clinical observations lead me to believe that, just as someone with dyslexia has difficulty remembering the sequence of letter or words, he or she may also have difficulty remembering the order of events. For example, let us look at a normal playground interaction between two children. A child with dyslexia takes a toy that belongs to another child, who calls the child with dyslexia a name. The child with dyslexia then

Social and Emotional Problems - Page 2

hits the other child. In relating the experience, the child with dyslexia may reverse the sequence of events. He may remember that the other child called him a name, and he then took the toy and hit the other child.

This presents two major difficulties for the child with dyslexia. First, it takes him longer to learn from his mistakes. Second, if an adult witnessed the events and asks the child with dyslexia what happened, the child seems to be lying.

Unfortunately, most interactions between children involve not three events, but 15 to 20. With sequencing and memory problems, a child with dyslexia may relate a different sequence of events each time he or she tells the tale. Teachers, parents, and psychologists conclude that he or she is either psychotic or a pathological liar.

The inconsistencies of dyslexia produce serious challenges in a child's life. There is a tremendous variability in a student's individual abilities. Although everyone has strengths and weaknesses, those of the child with dyslexia are greatly exaggerated. Furthermore, their strengths and weaknesses may be closely related.

I once worked with a young adult who received a perfect score on the Graduate Record Exam in mathematics. He could do anything with numbers except remember them. The graduate students he tutored in advanced statistics or calculus had great difficulty believing that he could not remember their telephone numbers.

These great variations produce a "roller coaster" effect for students with dyslexia. At times, they can accomplish tasks far beyond the abilities of their peers. At the next moment, they can be confronted with a task that they cannot accomplish. Many people with dyslexia call this "walking into black holes." To deal with these kinds of problems, they need a thorough understanding of their learning disability. This will help them predict both success and failure. People with dyslexia also perform erratically within tasks. That is, their errors are inconsistent. For example, I once asked an adult with dyslexia to write a one hundred word essay on television violence. As one might expect, he misspelled the word *television* five times. However, he misspelled it a different way each time. This type of variation makes remediation more difficult.

Finally, the performance of people with dyslexia varies from day to day. On some days, reading may come fairly easily. However, another day, they may be barely able to write their own name. This inconsistency is extremely confusing not only to the person who has dyslexia, but also to others in his or her environment.

Few other handicapping conditions are intermittent in nature. A child in a wheelchair remains there; in fact, if on some days the child can walk, most professionals would consider it a hysterical condition. However, for the child with dyslexia, performance fluctuates. This makes it extremely difficult for the individual to learn to compensate, because he or she cannot predict the intensity of the symptoms on a given day.

What does the person with dyslexia feel?

Anxiety

Anxiety is the most frequent emotional symptom reported by adults with dyslexia. Students with dyslexia become fearful because of their constant frustration and confusion in school. These feelings are exacerbated by the inconsistencies of dyslexia. Because they may anticipate failure, entering new situations can becomes extremely anxiety provoking.

Anxiety causes human beings to avoid whatever frightens them. A person with dyslexia is no exception. However, many teachers and parents misinterpret this avoidance behavior as laziness. In fact, the hesitancy of a child with dyslexia to participate in school activities such as homework is related more to anxiety and confusion than to apathy.

Anger

Many of the emotional problems caused by dyslexia occur out of frustration with school or social situations. Social scientists have frequently observed that frustration produces anger. This can be clearly seen in many people with dyslexia.

The obvious target of the anger would be schools and teachers. However, it is also common for children with dyslexia to vent their anger on their parents. Mothers are particularly likely to feel the wrath of a child with dyslexia. Often, a child sits on his or her anger during school to the point of being extremely passive. However, once in the safe environment of home, these very powerful feelings erupt and are often directed toward the mother. Ironically, it is the child's trust of the mother that allows him or her to vent the anger. However, this becomes very frustrating and confusing to the parent who is desperately trying to help the child.

As youngsters reach adolescence, society expects them to become independent. The tension between the expectation of independence and the child's learned dependence causes great internal conflicts. Adolescents with dyslexia use their anger to break away from those people on which they feel so dependent.

Because of these factors, it may be difficult for parents to help their teenager with dyslexia. Instead, peer tutoring or a concerned young adult may be better able to intervene and help the child.

Self Image

The self-image of a child with dyslexia appears to be extremely vulnerable to frustration and anxiety. According to Erik Erikson, during the first years of school, every child must resolve the conflicts between a positive self-image and feelings of inferiority. If children succeed in school, they will develop positive feelings about themselves and believe that they can succeed in life.

If children meet failure and frustration, they learn that they are inferior to others, and that their effort makes very little difference. Instead of feeling powerful and productive, they learn that their environment controls them. They feel powerless and incompetent.

Researchers have learned that when typical learners succeed, they credit their own efforts for their success. When they fail, they tell themselves to try harder. However, when learners with dyslexia succeed, they are likely to attribute their success to luck. When they fail, they simply see themselves as stupid.

Research also suggests that these feelings of inferiority develop by the age of ten. After this age, it becomes extremely difficult to help the child develop a positive self-image. This is a powerful argument for early intervention.

Depression

Depression is also a frequent complication in dyslexia. Although most people with dyslexia are not depressed, children with this kind of learning disability are at higher risk for intense feelings of sorrow and pain. Perhaps because of their low self-esteem, people with dyslexia are afraid to turn their anger toward their environment and instead turn it toward themselves.

However, depressed children and adolescents often have different symptoms than do depressed adults. The depressed child is unlikely to be lethargic or to talk about feeling sad. Instead he or she may become more active or misbehave to cover up the painful feelings. In the case of masked depression, the child may not seem obviously unhappy. However, both children and adults who are depressed tend to have three similar characteristics:

- First, they tend to have negative thoughts about themselves, that is, a negative self-image.
- Second, they tend to view the world negatively. They are less likely to enjoy the positive experiences in life. This makes it difficult for them to have fun.
- Finally, most depressed youngsters have great trouble imagining anything positive about the future. The depressed child with dyslexia not only experiences great pain in his present experiences, but also foresees a life of continuing failure.

Family Problems

Like any handicapping condition, dyslexia has a tremendous impact on the child's family. However, because dyslexia is an invisible handicap, these effects are often overlooked.

Dyslexia affects the family in a variety of ways. One of the most obvious is sibling rivalry. Children without dyslexia often feel jealous of the child with dyslexia, who gets the majority of the parents' attention, time, and money. Ironically, the child with dyslexia does not want this attention. This increases the chances that he or she will act negatively toward the achieving children in the family.

Specific developmental dyslexia runs in families. This means that one or both of the child's parents may have had similar school problems. When faced with a child who is having school problems, parents with dyslexia may react in one of two ways. They may deny the existence of dyslexia and believe if the child would just buckle down, he or she could succeed. Or, the parents may relive their failures and frustrations through their child's school experience. This brings back powerful and terrifying emotions, which can interfere with the adult's parenting skills.

How can parents and teachers help?

During the past 25 years, I have interviewed many adults with dyslexia. Some have learned to deal successfully with their learning problems, while others have not. My experiences suggest that in addition to factors such as intelligence and socio-economic status, other things affect a child's chance for success when he or she has dyslexia.

Children are more successful when early in their lives someone has been extremely supportive and encouraging, and when they have found an area in which they can succeed. Finally, successful people with dyslexia appear to have developed a commitment to helping others.

Both teachers and parents also need to offer consistent, ongoing encouragement and support:

- Listen to children's feelings. Anxiety, anger and depression are daily companions for children with dyslexia. However, their language problems often make it difficult for them to express their feelings. Therefore, adults must help them learn to talk about their feelings.
- Reward effort, not just "the product." For students with dyslexia, grades should be less important than progress.
- When confronting unacceptable behavior, do not inadvertently discourage the child with dyslexia. Words such as "lazy" or "incorrigible" can seriously damage the child's self-image.
- Finally, it is important to help students set realistic goals for themselves. Most students with dyslexia set perfectionistic and unattainable goals. By helping the

Social and Emotional Problems - Page 5

child set an attainable goal, teachers can change the cycle of failure.

Even more important, the child needs to recognize and rejoice in his or her successes. To do so, he or she needs to achieve success in some area of life. In some cases, strengths are obvious, and self-esteem has been salvaged by prowess in athletics, art, or mechanics. However, the strengths of someone with dyslexia are often more subtle and less obvious. Parents and teachers need to find ways to relate the child's interests to the demands of real life.

Finally, many successful adults with dyslexia deal with their own pain by reaching out to others. They may do volunteer work for charities or churches, or choose vocations that require empathy and a social conscience. These experiences help people with dyslexia feel more positive about themselves and deal more effectively with their pain and frustration.

Many opportunities exist in our schools, homes, and churches for people with dyslexia to help others. One important area is peer tutoring. If students with dyslexia do well in math or science, they can be asked to tutor a classmate who is struggling.

Perhaps that student can reciprocate as a reader for the student with dyslexia. Tutoring younger children, especially those with dyslexia, can be a positive experience for everyone involved.

Helping children with dyslexia feel better about themselves and deal effectively with their feelings is a complex task.

First, caring adults must understand the cognitive and affective problems caused by dyslexia. Then they must design strategies that will help children with dyslexia, like every other child, to find joy and success in academics and personal relationships.

About the Author:

Dr. Michael Ryan is a psychologist with a private practice in Grand Rapids, MI. He specializes in working with people with learning disabilities. A dyslexic himself, Dr. Ryan is a past president of the Michigan Branch of the International Dyslexia Association (IDA) and a former national vice president of IDA

"promoting literacy through research, education and advocacy" TM

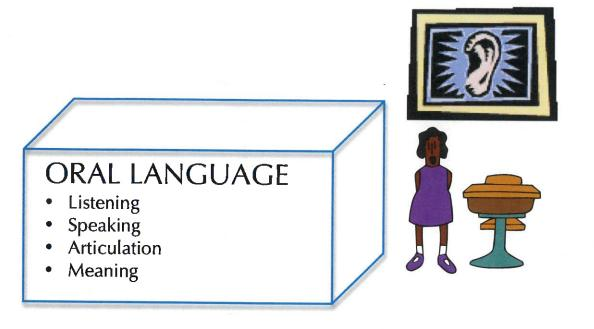
The International Dyslexia Association - 40 York Road - Fourth Floor - Baltimore - MD - 21204 Tel: 410-296-0232 - Fax: 410-321-5069 - E-mail: <u>info@interdys.org</u> - Website: <u>http://www.interdys.org</u>

©Copyright 2004, The International Dyslexia Association (IDA). IDA encourages the reproduction and distribution of this fact sheet. If portions of the text are cited, appropriate reference must be made. Fact sheets may not be reprinted for the purpose of resale.

Back to Schedule of Meetings

Shelton New Parent Support Program

Oral and Written Language





WRITTEN LANGUAGE

- Language Therapy
 - o Reading, Writing, Spelling
- Reading Enrichment
 - English

•

o Grammar, Composition, Literature

American Speech-Language-Hearing Association

What Is Language? What Is Speech?

[en Español]

Kelly's 4-year-old son, Tommy, has speech and language problems. Friends and family have a hard time understanding what he is saying. He speaks softly, and his sounds are not clear.

Jane had a stroke. She can only speak in one- to two-word sentences and cannot explain what she needs and wants. She also has trouble following simple directions.



Language is different from speech.

Language is made up of socially shared rules that include the following:

- What words mean (e.g., "star" can refer to a bright object in the night sky or a celebrity)
- How to make new words (e.g., friend, friendly, unfriendly)
- How to put words together (e.g., "Peg walked to the new store" rather than "Peg walk store new")
- What word combinations are best in what situations ("Would you mind moving your foot?" could quickly change to "Get off my foot, please!" if the first request did not produce results)

Speech is the verbal means of communicating. Speech consists of the following:

Articulation

How speech sounds are made (e.g., children must learn how to produce the "r" sound in order to say "rabbit" instead of "wabbit").

Voice

Use of the vocal folds and breathing to produce sound (e.g., the voice can be abused from overuse or misuse and can lead to hoarseness or loss of voice).

Fluency

The rhythm of speech (e.g., hesitations or stuttering can affect fluency).

When a person has trouble understanding others (receptive language), or sharing thoughts, ideas, and feelings completely (expressive language), then he or she has a language disorder.

When a person is unable to produce speech sounds correctly or fluently, or has problems with his or her voice, then he or she has a speech disorder.

In our example, Tommy has a speech disorder that makes him hard to understand. If his lips, tongue, and mouth are not moved at the right time, then what he says will not sound right. Children who stutter, and people whose voices sound hoarse or nasal have speech problems as well.

Jane has a receptive and expressive language disorder. She does not have a good understanding of the meaning of words and how and when to use them. Because of this, she has trouble following directions and speaking in long sentences. Many others, including adults with aphasia and children with learning disabilities, have language problems.

Language and speech disorders can exist together or by themselves. The problem can be mild or severe. In any case, a comprehensive evaluation by a **speech-language pathologist** (SLP) certified by the American Speech-Language-Hearing Association (ASHA) is the first step to improving language and speech problems.

If you have concerns about a loved one's speech and/or language, visit ASHA's Find a Professional.

©1997-2013 American Speech-Language-Hearing Association

The Speech and Language Glossary

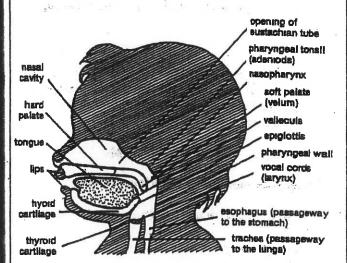
by Leslie S. McColgin

What is Speech?

The term "speech" is used to refer to the actual physical aspects of communicating a message. There are three major aspects of speech:

1. Articulation

Articulation refers to the actual physical production of sounds in speech. Speech requires air to pass from the lungs through the *larynx* or voice box, causing the *vocal cords* to vibrate. The sound is then altered by the *palate*, tongue, lips, and testh.



These structures can:

- Block and then "explode" the air stream, as in "p"
- Make the air stream be narrowed and directed against the teeth or palate, but not completely blocked off, as in "s" or "f"
- Allow part of the air stream to flow through the nose, as in "m"
- Alter the air stream by the size and shape of the oral cavity, depending on the exact position of the tongue, as in vowel sounds. These structures which can interrupt the flow of air, or change the oral cavity are called *orticulators* (lips, jaw, soft palate, tongue, and pharynx).

2. Voice

As mentioned above, the air stream passes through the larynx or voice box, causing the vocal cords to vibrate. The size and shape of a person's vocal cords, along with the size and shape of the mouth influence a person's voice. Voice is the sound produced by the vibration of the vocal folds. There are several aspects of voice:

- Loudness
- Quality (hoarse, weak, strident, husky, breathy)
- Resonance (vibration of air in the throat and nesel cavities during speech)

3. Financy or rhythm

Language generally flows out in speech in an appropriate rhythm, with pauses and stress in the right places to express meaning. Financy is how smoothly sounds, words, and phrases flow together during speaking.

What is Language?

Language is an organized set of symbols that are used to communicate thoughts and feelings. A symbol is a sign that stands for or represents something else. For example, the word "dog" is a symbol used to represent a specific kind of animal. These symbols are combined according to the rules that govern language. Symbols can be gestures, as in sign language. Or they can be written, as in use of the alphabet for writing words and reading. Sounds can also be used as symbols. This article will be concerned with oral, or spoken, language.

Language always has some kind of form. Language also has content and use. Form refers to how we say something, or our choice of symbols. Content refers to what we say, or the meaning of our message. Use refers to why we say something, or the purpose of our message. When a child's language skills are evaluated, the evaluator observes and describes the child's form, content, and use of language.

1. Language form

Language form has several levels: the choice of sounds to use; the choice of words and word forms to use; and the choice of word order to use. When evaluating the child's form, the evaluator looks at two aspects;

> • Phonology. Phonology refers to the sound system of the language. Every language in

the world has its own sound system, although most languages share many of the same sounds.

These sounds make a difference in meaning. For example, "pat" means something different from "bat." In English, "p" and "b" are two different meaningful sounds. Sounds are combined according to rules for any given language, and the sounds are divided into certain classes. For example, the sounds "p," "b," "t," "d," "k," and "g" are called *stops* because the air stream from the lungs is completely stopped by the tongue or lips, and then released. The sounds "m," "n," and "ng" are called *nasals* because the soft palate allows some of the air stream to enter the nose.

• Morphology. Morphology refers to the child's choice of word forms and word endings to express a thought. The young child learns to express various morphological forms in speech, such as be verbs (am, 18, are, was, and were), negative words (such as can't and don't), prepositions (such as in, on, and at), plurals, past tense verb forms, etc.

• Syntax. Syntax refers to the order that words are put in a sentence. For example, if we want to express the thought of a boy who kicked a ball, we don't say, "The ball kicked the boy." Instead, we say, "The boy kicked the ball." The English language has rules for the order we use to express our ideas with words. Of course, a child cannot tell you the rule itself. But the child uses these rules every time words are combined in a sentence to express a thought. The child learns that using correct forms is the most effective way of getting a meaning across.

2. Language content

Language content refers to the meaning that the child can understand and express. To the child, meaning is of the utmost importance.

The content that the child expresses may belong to the different categories including:

- Existence-Refers to existence of an object
- Nonexistence disappearance -Refers to nonexistence or disappearance of an object
- Recurrence-Refers to reappearance of an object or event

- Denial-Refers to negation of identity, state, or event
- Possession—Refers to ownership by different persons
- · Action-Refers to movement
- Locative state-Refers to the location of a person or object
- Quantity—Refers to numbers of people or objects
- Time-Refers to the passage of time
- Causality—Refers to cause-and-effect relationships
- Mood—Refers to the attitude of the speaker

The term *semantics* refers to the child's meaning or content. Semantic ability refers to the child's ability to choose words and combine them in such a way as to express the child's intended meaning.

3. Use

This refers to the reason or purpose for talking. The uses of communication are sometimes called language functions. The following is a list of common language functions, or uses:

Function	Example
Requesting an object "	"Gimme milk."
Requesting an action	"Come here" "Mamal"
Sharing thoughts and feelings	"I love you."
Expressing one's personality or asserting one's self	"I'm a big boy."
Requesting information	"What that?" "Tell me how to fix it."
Exercising the imagination	"You be the daddy and Fil be the mommy."
Relating information to a listener	"Guess what we did at school today? We saw this really neat movie about dinosaura."
Children are able to do many of these functions without using words. For example, a baby may	

without using words. For example, a baby may hold up an empty milk glass and grunt to indicate more milk. However, it is vital that children learn to use words effectively to accomplish these language functions or uses. What is receptive and expressive language? Receptive language refers to the skills involved in understanding language. These skills include:

- The ability to hear differences in sounds (phonology), as in understanding that "pew" and "pot" mean two different things.
- Being able to remember what is heard, as in being able to repeat a series of words or follow two, three, or four-part directions.
- Understanding vocabulary and concept words (semantics).
- Understanding different grammatical forms (morphology and syntax) such as understanding that "cat" and "cats" mean two different things.

Receptive language also affects language use. For example, the child may have trouble understanding question forms or certain concept words. This causes the child to respond inappropriately to a question, or have trouble staying on the topic of conversation.

Expressive language refers to the skills of being precise, complete and clear when expressing thoughts and feelings, answering questions, relating events, and carrying on a conversation. These skills include:

- Being able to use the sound system (phonology).
- Choosing word forms and word order appropriately (morphology and syntax).
- Choosing the best words to express a thought (semantics).
- · Using a wide variety of language functions.

Vocabulary

Articulation-The production of speech sounds,

Articulators—The lips, lower jaw, soft palate, tongue, and larynx which produce meaningful sound by restricting the flow of air.

Consonants-The sounds made by stopping or restricting the outgoing breath.

Content-The aspect of language concerned with meaning.

Expressive language —Includes the skills involved in communicating one's thoughts and feelings to others.

Fluency-The smooth, meaningful flow of speech.

Form-The aspect of language concerned with how we say something, how we choose and combine symbols according to the rules of language.

Morphology-How words are formed and used to convey a message.

Nasals-The sounds "m," "n," and "ng"; made by allowing passage of air through the nose rather than the mouth.

Phonology-How the sounds within a language are combined to convey meaning.

Receptive language-Includes the skills involved in understanding language.

Resonance-The vibration of air in the throat and nasal cavities during speech.

Semantics-The aspect of language concerned with meaning or content.

Stops-The sounds "p," "b," "t," "d," "k," and "g"; made by blocking the air pressure in the mouth and then suddenly releasing it.

Symbol-A sign that represents a person, thing, action, quality, idea, or feeling.

Syntax-How words are put together in a sentence to convey meaning.

Use—The aspect of language concerned with the purpose of our message as we relate to other people.

Vowels-The sounds associated with the letters "a," "e," "i," "o," "u," and "y"; made by allowing air to pass through the nose or mouth without friction or stoppage.

Refer to:

2.1 Language Development 2.2 Speech Development

Disorders of Speech and Language

by Leslie S. McColgin

If your child has been scheduled for a speech and language evaluation, the child may have a speech and language *disorder* or delay. This article will describe some of the types of disorders. When your child has a speech and language *evaluation*, the evaluator will look for these signs of a particular problem:

1. Disorders of Language Form

A child may fall behind other children in phonological (speech sound) development or understanding and use of grammar. These two problems—phonology and grammar—often occur together, since they are both aspects of language form. Children with these problems frequently omit word endings. They often do not develop forms such as plurals, past tense verbs, complex verb forms, or other grammar forms at the age that most other children do.

The child with phonological problems often shows some kind of speech pattern. Some of the most common are omitting the last sound in a word (as in "how" for "house"), substituting one sound for another (as in "pork" for "fork" or "toup" for "soup") and omitting one sound from a *consonant blend* (as in "nake" for "snake"). The evaluator tries to discover the child's patterns so that therapy can correct the whole pattern, rather than just a few individual sounds that are in error.

The evaluator is also concerned with whether the child's speech is clear or *intelligible*. How well is the child's speech understood by others? Often the child's speech is more understandable to the family than to friends or strangers. Sometimes it's hard to tell. Many people often act as if they understand a young child, even when they don't. Notice how often your child has to repeat words or phrases when talking with a person outside the family. A child's speech is described as unintelligible when other people almost always misunderstand the child.

2. Disorders of Language Content

A child who has difficulty understanding words or choosing words to express ideas usually has a content problem. The young toddler who is still not talking is one example. This child may even show the ability to understand words and sentences as well as other children the same age. But the child is not using words to express meaning. Some children who do talk may substitute one word for another word with a similar meaning, or for a word that sounds similar. They may use vocabulary more typical of a younger child. They may repeat words or syllables. A common problem is found in children who have difficulty understanding or using concept words. These are words that describe:

- Position (such as in, at, under)
- Time (when, first, before, later)
- Quality (big, hot, pretty)
- · Quantity (more, some, none, one, two, etc.)

These children often have difficulty with both language form and content, since they are struggling to chose the right words to express their meaning. These children may also be unsuccessful in the area of language use. They may have difficulty understanding questions or conversation directed toward them, and may respond incorrectly or inappropriately.

3. Disorders of Language Use

The child with disordered language use does not use language for the variety of purposes and in the variety of situations available. The child may rely on non-verbal or limited means of communicating. A child who is developmentally delayed, physically handicapped, or mentally retarded may not be given as many opportunities to develop language as other children. The family may not expect the child to use words to ask questions or to express thoughts and feelings.

In fact, one of the most striking features of many language delayed children—not just those with mental retardation—is that they rarely ask questions. In their conversations with adults and other children, they generally answer questions. They do not seem to take turns in a conversation. They let the adults do most of the talking. In contrast, children without language problems show much more balance in answering and asking questions. They are able to take turns in a conversation more easily.

4. Articulation Disorders

Sometimes a child does not make speech sounds correctly due to incorrect placement or movement of the articulator muscles (lips, tongue, velum, pharynx). This may be caused by a physical problem interfering with speech production, such as impaired muscle ability, a short tongue length or cleft palate. An oral examination should tell the evaluator if the child's errors on speech sounds are due to a muscular or structural problem.

The evaluator assesses the strength and use of the muscles in the lips, tongue and jaw, and observes the child's swallowing pattern. If the child has an immature swallowing pattern, it can interfere with the normal alignment of the teeth. The child might have an overbite ("buck teeth") or an open bite (a space between the upper and lower front teeth). Children with these problems are sometimes referred to an orthodontist (dentist who straightens teeth).

5. Voice Disorders

The most common voice problem in children is vocal nodules. These are hard calluses that develop on the vocal cords. They cause the child's voice to be hoarse or sometimes weak and breathy if they are very large. They are sometimes called "screamer's nodules" since they are caused by vocal abuse such as screaming, talking at the wrong pitch, frequent coughing or throat clearing, or even constant loud talking. This kind of abuse of the vocal cords can also lead to pobps (soft, fluid-filled growths) or contact ulcers (ulcers on the vocal cords).

The child with a voice problem should always be seen by an ear, nose, and throat doctor. Any hoarseness or vocal strain that lasts for more than two weeks should be investigated by an ear, nose, and throat doctor. The ear, nose, and throat doctor may suggest a speech evaluation by a speech and language clinician. The evaluation will consist of:

- Listening to the child talk.
- Seeing how long the child can make a sound (say "ah-h-h-h" as long as you can).
- Determining the child's pitch range and typical pitch.
- Exploring what kinds of vocal abuse the child is engaging in and how frequently.

6. Rhythm or Fluency Disorders Children who have difficulty saying sounds, words, and phrases in a smooth flow may have a *fluency* disorder. One such disorder is stuttering. A child of any age can be brought in for a speech evaluation if the parents think the child is stuttering. It is true that many children outgrow stuttering. But it is also true that the most effective time to help children with a stuttering problem is in the preschool years.

In the evaluation, the speech and language clinician will want to observe whether the following behaviors occur in the child's speech:

- Repetitions: The child may repeat a syllable ("bu-bu-butter"), a word ("I-I-I-I want to go"), a phrase or a whole sentence. In general, the more times the child repeats a syllable or word, the more serious the problem is. Similarly, the child who repeats syllables and words is considered to have a more severe problem than a child who only repeats phrases or sentences.
- Prolongations: The child may prolong a sound such as "s" or "f," as in saying "s-ss-s-sock." In general, the longer the prolongation lasts, the more serious the problem is.
- Use of the schwa: Most of us say "uh" while searching for a word or phrase to express our thoughts. The young child learning to talk may also use "uh," which is called the "schwa" sound. However, if this occurs often, along with repetitions or prolongations, it usually indicates a fluency problem.
- Signs of tension: The evaluator locks for signs of tension in the face or body when the child speaks. The child may blink or squeeze the eyes shut while trying to say a word. The voice of the child may sound tanse, indicating tension in the vocal cords.

The evaluator also needs to know if there is a family history of stuttering, since this problem seems to be hereditary in some cases. The evaluator will explore what situations make the child stutter more, and which situations help the child be more fluent. The evaluator will try different activities to get the child to speak fluently. The evaluator will also want to thoroughly evaluate the child's language skills.

Some stuttering problems seem to be related to delayed vocabulary development. Some language problems, such as a word-finding problem, may make the child sound like a stutterer.

Vocabulary

Articulation-The production of speech sounds.

Concept-A general idea or characteristic applicable to several objects or events, which helps to organize knowledge about the world.

Consonants-The sounds made by stopping or restricting the outgoing breath.

Consonant blend-Two or more consonant sounds spoken together, such as "sn," "tr" and "ch."

Developmentally delayed—A child who acquires specific skills after the expected age.

Fluency-The smooth flow of speech.

Grammar-Rules governing how words are combined in sentences.

Impairment-Physical weakness or damage, or a functional problem.

Intelligible-Clear, understandable speech.

Language disorder—Any difficulty in understanding and using language.

Language form—The ways in which language units of sound and meaning are combined with one another. Phonology-The study of speech sounds and the rules governing how they are combined to convey meaning.

Pitch-The sound quality associated with high or low frequency of vibration, like high or low musical notes.

Schwo-The "uh" sound.

Vocal cords—Muscles in the larynx which produce speech sounds by vibrating.

Vocal nodules, polyps or ulcers-Various growths on the vocal cords usually caused by abuse or misuse of the voice.

Refer to:

- 1.2 The Speech and Language Evaluation
- 2.1 Language Development
- 2.2 Speech Development
- 2.8 Cognitive Development
- 4.7 Turn-taking and Conversation
- 6.1.3 How You Talk With Your Child is Important
- 6.1.4 Simplify Your Language to Help Your Child Understand
- 6.8.1 Protecting Your Child's Voice
- 6.4.1 6.4.5 Articles on Fluency

9 1968 by Communication Skill Builders, Inc. This page may be reproduced for instructional use.

Is My Child's Speech or Language Delayed?

Carohn A. Weiner, M.A., C.C.C.

Parents are often the first adults to notice a possible delay in their child's speech or language development. Your child's speech may not be clear. Or, your child may use shorter sentences than other children the same age. This observation generally leads to three questions:

Is my child's speech or language delayed? Speech skills are different from language skills Language refers to the use of words and sentences to convey ideas. Speech is the production of sounds that make up the words and sentences.

Using developmental milestones, such as those listed below, you can compare your child's development with that of other children the same age. Read the description and ask yourself the questions listed. You can get an idea if your child's communication skills are about the same, higher than, or lower than expected.

Use caution when applying any measure of development to your child. Individual differences or special circumstances need to be accounted for. This can be done by consulting with your school's speech and language clinician or by checking with your local speech and hearing clinic.

Milestones of Speech and Language Development

- One-year-old children should be able to understand a variety of words and should be using a few single words.
- By age two, words should be combined into two-and three-word phrases and sentences.
- Between the ages of three and five, children learn to carry on a conversation, ask and answer questions, follow and give directions, and speak alone in the presence of a group. These skills are important to success in kindergarten.
- After age five, sentences become increasingly complex. Children begin using words like "when," "while," and "since" to relate two or more ideas in a single sentence. The language level used by teachers and textbooks assumes that

children have this skill by the age of seven or eight.

• As a rule, children use understandable speech by age four and use all speech sounds correctly by age five to seven.

At what point should I be concerned about my child's development?

Both social and academic success depend on welldeveloped speech and language skills. Your child may be having difficulty developing these skills if:

- 1. Your child has experienced ear infections or an unusually long stay (six months or more) in the hospital.
- 2. The child is not understood by playmates or others outside the immediate family.
- 3. The child is frustrated when trying to communicate and the situation does not improve over a one- or two-month period.
- 4. There is a delay of one year or more in developing speech and language skills. For example, here is a sample of abnormal language development (compiled by Beth Witt):

Three year-old:

- · Says only one or two words at a time.
- Cannot answer "what" or "who" questions.
- Speech is not comprehensible except in context.
- Does not seem to hear or understand all that is said; seems to "tune out" what others say.
- Does not start conversations. Speaks only when spoken to.
- Does not understand spoken directions without visual assistance from pointing and other gestures.
- Repeats what others say rather than responding.

Four-year-old:

- Talks in only two- or three-word phrases. Word order is poor.
- Cannot answer simple "what," "where," or "why" questions.

- Sentences or words are jumbled and disordered-hard to understand.
- Does not talk to peers or adults unless prodded, and then talks as little as possible.
- Does not respond to simple two-step directions: "Go to the kitchen. Bring me a spoon."
- Cannot listen to two or three lines of a story and answer simple questions about what was read.

Five year-old:

- Talks in only three- or four-word sentences about present events.
- Cannot answer questions about "yesterday" or "tomorrow." Cannot answer "how" questions.
- Poor articulation is still a problem. Child's speech is unclear.
- Talks a great deal, but remarks may not be relevant to the situation.
- Has trouble sitting and listening to story of more than four or five sentances without "tuning out."

If any of these problems exist, it is recommended that you have your child's speech and language skills evaluated or tested.

What can I do about my child's speech and language problem?

Check with your local school district to see what evaluation and therapy services are available for your child. Many districts offer programs for preschool children. Some districts even extend services to infants. If your local district does not have a program for your child, call the Department of Education in your state and ask what services are available on a state-wide basis. If you live in a larger town, you may have the services of a speech and language clinician in a hospital, clinic, or private practice available to you. (For information, call the American Speech-Language-Hearing Association at 301-897-5700.)

After you have located a source of professional assistance, schedule an appointment for an evaluation. Then allow yourself a couple of days to think of, and write down, all the things about your child's communication that concern you. By writing them down, you relieve yourself of the burden of trying to remember them on the day of the appointment.

Vocabulary

Articulation-The production of speech sounds.

Evaluation—Tests used to measure a person's level of development, or to identify a possible disease or disorder.

Speech and language clinician—A person who is qualified to diagnose and treat speech, language, and voice disorders.

Refer to:

- 1.2 The Speech and Language Evaluation
- 1.3 Disorders of Speech and Language
- 1.4 The Speech and Language Glossary
- 2.1 Language Development
- 2.2 Speech Development
- 2.4 Development of the Preschool Child

10.2.4 Otitis Media

Back to Schedule of Meetings

Shelton New Parent Support Program



Speech-Language & Hearing

LANGUAGE BUILDING GAMES

5 modifications for kids with language difficulties:

Each of these games relies heavily on language skills. Therefore, a child with language difficulties might find these games challenging. To help, here are a few ways to modify each game so that your child feels more successful. I advise using the modifications for *all* players, instead of singling one child out.

- Extend the time allowed for each turn. Instead of using a sand-timer, use your own timer on a smartphone or stopwatch to allow each player more time to complete tasks.
- Eliminate timing altogether. If you notice your child crumbling under the time pressure, just eliminate timers altogether. After your child has had practice with the game and feels more confident, you can slowly reintroduce the timer.
- Adjust the vocabulary words. If your child seems unfamiliar or overwhelmed by the vocabulary in the game (e.g., Apples to Apples), create your own playing cards with more suitable vocabulary for your child.
- Encourage note-taking. Games such as Guess Who and Headbanz rely on memory. If your child seems to
 have difficulty remembering clues, encourage him/her to write things down during the game (e.g., my
 headband is an animal, it lives in the zoo, it has stripes, etc).
- Provide lots of encouragement. Discourage any negative comments from players, while encouraging positive comments instead (e.g., "good try" or "nice job!"). Give your child positive and descriptive praise for anything they are doing well (e.g., "Wow, you are showing great sportsmanship" or "That was an excellent question to ask.")

Blurt-word finding, listening, vocabulary

<u>Outburst Junior</u>. This fast-paced game encourages the use of categories and vocabulary. Players are given a word or category, and asked to name as many category members as possible before the time runs out.

<u>Scattergories Junior</u>. This fun game also encourages the use of categories. Players are given a specific letter (e.g., "F" or "G") as well as a list of categories. Each player must think of various category members that begin with that letter.

<u>Guess Who</u>. This silly game encourages players to ask questions and group pictures together based on similarities and differences. Players have a board filled with faces (or in the new

version, animals, appliances and even monsters) and have to guess which face belongs to their opponent.

Guess Where-reasoning, problem solving, memory, vocabulary, question formation

<u>Headbanz</u>. This engaging game encourages children to verbally describe objects, ask questions, and remember clues. Players are each given a secret word to wear on their headband. Players can look at other players' headbands, but cannot see their own. Each player must ask questions about their word, and give others clues for theirs (e.g., "Is my word an animal?").

<u>Catch Phrase Junior</u>. This high-energy game encourages the use of vocabulary, verbal descriptions, categorization, synonyms, and word definitions. Players are given a word and must try to get team members to guess what it is without actually stating the word.

<u>Cranium Junior</u>. This entertaining game also encourages the use of vocabulary and word meanings while tapping into the various senses. Players are given a question card and must act, hum, draw, or sculpt the answer to help their teammates guess what it is.

<u>Apples To Apples Junior</u>. This interactive game encourages the use of vocabulary, word meanings, synonyms, and categorization. Players are given a stack of cards, each with a different word (a person, place or thing). A descriptive word is then placed in the center of the game and players must choose a card from their stack that best fits the description.

Guesstures-nonverbal communication, body language

Taboo Jr.-categorization, memory, associations

Spot It-rapid word recall, vocabulary

Games for Speech & Language Development for Younger Students

Uno MOO Preschool Game

A take on the classic UNO game, designed for the preschool set, <u>UNO MOO Preschool Game</u> is great for turn taking, vocabulary, color ID, matching skills, following directions, and more!



Zingo by Thinkfun (good for older students too)

This is one of my top 5 favorite games for therapy. <u>ThinkFun's Zingo</u> is fantastic for turn taking and vocabulary building. Add in some commentary about the pictured items and you have hours of fun language building in one little game. Kids LOVE IT!



Hello Sunshine Game

Wonderful for teaching locative concepts, <u>Hello Sunshine Game</u> is a FUN active game where you take turns hiding Sunshine (a plush sun) in different places while learning about locative concepts. I LOVE games like these that get kids moving and help teach skills in a playful and meaningful way. Though targeted for 18 months and up, it can be great for any young child with speech and language delays as well.



Laundry Jumble Game by Educational Insights

Great for Clothing ID, Matching and more <u>Laundry Jumble Game</u> is very similar to What's in Ned's Head (below) in that it uses a multi-sensory approach to play and is a bit more appropriate for the little ones who may not like the grossness of Ned's Head.



The Cat in the Hat I can Do That Game-

Recommended for ages 4 and up. The <u>Cat in the Hat I Can Do That! Game</u> is another game that gets kids moving and learning in fun and meaningful ways. Get silly while working on memory, following directions, vocabulary social skills and turn taking!



Dr. Seuss What's in the Cat's Hat? Game

Another hit by the folks at Dr. Seuss is the <u>Dr. Seuss What's in the Cat's Hat? Game</u>. In this game, you'll be having a blast working on answering and asking questions, building memory and recall, turn taking, following directions and deductive reasoning as you take turns hiding household items in the Cat's Hat as players ask questions and explore the object in various ways to figure out What's in the Cat's Hat!?



What's In Ned's Head?

This is another in my top 5 most used games in speech therapy. <u>What's In Ned's Head</u> is, well, a little gross but the kids LOVE it. Take turns reaching into Ned's Head where he has a bunch of weird and sometimes disgusting items up in there. Reach in Ned's Head through his ears or his NOSE! Feel with your hands...can you tell what it is? A rat? A brain? A TONGUE?? So much fun and great for deductive reasoning, vocabulary development, and social-cognitive skills like joint attention and turn taking. Did I mention it's a little gross? You can always throw in items from your own home that are not quite so yucky!



Where is it? Game

This is a great game for learning locative concepts. The <u>Where Is It? Game</u> is kind of like Bingo but with images of a silly dog in all kinds of places. Where is he? On top of the house? Near? far? Running around the house? Great for little ones who are struggling with these concepts.



Language Building Activities

Games:

- 1. **BLURT!** (word finding, listening, vocabulary)
- 2. **TriBond for Kids** (reasoning, listening skills, associations, word finding, vocabulary)
- 3. **TABOO** (defining/describing, vocabulary, verbal expression, word finding, auditory comprehension, memory)
- 4. Scattegories Junior (categories, word finding, vocabulary)
- 5. Qutburst Junior (categories, word finding, vocabulary)
- 6. Apples to Apples (word associations, categories, vocabulary, turn taking)
- 7. 20 Questions for Kids (memory, reasoning, auditory comprehension, word finding)
- 8. **21st Century 20 Questions** (memory, reasoning, listening skills, word finding)
- 9. **Guess Who?** (reasoning, problem solving, memory, basic vocabulary, question formation)
- 10. Master Mind (reasoning, memory)
- 11. Cranium (targets creative, performance, linguistic, and practical abilities) 12. Brain Quest (reasoning, linguistics, word finding)
- 13. Word Burst (word finding, categories, associations, listening skills, memory, vocabulary)
- 14. **Semantically Speaking** (vocabulary, word relationships/associations, multiple meaning words, reasoning)
- 15. More Semantically Speaking (vocabulary, word associations, reasoning, figurative language, time concepts)
- 16. Grammar Scrabble (linguistics, grammar, thought formulation)
- 17. Pictionary Junior (vocabulary, reasoning, word finding/naming, multiple meaning words)
- 18. **Trivia Pursuit** (word finding, reasoning, auditory comprehension, turn taking)
- 19. Loaded Questions (thought formulation, memory, creative thinking)
- 20. Buzz Word (memory, vocabulary, word finding, social skills)
- 21. Such and Such (word associations, word finding, reasoning, memory)
- 22. Sentence Says (grammar, sentence formulation, word finding)
- 23. Jabber Jots (creative thinking, thought formulation, grammar)
- 24. Password (vocabulary, word finding, auditory comprehension, turn taking)
- 25. **Origin** (creative thinking, thought formulation, figurative language, grammar)
- 26. Create a Story (thought formulation, vocabulary, creative thinking)

Websites: www.mindware.com www.lumosity.com www.wordcentral.com

Ways to Build High Level Language Skills

-Play games that target language skills including making inferences, ambiguous language, and problem solving and reasoning:

- 1. Perplexor games
- 2. Rush hour
- 3. Bubble talk
- 4. Sour apple

(There is a more exhaustive list of games with the language skills it targets)

-Look at billboards and bumper stickers and discuss why they are funny

-Watch Commercials and discuss why they are funny (You can do a search on youtube for "commercials and making inferences")

-Idioms: Most days you will encounter/say multiple idioms without even realizing it. Take the opportunity to point them out and discuss what they mean. You might even research the origin which can be very interesting! You can Google "Idiom of the day" or "Idioms for kids" for good examples along with their meaning/interpretation.

-Crossword puzzles to increase vocabulary and awareness of ambiguous language.

-Far side

-Sandra Boynton Facebook page. She has a picture with "play on word/tongue in cheek" phrases that are very humorous.

-Proverbs and Fables. They are often short stories. You can discuss what you have learned from the story.

-Newspaper headlines to work on ambiguous language

These are some ideas which I think should really facilitate language skills in a more fun and natural way.

Back to Schedule of Meetings

Shelton New Parent Support Program

The Shelton Program

If Learning Differences are physical, neurological differences which cause challenges with learning, how does Shelton improve a student's academic skills?

It is understood that **students with learning differences process visual and auditory information related to symbols like letters/sounds and sometimes numbers inaccurately** a significant percentage of the time.

Since the 1920's clinical studies and research have been seeking to solve the question of how to help the intelligent LD student process symbols more accurately. From the **pioneer work of Samuel T. Orton and Anna Gillingham comes the methods for helping the LD student read, write and spell more effectively.** The Orton-Gillingham approach is the prototype multisensory structured language method for teaching written language to the LD student. Ten multisensory structured language methods have been developed from the Orton-Gillingham model.

The three Orton-Gillingham methods used at Shelton are Alphabetic Phonics (AP), Sequential English Education (SEE), and Shelton Upper School Reading Programs. A fourth MSL method employed at Shelton is The Association Method, which is derived from the work of Mildred McGinnis for students who need specialized techniques in oral language communication as well as the written language skills of reading, writing, and spelling. Detailed information is given on each method in this booklet.

Alphabetic	Mastery/automatic ability to name the letters of the alphabet				
Phonetic	Mastery/automatic ability to attach sounds to the letters of the language				
Structured	Patterns of the language presented in an organized, sequential manner				
Linguistic	Patterns taught in sequential manner from simple to complex				
Individualized	Instruction 1:1 or small group				
Intensive	Information taught for mastery; each skill repeated continually				
Multisensory	All senses used to present new information				

In general all MSL methods include the following emphasis:

The Shelton Program

Oral Language Development

Lower School & Upper Elementary	In EC-5th there are manipulative language development activities in every room to provide for vocabulary development, sentence usage, and reasoning concepts.
Middle School	In Middle School the vocabulary and sentence development is enhanced through the Language Therapy programs of Alphabetic Phonics and Sequential English Education, and the Association Method
Upper School	The Upper School program provides an in-depth vocabulary study through PSAT/SAT preparation materials.

Students who function in receptive or expressive language development below the 25th percentile are also scheduled for small group therapy with a Speech/Language Pathologist from EC through 8th grade.

Written Language Development - Reading/Writing/Spelling

Lower School & Upper Elementary	Learning pre-reading and writing skills are the emphasis in EC and Pre-Primary. With a good foundation of the code of the language students move through the prescribed language therapy method: Alphabetic Phonics; Sequential English Education; and Association Method.
Middle School	Students in 6-8 continue through Language Therapy programs; emphasizing decoding, fluency, and comprehension skills.
Upper School	Students in 9-12 are assigned to the Upper School Reading Programs or Literature classes or may proceed into foreign language

Shelton Language Therapy classes ALPHABETIC PHONICS

Students at Shelton School have the opportunity to receive structured, multisensory language instruction which is based on the Orton-Gillingham approach for teaching phonics and the structure of the English language. This approach utilizes the curriculum of *Situation Learning, MTA, or Take Flight and other curriculum from Texas Scottish Rite Hospital*. The following is a descriptive overview of the presentation and content of the language training classes.

Each intervention class contains the following components:

Alphabet	Letter knowledge and the sequence of the alphabet are addressed in this lesson component. As letter knowledge and the sequence are mastered, dictionary
	skills are introduced as well as utilizing reference materials.
Reading Decks	Automatic recognition of the graphemes (single letters as well as letter clusters such as digraphs and diphthongs) is reviewed daily. The students name the letters and letter clusters and then review the sounds made by those letters using consistent key words. As grapheme/phoneme (symbol and sound) correspondences are introduced, they are added to this daily review deck.
New Learning	New concepts are introduced through direct, explicit instruction using a structured multi-sensory approach. The rules that govern our language for reading and spelling are introduced as well as the symbol/sound correspondences, the six syllable types, syllable division patterns and morphemes (prefixes, roots and suffixes).
Reading Practice	The reading practice portion of the lesson offers practice designed to build accuracy as well as automaticity. The lesson includes daily practice in repeated reading of reading instant words as well as practice in decoding words in isolation and in sentences. Repeated reading of words grouped by syllable or orthographic pattern lead the student to mastery of those concepts. Rate is addressed in repeated reading activities. Fluency is also addressed.
Handwriting	Direct explicit instruction in the cursive letters shapes is included in this portion of the lesson. The cursive letters shapes are introduced in the same sequence as the letter/sound correspondences are introduced.
Spelling Deck	This section is a daily review of the sounds of the English language. The students respond to the sound with the most frequent spelling(s) of that sound. As new sounds and new spellings of various sounds are added through new learning, those sounds or spellings are added to this daily review deck.
Phonemic Awareness	Using "mouth pictures" to add a visual and kinesthetic aspect to recognition of individual phonemes, phoneme identification and manipulation is practiced each day by students. Alternately, students work on auditory discrimination and memory.
Spelling	The spelling section of the lesson incorporates phonemic awareness in the spelling procedures. Practice in applying the rules for spelling one-syllable base words, derivatives or multi-syllable words is incorporated daily.
Review	This section of the lesson provides a quick review of the new learning of the day as well as a review of other concepts. Often morphemes or syllable patterns are also reviewed in this section.
On a rotating basis, the follo	wing components are also addressed:
Comprehension	Beginning with listening comprehension and building to reading comprehension, multiple strategies are introduced and practiced. Grammar is
Written Expression	also addressed in this section of the lesson. Moving from verbal expression to written expression, the ability to convey thoughts through written expression is addressed here. Students begin by building strong sentences then progress to composing paragraphs and longer passages.

SEQUENTIAL ENGLISH EDUCATION (SEE)

SEE is an IMSLEC accredited course utilizing structured, multi-sensory language instruction, based on the Sequential English Education approach for teaching reading/writing/comprehension/spelling and auditory discrimination and memory. The following is a descriptive overview of the presentation and content of the classes.

The lesson includes these activities:

Language:	Each lesson presents the patterns of the English language to the student movin from simple to complex patterns.				
Alphabet:	Visual recognition of Upper and Lower Case letters and the sequence of the alphabet is covered.				
Sound/Symbol Correspondence:	The sound of each letter is presented and reviewed for automaticity.				
Word Families:	Perceiving the internal detail of words by identifying the word family within the word is practiced.				
Reading:	At the beginning of the therapy process the reading emphasizes decoding, breaking words into parts and blending the parts into a word. As accuracy improves, speed increases and inflection is improved.				
o	Each word that is decoded is defined and used in a sentence. Word meanings are the basis of comprehension of sentences, paragraphs and stories.				
Oral Language Development:	The development of vocabulary and expressive language is increased through defining words and using them orally and in written sentences.				
Handwriting:	Each lesson includes a presentation of the letter being taught. This teaching is highly multi-sensory. The student traces the letter in their manual, on their memory board and writes it from memory on paper. As letters are mastered, letter connections, spacing, pencil pressure and consistency of writing slant are improved.				
Spelling:	As a student learns to decode the patterns of the language, he learns to spell those patterns. Reading, writing and spelling are seen to reinforce each other.				
Dictation:	Each lesson provides that the student listen for words, phrases, and sentences and practice the skill of holding this information in mind while transferring it to paper.				
Review:	Review of previous material is built into each lesson. Reviews are also placed at regular intervals in the student manuals and surveys are given at the end of each of the three manuals to determine mastery.				
Listening:	Listening skills are enhanced throughout the SEE lessons, but an additional program, Auditory Discrimination and Memory is an integral part of this program. These drills improve listening, following directions, and spelling.				

Shelton Upper School Reading Programs

Students in the Shelton Upper School have the opportunity to receive structured, multisensory language instruction based on the Orton-Gillingham approach for teaching phonics and the structure of the English language. This approach utilizes the curriculum of the *Wilson Reading System* combined with various elements proven to strengthen reading accuracy skills (decoding) and spelling skills (encoding). The following is a descriptive overview of the various components of the Upper School Reading curricula.

The daily lesson includes these activities:

Sight Words	This lesson includes 10 words that do not follow the typical rules of the English language and frequently misspelled words. Students write, define, and use the words in a sentence each week. In addition, students practice orally spelling the words. Finally, students use a masonite board for further kinesthetic spelling practice.
Morphemes	Prefixes, suffixes, and root words are taught each week in order to understand the structure of the language. In addition, knowledge of the meanings of these morphemes help with vocabulary development and preparation for SAT/ACT testing.
<u>Decoding</u> Sound Cards	This includes a "quick drill" of the phonemes with the teacher showing a sound card and the student(s) naming the letter(s) and corresponding sound(s). Key words are also used with vowels and as needed with other sounds.
Teach/Review	Blank cards and letter cards are used to teach phoneme segmentation and blending. Students are taught to segment sounds using a finger tapping procedure. Syllable and suffix cards are used to teach total word structure.
Wordlist Reading	Skills are applied to the reading of single words on a controlled wordlist in the Student Reader containing only those elements of word structure taught thus far.
Sentence Reading	Word attack skills are applied to reading within sentences.
Passage Reading	Students silently read a short passage with controlled vocabulary containing only the studied word elements. Students retell the passage in their own words linked to visualization of the passage. Student then read orally. This lesson also reinforces reading comprehension.
<u>Encoding</u> Quick Drill	Letter formation is taught as needed. Every lesson includes a phoneme drill with the teacher saying a sound and the student identifying the corresponding letter(s).
Auditory Drill	In this phonemic awareness activity, students are asked to isolate sounds or combinations of sounds until mastery is achieved. Rhyming and segmenting of sounds is also practiced in this section.
Teach/Review	Initially, students spell words with phoneme cards and blank cards. Students apply the finger tapping procedure to segment sounds for spelling. Beyond Step 3, students use syllable and suffix cards. Students spell words using the cards to sequence sounds, syllables, and word parts.
Written Work	Sounds, single words, and sentence dictation are included. The teacher dictates sounds, words, and sentences that are controlled. The students repeat the dictation prior to writing. Sounds and words are spelled orally before they are written. A formal procedure is followed for independent sentence proofreading.
Fluency	Students work on fluidity of reading (decoding, smoothness, tone and phrasing) in this non-controlled reading section. The teacher chooses a reading passage and models reading it fluently for the students. The students then chorally read the same passage as a group. Paired reading is used to work on identifying mistakes as well as further reading practice. Fluency is evaluated by charting the errors at the beginning and end of the week.
	Rapid Word Recognition charts are also used to work on reading fluency. Students read words and/or phrases independently of text in order to further apply reading skills.

SHELTON LANGUAGE THERAPY CLASSES THE ASSOCIATION METHOD

Students at Shelton School have the opportunity to receive structured, multisensory language instruction in The Association Method. The Motor Theory of Speech Perception and the Information Theory support this method of instruction. The Association Method is a multisensory, phonetically based, systematic, incremental instructional program for teaching and/or refining oral and written language (reading, writing and spelling). The following is a descriptive overview of the presentation and content of the classes.

The daily lesson includes these activities:

Language:	Students learn to read, write and spell by introduction to the symbols of the Northampton Chart and the procedures for combining these symbols into words. The symbols are presented in an individualized order for each child.				
Alphabet:	The lower case cursive letters of the alphabet are taught. Capital letter formation is begun at the sentence level. The sequence of the alphabet is taught in oral spelling.				
Sound/Symbol Correspondence:	The Northampton Symbol system is presented and reviewed for automaticity.				
Reading:	At the beginning, precise articulation of the primary spelling of the Northampton Symbols is required to advance to the drill level (combining consonant-vowel and vowel-consonant combinations which begins to form an association between the written form and the spoken form). The cross drill level is the next level in which secondary spellings (Northampton Symbols) are introduced. At this level decoding is strongly emphasized as well as making an association between the written and spoken word (attaching meaning). Color differentiation is used to differentiate phonemes within words.				
Oral Language Development:	The program is based on the hierarchy of normal development of receptive and expressive language skills. Each step in the program is incremental in building and maintaining language skills. Color differentiation is used to highlight verbs and new concepts in language structure.				
Articulation:	Precise articulation is required from the beginning and before advancing to higher levels in the program.				
Handwriting:	Accurate written recall of material at each level is required prior to progressing to the next level.				
Spelling:	As the student learns to decode the patterns of the language, he learns to spell those patterns. Reading, writing and spelling are seen to reinforce each other. Mastery of oral and written recall is expected at each level in the program.				
Dictation:	Within the program, lessons provide opportunities for the student to listen for sounds, words, sentences and stories which entail practicing the skill of holding this information in memory while transferring it to paper.				
Review:	Review of previous material is built into each lesson. Oral and written recall at each level is required to progress. Sound/noun/sentence review board activities are used to review materials. Each child has his own individual book for review.				
Listening:	Listening activities are enhanced through the phoneme/noun/sentence review work at the board. A slower temporal rate of speech is used to provide the children more time to process auditorily and more time to observe the speaker's lip movements.				

Oral Language

Oral language is man's most unique and complex ability. Any disturbance in this process interferes with an individual's ability to acquire basic and higher-level knowledge. Every student has the right to develop maximum competence in communication and academic abilities. Therefore, the oral language program of The Language-Speech Department works to develop programs and remediate speech/language delays/deficits in students to help them reach their communicative and academic potential.

The Language-Speech program encompasses receptive/expressive language, articulation, syntax, pragmatics, voice, and fluency. There are different categories of language deviation. These are described as follows:

*Receptive Deficiencies—Inadequate recognition of input (spoken or written) in terms of attaching significance, interpretation of sounds/letters, words, and word combinations, and the relationships expressed in language.

*Expressive Deficiencies—Inadequate production (spoken or written) of the intended message as judged by language rules of a specific situation.

*Organizational Deficiencies—Inadequate planning or execution of goal-directed tasks.

Characteristics of Language Disordered Children

- 1. Difficulties making associations between/among auditory stimuli, objects, and written language
- 2. Poor auditory discrimination
- 3. Poor auditory memory for sequencing
- 4. Major difficulties and/or limitations in vocabulary, concepts, verb tenses, sentence formulation, question formulation, and syntax (word order) in general
- 5. Specific weaknesses for speech production—e.g. apraxia of speech
- 6. Inability to understand spoken linguistic events at the normal rate
- 7. Difficulties with pragmatic (social) skills—Pragmatics is a set of rules one knows and uses in determining who says what to whom, how, why, when, and in what situation.

The Language-Speech Department provides services for students grades EC-8th. Students are seen two times a week in group sessions. Students are grouped by strengths/weaknesses and grade. In addition to group speech, Shelton offers private therapy for EC-8th grades through the Shelton LSH Clinic (972/774-1772). Back to Schedule of Meetings

Shelton New Parent Support Program

SHELTON SCHOOL CURRICULUM CONTINUUM LANGUAGE ARTS - READING

c LA - READING - Early Childhood	LA - READING - Pre-Primary	LA - READING - Primary	LA - READING - Elementary (3/4)	LA - READING - Fifth
EA - READING - Early Childhood	AR READENS HETTING			
PREREOUISITE FOR PRE-READING	PRE-REOUISITE*	PRE-REOUISITE*	LANGUAGE THERAPY	LANGUAGE THERAPY
Practical Life Activities and Vocabulary	Practical Life Activities & Vocabulary	Practical Life Activities & Vocabulary	PROGRAMS	PROGRAMS
Sensorial Activities and Vocabulary	Sensorial Activities & Vocabulary	Sensorial Activities & Vocabulary	Sequential English Education: Book II,	Sequential English Education: Book II,
PRE-READING	*See Early Childhood Pre-requisites -	*See Early Childhood Pre-requisites -	III	
Rhyming Visual Symbol Recognition			Alphabetic Phonics : Beginning-	Alphabetic Phonics : Beginning-
Lower Case/Capitals	Add Language and Extensions as	Add Language and Extensions as	Advanced Levels	Advanced Levels
Sound/Symbol Correspondence	needed	needed		Association Method: Units I, II, III
Identification of sounds / Blending			Association Method: Units I, II Beg., II,	Association Method: Units 1, 11, 111
Word Building Beginning reading	PRE-READING	LANGUAGE THERAPY	III	
Beginning reading Beginning spelling	Visual Symbol Recognition	PROGRAMS		Concepts taught in Reading Therapy:
PRE-WRITING	Lower Case- print/cursive	Sequential English Education: Books I	Concepts taught in Reading Therapy:	Phonology/Auditory Discrimination
Practical Life/Sensorial Exercises	Capitals – print/cursive	Int./Adv., II Beginning, II Int./Adv.	Phonology/Auditory Discrimination	Symbol-sound correspondence
Hand Exercises Beginning Strokes		Alphabetic Phonics : Beginning Level	Symbol-sound correspondence	Syllables
Cutting	Sound/Symbol Correspondence	Association Method: Units I, II	Syllables	Morphology
Metal Insets	Identification of sounds		Morphology	Syntax
Tracing Sandpaper Letters	Blending	Concepts taught in Reading Therapy:	Syntax	Semantics
MONTESSORI / SEQUENTIAL ENGLISH EDUCATION (SEE)	Biending	Phonology/Auditory Discrimination	Semantics	Fluency
Phonemes	NW7 1 30 11 11	Symbol-sound correspondence	Fluency	Spelling
CVC words/Sight words	Word Building			Handwriting
Writing letters/words	Beginning reading	Syllables	Spelling	Alphabetizing/Dictionary Skills
Memory	Beginning spelling	Morphology	Handwriting	Alphabelizing/Dictionary Skins
MONTESSORI / ASSOCIATION METHOD		Syntax	Alphabetizing/Dictionary Skills	
Phonemes & Drop Drills	READING THERAPY PROGRAMS	Semantics		COMPREHENSION
VC/CV cross drills	DECODE/SPELL/WRITE	Fluency	COMPREHENSION	Listening
Words	SEE - Book I	Handwriting (cursive)	Listening	Vocabulary building
Writing Words	Introduction CVC words	Alphabetizing/Dictionary Skills	Vocabulary building	Contextual meaning
Memory ORAL READING	Sight words		Contextual meaning	Following directions
COMPREHENSION	Writing words/sentences	COMPREHENSION	Following directions	Recalling facts
AUTHOR OF THE MONTH	Association Unit I	Listening	Recalling facts	Sequencing
		Vocabulary building	Sequencing	Paraphrasing
	Phonemes and Drop Drills		Paraphrasing	Main Idea
	VC/CV cross drills	Contextual meaning		Drawing conclusions
		Following directions	Main Idea	
	ORAL READING PRACTICE	Recalling facts	Drawing conclusions	Predicting outcomes
	Linguistic readers	Sequence	Predicting outcomes	Inferencing
	Class Stories/ Experience stories	Main Idea	Inferencing	
	Comprehension skills	Drawing conclusions		LITERATURE (Novel Analysis)
	Following directions	Predicting outcomes	LITERATURE (Novel Analysis)	Appreciation of Literature
	Facts	Inference	Literacy Terms/Story Elements	Literacy Terms/Story Elements
	Sequence		Vocabulary Expansion	Vocabulary Expansion
	Main idea	ORAL READING FOR DECODING	Novel Coding	Novel Coding
		ACCURACY PRACTICE	Appreciation of Literature	Book Report Writing
	Working with sound		Book Report Writing	Soon report through
	Inference	Linguistic readers Basal readers	Book Report Withing	
	COMPREHIENCION	Dasai reducis		
	COMPREHENSION			
	Name, category, function, features			1

SHELTON SCHOOL CURRICULUM CONTINUUM LANGUAGE ARTS - READING

LA - READING - Sixth	LA - READING - Seventh	LA - READING - Eighth	LA - READING - Ninth through Eleventh	LA - READING - Twelfth
LANGUAGE THERAPY	LANGUAGE THERAPY	LANGUAGE THERAPY	US READING PROGRAMS	
Reading Therapy Programs:	Reading Therapy Programs:	Reading Therapy Programs:	READING A (Therapeutic)	COLLEGE READING AND STUDY
Sequential English Education: Book	Sequential English Education: Book	Sequential English Education: Book	*Emphasis on reading accuracy and spelling	STRATEGIES
III/IV	III/IV	Ш/ЛV	skills	Introduction to Learning Strategies
Alphabetic Phonics: Schedule IIIa,	Alphabetic Phonics: Schedule IIIa,	Alphabetic Phonics: Schedule IIIa, IIIb,	Decoding (reading)/Encoding (spelling) strategies	Time Management Strategies
IIIb, begin IIIc	IIIb, begin IIIc	begin IIIc	Fluency/accuracy strategies and drills	College Reading Strategies
Take Flight Books 3 - 7	Association Method: Units II, III	Association Method: Units II, III	Syllable division patterns	Comprehending Main Idea
Association Method: Units II, III			Morpheme study (prefixes, suffixes, roots)	Identifying the Details
Phonology/Phonemic Awareness	Phonology/Phonemic Awareness	Phonology/Phonemic Awareness	Summarization/ Paraphrasing (oral and	College Study Strategies
Sound-symbol correspondence	Sound-symbol correspondence	Symbol-sound correspondence	written)	Improving Memory
Syllables	Syllables	Syllables	Oral reading/fluency practice	Taking Notes
Morphology	Morphology	Morphology	OR READING B (Therapeutic)	Preparing for Exams
Syntax	Syntax	Syntax	*Emphasis on reading accuracy skills	
Semantics	Semantics	Semantics	Decoding (reading) strategies	
Fluency	Fluency	Fluency	Fluency/accuracy strategies and drills	
Rapid Automatic Naming	Rapid Automatic Naming	Rapid Automatic Naming	Syllable division patterns	
Repeated Reading	Repeated Reading	Repeated Reading	Morpheme study (prefixes, suffixes, roots)	
1 0	High Frequency Words	High Frequency Words	Oral reading/fluency practice	
High Frequency Words	Spelling	Spelling	Summarization/Paraphrasing (oral and	
Spelling	Dictation	Handwriting	written)	
Dictation		Alphabetizing/Dictionary Skills	Vocabulary development	
Handwriting	Handwriting	BASIC COMPREHENSION	OR READING C	
Alphabetizing/Dictionary Skills	Alphabetizing/Dictionary Skills		*Emphasis on reading comprehension skills	
BASIC COMPREHENSION	BASIC COMPREHENSION	Listening	Active and close reading	
Critical Listening	Listening	Vocabulary building	Annotation/margin notes	
Vocabulary building	Vocabulary building	Connotative meanings	Summarization/Paraphrasing (oral and	
Connotative meanings	Connotative meanings	Analogies	written)	
Analogies	Analogies	Cause-effect	Vocabulary development	
Cause-effect	Cause-effect	Sequence	Morpheme study (prefixes, suffixes, roots)	
Sequence	Sequence	APPLIED READING	Oral reading	
APPLIED READING	APPLIED READING	Elements of fiction terms	Reading strategies for novels and other texts	
Elements of fiction terms	Elements of fiction terms	Short story	OR READING D	
Short story	Short story	Literacy devices	*Emphasis on reading accuracy and	
Literacy devices	Literacy devices	Novel	comprehension skills	
Novel	Novel	Drama terms	Active and close reading	
Drama terms	Drama terms	Drama	Annotation/margin notes	
Drama	Drama	Poetry terms	Summarization/Paraphrasing (oral and	
Poetry terms	Poetry terms	Poetry	written)	
Poetry	Poetry	Nonfiction terms	Vocabulary development	
Nonfiction terms	Nonfiction terms	Nonfiction	Morpheme study (prefixes, suffixes, roots)	
Nonfiction	Nonfiction	Reading Comprehension	Decoding strategies for strengthening	
Reading Comprehension	Reading Comprehension	Reading Minutes	accuracy Oral reading/fluency practice	
	Reading Minutes	Vocabulary	Reading strategies for novels and other texts	
Reading Minutes	Vocabulary	Spelling	Reading strategies for novers and other lexis	
Vocabulary		Spenng		
Spelling	Spelling			1

Back to Schedule of Meetings

Shelton New Parent Support Program

Writing with a Plan

Sentences Paragraphs Papers

Building a Good Sentence

Begin with...

- Who? (a noun).
- Describe the noun.

What does it look like (color, size)?

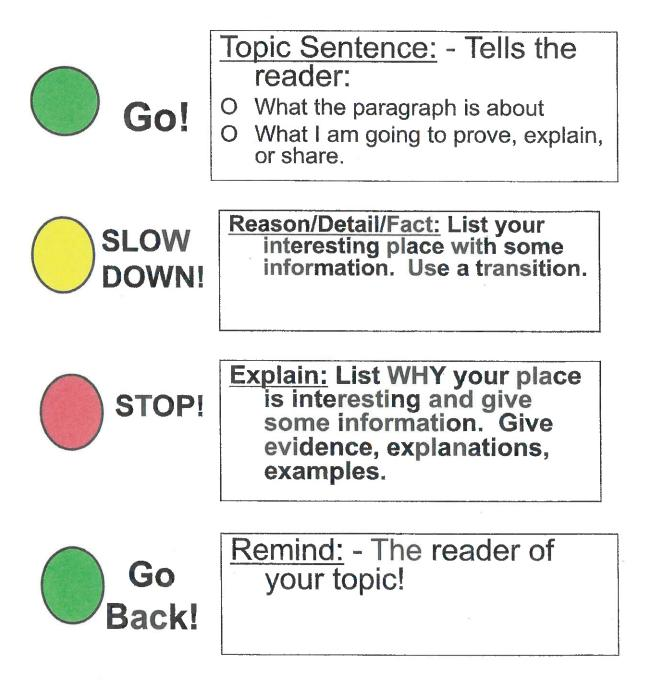
What does it smell like?

What does it feel like?

What does it taste like?

- What? What does _____ do?
- When? When does the action occur?
- Where? Where is ____?
- Why? Why does _____ do it?
- How? How does _____ perform the action?

When writing paragraphs, you will need to remember:



The three colors of the traffic light help students remember how to write a simple paragraph. First, green gets the writing started. A topic sentence is green; it tells the reader what the paragraph will prove, explain, describe, or share. Next, yellow reminds the writer to slow down and support the topic with good reasons, interesting facts, or well-described details. Reasons, details, and facts are introduced with transitions. Finally, red is a reminder to stop. Red examples, explanations, evidence, and events bring paragraphs to life. The conclusion, of course, is green because the final sentence reminds the reader of the topic.


	Topic Sentence: Body Paragraph	
(Use O.P.)		
(
	Go Back remind reader of Topic:	_

WRITING: OUTLINE A PARAGRAPH ABOUT YOUR FAVORITE SNACK

TITLE

I. INTRODUCTION: Topic Sentence (What is your favorite hobby?)

II. BODY: Supporting Sentences (Example of why it is your favorite)



<u>Directions</u>: Write a rough draft. Edit your draft checking for capitalization, punctuation and complete sentences. Write a polished finished product. BOOK III, SECTION II *Don't underestimate the power of conversation*! Oral language development precedes written language.

Use your vocabulary to build your student's. Use words that your student may not know, then include the definition in your talk.

ex: "There was the most noxious odor at work today! It smelled so bad that we had to evacuate the building."

Reading builds writing. It improves vocabulary, and students see examples of grammar and story structure.

Be a listener. When your student needs assistance getting started with writing, have them first tell you what they are going to write. Many students do much better if they first rehearse orally.

As your student is telling you his/her writing plan, use the magic phrase, "tell me more," to encourage elaboration.

Once your student has written something, instead of you looking at the page, *have your* student read it to you. Often students can identify their errors just by reading it aloud.

Ask your student what you should focus on when he/she reads a piece of writing. Do they need you to listen for anything that isn't clear? Maybe they want you to tell them if the beginning catches your attention. Let your student decide on the focus.

Remember it is your student's work. If your student asks you to read and edit something, once more ask what they want your focus to be. Just look for the items your student has identified. If you rewrite your student's paper so it is in your voice and not his/hers, it makes it difficult for us to accurately assess what your student has mastered and what areas still need work.

Don't endorse less than your student's best. While it may sound supportive to say, "Don't worry about it, I cannot write either! or We just aren't a family of writers; we are scientists." The message you are unintentionally sending is quite different: "This is hard. As an adult, I cannot do it. In fact no one in our family can do it. Just give up. It is okay." Instead, prompt him/her to break it down and to remember what was done in class.

Let's equip and empower our students to be confident, independent writers.

Tina Graves Shelton Middle School tgraves@shelton.org

Freedom from Chemical Dependency




Healthy Life Style Model

- Prevention
- Vigilance
- Identification of At Risk Behaviors
- Treatment



How the Age of First Use Affects How Adolescents Drink: FCD at APHA



Age Matters

Research in the field of substance use has linked adult misuse of alcohol or other drugs to early initiation of use. A study conducted by the Boston University School of Public Health found that adults who started drinking before the age of 14 were 78% more likely to develop alcohol dependence, compared to adults who started drinking at 21¹. But how does age of first use affect how *adolescents* use alcohol?

Age of First Alcohol Use

This past November, FCD presented a poster at the American Public Health Association (APHA) Annual Conference on age of first use of alcohol. The poster was based on research gathered from the <u>FCD Student Attitudes and Behavior Survey</u> Database - a resource of over 68,000 6th-12th grade students surveyed from 2009 -2015 across 25 countries.

The FCD Student Attitudes and Behavior Survey is a 50-question research instrument, designed to give a snapshot of a school community's substance use, attitudes towards use, perceptions around peers' use, and attitudes about school, family and substance use policies. Students are asked at what age they had their first whole drink of alcohol, not including a few sips with family or for religious purposes. Students are also asked about their alcohol use in the past year and past 30 days. In addition to questions on frequency of use, students are also asked how many whole drinks they typically consume. Students also report negative consequences that they have experienced as a direct result of their own alcohol use.

Results

All use, of any substance, has risks associated with it, and those risks are magnified for adolescents who still have a developing brain and body. When analyzing this risk, FCD groups students into "higher-risk drinkers" and "lower-risk drinkers."

- A "higher-risk drinker" is defined as a student who consistently reported consuming 5 or more drinks of alcohol on 1 or more days in the past 30 days.
- A "lower-risk drinkers" is defined as a student who had at least one whole drink in the past year, but did not consume 5 or more drinks on 1 or more days in the past 30 days.

FCD found that the younger a student was at the time of their first whole drink of alcohol, the more likely they were to be considered a "higher-risk drinker." They were also more likely to report experiencing negative consequences related to their drinking. For example, compared to students who had their first whole drink of alcohol at 17 or older, students who had their first whole drink at 16 or younger were:

- 24% more likely to report passing out because of their drinking
- 11% more likely to report forgetting what happened while drinking
- 22% more likely to report getting into a sexual situation they later regretted.

When looking at "lower-risk drinking," FCD found that the older a student was at the time of their first drink, the more likely they were to self-report "lower-risk drinking."

Next Steps

The younger a student is at the time of their first whole drink negatively impacts how they use alcohol during adolescence, and into adulthood. Delaying the first use of alcohol among middle and high school students can protect against immediate negative emotional and physical health consequences, as well as long-term negative consequences. Taking the time to discuss the health-based risks of substance use with students can help them develop into healthy adults.

Parents are the front line of defense in keeping healthy kids healthy. Having clear rules regarding substance use, and having regular conversations about the health-based risks of using substances can protect a student from negative consequences. Students who have strong boundaries set by their parents, such as rules about substance use, and feel supported by parents are more likely to engage in healthy decision making². Sixty-five percent (65%) of students surveyed by FCD reported having at least one conversation with a parent about alcohol or other drugs in the past year. While this is a positive sign, only 35% of those students reported having more than one conversation. Increasing the frequency of these communications can help delay a student's first use of alcohol.

In addition to feeling support from home, students can be encouraged to make the healthy choice to delay use by being part of a peer group that supports that choice. FCD's SALSA program (Students Advocating Life without Substance Abuse) is a support and advocacy group for students who choose not to use alcohol and other drugs. SALSA was created out of the recognition that the first goal of a prevention program should be to support those students already making healthy choices. SALSA focuses on the joys of choosing not to use, rather than on the drinking or substance use habits of others. SALSA students are also trained in peer leadership and mentoring. They are role models who actively present their healthy choice to live alcohol-and-other-drug-free to younger students. Recognizing that younger students tend to overestimate use of alcohol and other drugs by their older peers, SALSA members visit elementary school classrooms to present skits and role-model drug-free living as a healthy and accepted choice.

Healthy students are often an untapped resource for school-wide prevention education. An active SALSA program can effectively work to strengthen protective factors already in place for students, while at the same time training and empowering older students to benefit younger schoolmates through their healthy knowledge, attitudes and experience.

For more information about starting a SALSA program at your school, or for further questions about FCD's research, contact FCD at schools@fcd.org.

References:

1 Hingson RW, Heeren T, Winter MR. Age at Drinking Onset and Alcohol Dependence: Age at Onset, Duration, and Severity. Arch Pediatr Adolesc Med. 2006;160(7):739-746. doi:10.1001/archpedi.160.7.739

2 Steinberg, L.; Lamborn, S.D.; Dornbusch, S.M.; and Darling, N. Impact of parenting practices on adolescent achievement: Authoritative parenting, school involvement, and encouragement to succeed. Child Development 63(5):1266-1281, 1992.

Like us on Facebook

www.fcd.org



Alcohol Initiation: How the Age of First Use Affects How Adolescents Drink

Heather Fay, MHS

BACKGROUND

FCD Prevention Works

Part of the Hezelden Betty Ford Foundatio

Research has shown that the younger a person is at the time of their first drink, the greater the risk for adult problems with alcohol and other drug addiction^{1,2}. Adolescent "binge drinking" is also associated with adult problems with alcohol and other drug addiction³.

OBJECTIVE

To determine if reported age of first use of alcohol is correlated with the quantity and frequency of alcohol use during adolescence.

METHODS

From 2009 to 2015, a school-based survey was conducted among approximately 68,000 $6^{th}-12^{th}$ grade students in 25 countries. All schools self-selected to participate in the survey. The survey consisted of fifty multiple choice questions, addressing self-reported substance use, attitudes and related consequences. All submissions were anonymous, using non-traceable alphanumeric codes to distinguish between individual submissions.

Students self-reported alcohol use, along with other substance use. Students also self-reported a number of negative consequences they experienced within the past-12-months as a direct result of their alcohol use. STATA was used to run logistic regression to examine the relationship between age of first use of alcohol, and the frequency and quantity in which students currently drink. Odds ratios and 95% confidence intervals are reported.

RESULTS Table 1: Demographics and Age of First Use of Alcohol Variable Variable 15.0 (13.2-18.9) Mean Age (95% CI) Age of First Whole Drink N N & Alcohol Gende Male 55.2 16 900 8 years or younger 2.3 723 Female 44.8 13 717 9-10 years old 3.0 921 Grade Level 6th 11-12 years old 10.1 3 123 1.0 291 7th 13-14 years old 40.1 12 441 2.0 613 81h 91h 1.01h 1 556 15-16 years old 39.3 12 173 14.9 22.5 4 406 17 years or olde 5.3 1628 6 925 <u>1</u>1th 27.5 8 473 12th 6 521

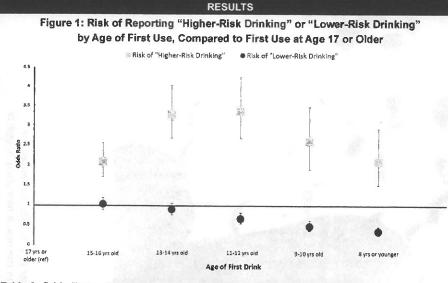


Table 2: Odds Ratio of Risks Associated with Age of First Use of Alcohol

A CARLES AND A CARLES AND A CARLES	Age of First Use					
Variable	17 yrs or older OR (95% CI)	15-16 yrs OR (95% CI)	13-14 yrs OR (95% CI)	11-12 yrs OR (95% CI)	9-10 yrs OR (95% CI)	8 yrs or younger OR (95% CI)
Alcohol Use						On joord cij
"Higher-Risk Drinking"	ref	2.08** (1.70-2.54)	3.28** (2.67-4.04)	3.36** (2.67-4.24)	2.57** (1.90-3.47)	2.09** (1.50-2.91)
5 or more drinks on 1 or more days in the past 30 days	0.48** (0.34-0.65)	0.99 (0.76-1.30)		1.61** (1.21-2.13)		ref
"Lower-Risk Drinking" At least 1 whole drink in the past year,	ref	1.01 (0.87-1.16)	0.88 (0.75-1.04)	0.65** (0.53-0.80)	0.47** (0.36-0.61)	0.34** (0.25-0.45)
but did not consume 5 or more drinks on 1 or more days in the past 30 days	2.90** (2.18-3.86)	2.91** (2.27-3.74)	2.55**(2.00-3.25)	1.89** (1.46-2.45)	1.36* (1.00-1.85)	ref
Negative Consequences	17 yrs or older	16 yrs or younger				
experienced in the last 12 months	OR (95% CI)	OR (95% CI)				
Passed out because of drinking	ref	1.24** (1.20-1.30)				
Forgot what happened while drinking	ref	1.11** (1.07-1.15)				
Got into a sexual situation they later regretted	ref	1.22** (1.17-1.27)				
**p-value < 0.001						
*p-vatue ≤ 0.05						

-16

RESULTS

46% of students reported ever having a whole drink of alcohol in their lifetime. The younger a student was at the time of their first whole drink of alcohol, the more likely they were to be considered a "higher-risk drinker" later, consuming five or more drinks in a row at least once in the past 30 days (OR: 1.20, 95% CI: 1.15, 1.24). They were also more likely to report experiencing negative consequences related to drinking, such as passing out (OR: 1.24, CI: 1.20, 1.30), blacking out (OR: 1.11, CI: 1.07, 1.15), or having a sexual situation they later regretted (OR: 1.22, CI: 1.17. 1.27). Conversely, the older a student was at the time of their first drink, the more likely they were to selfreport "lower-risk drinking," defined as drinking in the past year but not consuming 5 or more drinks in a row in the past 30 days (OR: 1.24, 95% CI: 1.19, 1.30)

CONCLUSION

Delaying the first use of alcohol among middle and high school students can protect against immediate negative emotional and physical health consequences, as well as long-term negative health consequences. Taking the time to discuss the health-based risks of substance use with students can help them develop into healthy adults.

LIMITATIONS

Schools self-selected into the survey
Student use is self-reported

ACKNOWLEDGEMENTS

- FCD Prevention Works, part of the Hazelden Betty Ford Foundation
- The anonymous schools and students who participated in the survey.

For further information, contact FCD Prevention Works at prevention@fcd.org

REFERENCES

¹ Hingson RW, Heeren T, Winter MR. Age at Drinking Onset and Alcohol Dependence: Age at Onset, Duration, and Severity. Arch Pediatr Adolesc Med. 2006;160(7):739-746.

^o Grant BP, Dawson DA. Age at onset of alcohol use and its association with D3M-TV alcohol abuse and dependence: results from the National Longitudinal Alcohol Epidemiologic Survey. J Subst. Abuse. 1997;(9):103-110 ^o Marshall, EJ. Adolescent Alcohol Use: Risks and Consequences. Alcohol and Alcoholism. 2014;49(2):160-164.



search



SIGN UP FOR FREE NEWSLETTER

Health Conditions

ons HealthDay Video

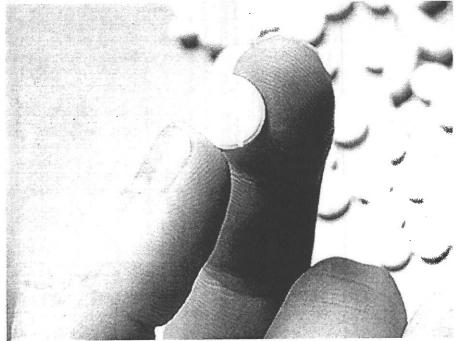
Wellness Library

HealthDay en Españo!

Physician's Briefing

Scense Our News

Overdoses on ADHD Drugs May Be Rising



En Español

By <u>Amy Norton</u> HealthDay Reporter

MONDAY, May 21, 2018 (HealthDay News) -- The number of U.S. kids accidentally or intentionally overdosing on ADHD medications may be on the rise, a new study suggests.

Researchers found that between 2000 and 2011, there was a 71 percent increase in calls to U.S. poison control centers related to kids' ingestion of drugs prescribed for ADHD (attention-deficit/hyperactivity disorder).

After 2011, there was a small -- but not statistically significant -- dip.

Most cases were accidents, the study authors said. Young children got their hands on pills such as Ritalin or Adderall, for example, or kids were mistakenly given a double-dose of their prescription.

But 18 percent of calls were made after a teenager intentionally abused an ADHD medication, or took it in a suspected suicide attempt, according to the new report.

Calls to poison control centers are often made by worried parents whose kids aren't actually sick, but might have been exposed to a drug.

RELATED STORIES

Banned Pregnancy Drug Linked to ADHD

HealthDay Video



Vitamins, Minerals and Your Heart

"So an exposure to a medication does not necessarily mean there's been a poisoning," said senior researcher Dr. Gary Smith.

Still, it's concerning to see such calls going up, said Smith, who directs the Center for Injury Research and Policy at Nationwide Children's Hospital, in Columbus, Ohio.

And in some cases, the kids did suffer an overdose, the findings showed.

Just over 6 percent of calls ended with a hospital admission, the investigators found. And three teenagers died -- two from abusing ADHD medications, and one in a suspected suicide.

"The scenario of the medication exposure varies greatly depending on the age group," Smith said.

That means various solutions are in order -- from safer medication storage, to education on the risks of abusing ADHD medication, he added.

ADHD affects how kids function in school and in everyday life. Stimulants such as amphetamine and methylphenidate are frequently prescribed to help control behavior and improve focus.

The study findings are based on calls to U.S. poison control centers between 2000 and 2014. Over the years, Smith's team found an average of 29 calls a day related to kids' exposure to ADHD medications.

Those numbers steadily rose until 2011, when about 12,300 calls were made -- up from just over 7,000 in 2000. Then from 2011 to 2014, calls declined slightly -- to fewer than 11,500.

It's not clear whether the recent dip represents any turnaround in the problem, Smith said.

Overall, kids reportedly suffered symptoms in 28 percent of cases -- including agitation and irritability, elevated heart rate, and drowsiness or lethargy. About one-quarter of all kids were taken to a medical center and released soon after, while just over 6 percent were admitted to a hospital.

When children younger than 6 were involved, it was usually because they'd stumbled upon pills that were left out or improperly stored, Smith said.

"With children that age, it's all about safe storage," he stressed. "Keep all medication in childproof containers up, away and out of sight."

Anita Siu is a clinical associate professor at Rutgers University School of Pharmacy who specializes in pediatric pharmacy.

She made the same point about younger children -- and said that also applies to any overthe-counter medicine or supplement that could mistakenly get into little hands.

With kids aged 6 to 12, the study found, they typically had a prescription for ADHD medication and were accidentally given an extra dose.

Parents can prevent those mishaps, Smith said, by having a system that helps them remember whether their child has taken that day's dose -- using a smartphone app, for instance.

Pill boxes can be helpful reminders, Siu said. But, she stressed, they can also make it easier for young kids to get their hands on pills.

With kids in the 6- to 10-year age range, Siu said, an adult should always supervise medication use. But parents can start to educate them on label reading and the importance of taking medications only as directed.

With teenagers, it's a different situation. In this study, half of the teens had intentionally abused an ADHD drug or used one in a suspected suicide attempt.

That figure is striking, Smith said.

Siu said, with preteens and teenagers, education is key. They should know that taking someone else's prescription -- or sharing their own with a friend -- is dangerous.

Generations Later

* Fewer Antibiotics for Kids, But More ADHD Drugs

ADHD Drug Use Soars Among Young Women

 <u>Ritalin During Pregnancy May Raise Risk of</u> Heart Defect in Baby

Adderall Misuse May Be Hidden Part of Teen
 Amphetamine Abuse

* Nearly a Third of College Kids Think ADHD Meds Boost Grades And if parents have any concern their child might be abusing a medication, they should talk to their health care provider, Siu and Smith said.

The findings were published online May 21 in Pediatrics.

More information

For advice on safe storage of medications, visit Up and Away.

SOURCES: Gary Smith, M.D., Dr.Ph., director, Center for Injury Research and Policy, Nationwide Children's Hospital, Columbus, Ohio; Anita Siu, Pharm.D., clinical associate professor, Ernest Mario School of Pharmacy, Rutgers, The State University of New Jersey, Piscataway, N.J.; May 21, 2018, Pediatrics, online

Last Updated: May 21, 2018

Copyright © 2018 HealthDay. All rights reserved.

RELATED ARTICLES



Banned Pregnancy Drug Linked to ADHD Generations Later



Fewer Antibiotics for Kids, But More ADHD Drugs



ADHD Drug Use Soars Among Young Women



Ritalin During Pregnancy May Raise Risk of Heart Defect in Baby

RELATED TOPICS

- Adderall News
- Child Safety News
- Ritalin News
- Prescription Drug News
- Parenting Health News

search

- * Misc. Drugs News
- Attention Deficit Disorder (ADHD) News

Home HealthDay TV Wellness Library HealthDay en Español Privacy Policy Physician's Briefing License Our News About HealthDay Ad Policy Contact Us



Copyright ©2018 HealthDay. All rights reserved.

Legal Statement

This site complies with the HONcode standard for trustworthy health information: verify here.



Back to Schedule of Meetings

Shelton New Parent Support Program



NEWS RELEASES

Tuesday, February 13, 2018

NIH releases first dataset from unprecedented study of adolescent brain development

More than 7,500 children recruited for study to date; data available for first 4,500

Institute/Center

National Institute on Drug Abuse (NIDA)

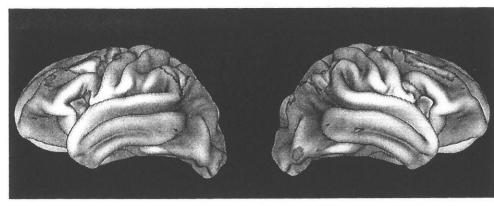
Contact

NIDA Press Office 301-443-6245

Connect with Us

Subscribe to news releases

RSS Feed



MRI of adolescent brains activated during a memory task in ABCD study. Dr. Richard Watts and ABCD/Univ. of VT P.I. Dr. Hugh Garavan

The National Institutes of Health Tuesday released to the scientific community an unparalleled dataset from the Adolescent Brain Cognitive Development (ABCD) study. To date, more than 7,500 youth and their families have been recruited for the study, well over half the participant goal. Approximately 30 terabytes of data (about three times the size of the Library of Congress collection), obtained from the first 4,500 participants, will be available to scientists worldwide to conduct research on the many factors that influence brain, cognitive, social, and emotional development. The ABCD study is the largest long-term study of brain development and child health in the United States.

This interim release provides high-quality baseline data on a large sample of 9-and-10year-old children, including basic participant demographics, assessments of physical and mental health, substance use, culture and environment, neurocognition, tabulated structural and functional neuroimaging data, and minimally processed brain images, as well as biological data such as pubertal hormone analyses. The data will be made available through the National Institute of Mental Health (NIMH) Data Archive, which can be accessed by researchers who obtain a free NIMH Data Archive account. All personally identifiable information is removed from the data to ensure participant confidentiality and anonymity.

"By sharing this interim baseline dataset with researchers now, the ABCD study is enabling scientists to begin analyzing and publishing novel research on the developing adolescent brain," said Nora D. Volkow, M.D., director of the National Institute on Drug Abuse (NIDA). "As expected, drug use is minimal among this young cohort, which is critical because it will allow us to compare brain images before and after substance use begins within individuals who start using, providing needed insight into how experimentation with drugs, alcohol and nicotine affect developing brains."

"Sharing ABCD data and other related datasets with the research community, in an infrastructure that allows easy query, data access, and cloud computation, will help us understand many aspects of health and human development." said Joshua A. Gordon, M.D., Ph.D., director of NIMH. "These datasets provide extraordinary opportunities for computational neuroscientists to address problems with direct public health relevance."

This comprehensive dataset, which will be disaggregated by sex, racial/ethnic group, and socioeconomic status, will allow researchers to address numerous questions related to adolescent brain development to help inform future prevention and treatment efforts, public health strategies and policy decisions, including, but not limited to:

- How do sports injuries impact developmental outcomes?
- What is the relationship between screen time and brain and social development?
- How does the occasional versus regular use of substances (e.g., alcohol, nicotine, marijuana) affect learning and the developing brain?
- What are some of the factors that contribute to achievement gaps?
- How do sleep, nutrition, and physical activity affect learning, brain development and other health outcomes across racial/ethnic and socioeconomic groups?
- What brain pathways are associated with the onset and progression of mental health disorders and do these pathways differ by sex?
- What is the relationship between substance use and mental illness?
- How do genetic and environmental factors contribute to brain development?

"The collection and release of this baseline data is a crucial step in ongoing efforts to sharpen our understanding of the link between adolescent alcohol use and long-term harmful effects on brain development and function," said George F. Koob, Ph.D., director of the National Institute on Alcohol Abuse and Alcoholism (NIAAA).

Recruitment of participants began in September 2016 through outreach to public, charter, and private schools, as well as twin registries in Colorado, Minnesota, Missouri and Virginia. The ABCD Study is designed to include a diverse population that reflects the demographics of the U.S., however these interim data may not fully capture that

diversity as enrollment is not yet complete. So far, 7,637 youth have been enrolled, including 6,399 single participants and 1,238 twins/multiples, reaching a 66 percent recruitment milestone. The study aims to enroll a total of 11,500 children by the end of 2018. The next annual data release will include the full participant cohort.

Participants will be followed for 10 years, during which data are collected on a semiannual and annual basis through interviews and behavioral testing. Neuroimaging data, including high resolution MRI, are collected every two years to measure changes in brain structure and function.

The ABCD Coordinating Center and Data Analysis and Informatics Center are housed at the University of California, San Diego and recruitment is being conducted at 21 study sites across the country. For more information, please visit the ABCD website at www.ABCDStudy.org.

The ABCD study is supported by the National Institute on Drug Abuse, the National Institute on Alcohol Abuse and Alcoholism, the National Cancer Institute, the *Eunice Kennedy Shriver* National Institute of Child Health and Human Development, the National Institute of Mental Health, the National Institute on Minority Health and Health Disparities, the National Institute of Neurological Disorders and Stroke, the NIH Office of Behavioral and Social Sciences Research, the NIH Office of Research on Women's Health, and the Division of School Health at the Centers for Disease Control and Prevention (CDC), with additional partnerships with the National Institute of Justice, the CDC Division of Violence Prevention, the National Science Foundation, and the National Endowment for the Arts.

For more information about the adolescent brain, go to: https://www.drugabuse.gov/related-topics/adolescent-brain.

About the National Institute on Drug Abuse (NIDA): The National Institute on Drug Abuse (NIDA) is a component of the National Institutes of Health, U.S. Department of Health and Human Services. NIDA supports most of the world's research on the health aspects of drug use and addiction. The Institute carries out a large variety of programs to inform policy, improve practice, and advance addiction science. Fact sheets on the health effects of drugs and information on NIDA research and other activities can be found at www.drugabuse.gov, which is now compatible with your smartphone, iPad or tablet. To order publications in English or Spanish, call NIDA's DrugPubs research dissemination center at 1-877-NIDA-NIH or 240-645-0228 (TDD) or email requests to drugpubs@nida.nih.gov. Online ordering is available at drugpubs.drugabuse.gov. NIDA's media guide can be found at www.drugabuse.gov/publications/media-guide/dear-journalist, and its easy-to-read website can be found at www.easyread.drugabuse.gov. You can follow NIDA on Twitter and Facebook.

About the National Institute of Mental Health (NIMH): The mission of the NIMH is to transform the understanding and treatment of mental illnesses through basic and clinical research, paving the way for prevention, recovery and cure. For more information, visit the NIMH website

About the National Institute on Alcohol Abuse and Alcoholism (NIAAA): The

National Institute on Alcohol Abuse and Alcoholism (NIAAA), part of the National Institutes of Health, is the primary U.S. agency for conducting and supporting research on the causes, consequences, diagnosis, prevention, and treatment of alcohol use disorder. NIAAA also disseminates research findings to general, professional, and academic audiences. Additional alcohol research information and publications are available at: https://www.niaaa.nih.gov.

About the National Institutes of Health (NIH): NIH, the nation's medical research agency, includes 27 Institutes and Centers and is a component of the U.S. Department of Health and Human Services. NIH is the primary federal agency conducting and supporting basic, clinical, and translational medical research, and is investigating the causes, treatments, and cures for both common and rare diseases. For more information about NIH and its programs, visit www.nih.gov.

NIH...Turning Discovery Into Health®

###

NIH...Turning Discovery Into Health®

National Institutes of Health, 9000 Rockville Pike, Bethesda, Maryland 20892

U.S. Department of Health and Human Services

Sleep in Middle and High School Students

Children and adolescents who do not get enough sleep have a higher risk for many health and behavior problems. Learn how much sleep students need and how many are not getting it.

Importance of Sleep

Children and adolescents who do not get enough sleep have a higher risk of obesity, diabetes, injuries, poor mental health, and problems with attention and behavior.¹⁻⁴

How much sleep someone needs depends on their age. The American Academy of Sleep Medicine has recommended that children aged 6–12 years should regularly sleep 9–12 hours per 24 hours and teenagers aged 13–18 years should sleep 8–10 hours per 24 hours.¹

Are Students Getting Enough Sleep?

CDC analyzed data from the 2015 national and state Youth Risk Behavior Surveys.⁵ Students were asked how much sleep they usually got on school nights. Students who were 6 to 12 years old and who reported sleeping less than 9 hours were considered to not get enough sleep. Teenagers aged 13 to 18 years who reported sleeping less than 8 hours also were considered to not get enough sleep.

Middle school students (grades 6-8)

- Students in 9 states were included in the study
- About 6 out of 10 (57.8%) did not get enough sleep on school nights

High school students (grades 9-12)

- National sample
- About 7 out of 10 (72.7%) did not get enough sleep on school nights

Help Your Child Get the Sleep They Need

Parents can support good sleep habits such as:

- Sticking to a consistent sleep schedule during the school week and weekends. This means going to bed at the same time each night and getting up at the same time each morning. Adolescents whose parents set bedtimes are more likely to get enough sleep.⁶ To help decide on a good bedtime for your child, go to the <u>Bedtime Calculator</u>. (http://www.sleepeducation.org/healthysleep/Make-Time-2-Sleep-Bedtime-Calculator)
- Limiting light exposure and technology use in the evenings.
 - Parents can limit when their children may use electronic devices (sometimes referred to as a "media curfew").
 - Parents can limit where their children may use electronic devices (for example, not in their child's bedroom).
- Other tips for better sleep are available at <u>CDC's Tips for Better Sleep</u> (<u>https://www.cdc.gov/sleep/about_sleep/sleep_hygiene.html</u>).




- 1. Paruthi S, Brooks LJ, D'Ambrosio C, et al. Consensus statement of the American Academy of Sleep Medicine on the recommended amount of sleep for healthy children: methodology and discussion. J Clin Sleep Med 2016;12:1549–61.
- 2. Owens J; Adolescent Sleep Working Group; Committee on Adolescence. Insufficient sleep in adolescents and young adults: an





Students who get enough sleep may have fewer attention and behavior problems.



Many middle school and high school students do not get the sleep they need. <u>View large image and</u> text description. (infographic.html) update on causes and consequences. Pediatrics 2014;134:e921-32.

- 3. Lowry R, Eaton DK, Foti K, McKnight-Eily L, Perry G, Galuska DA. Association of sleep duration with obesity among US high school students. J Obes 2012;2012:476914.
- 4. Fitzgerald CT, Messias E, Buysse DJ. Teen sleep and suicidality: results from the Youth Risk Behavior Surveys of 2007 and 2009. J Clin Sleep Med 2011;7:351–6.
- 5. Wheaton AG, Everett Jones S, Cooper AC, Croft JB. Short sleep duration among middle school and high school students United States, 2015. MMWR Morb Mortal Wkly Rep 2018;67:85-90.
- 6. Short MA, Gradisar M, Lack LC, et al. A cross-cultural comparison of sleep duration between US and Australian adolescents: the effect of school start time, parent-set bedtimes, and extracurricular load. Health Educ Behav 2013;40:323–30.

Page last reviewed: February 5, 2018

Page last updated: February 5, 2018

Content source: National Center for Chronic Disease Prevention and Health Promotion (/chronicdisease), Division of Population Health (/NCCDPHP/dph) Page maintained by: Office of the Associate Director for Communication, Digital Media Branch, Division of Public Affairs Back to Schedule of Meetings

Shelton New Parent Support Program

ACHIEVING A DRUG AND ALCOHOL-FREE CAMPUS

Background

In 2008, the Shelton Board of Trustees, in keeping with the school's mission statement, approved the adoption of a program aimed at achieving a drug and alcohol free campus for the Shelton School. The student enrollment contract for 2020-2021 reflects this intention. Following a year of focus on both parent and student drug education, the Shelton School embarked on a program to assist Shelton students in remaining drug and alcohol free.

For many years, the Shelton School has partnered with FCD (Freedom from Chemical Dependency), a non-profit consulting group for drug and alcohol education of our students and community. The goal is to raise awareness of the dangers surrounding drugs and alcohol that exist in this community, and indeed, in all communities. As the Shelton School moves forward towards the goal of a drug and alcohol free school, we will continue to use FCD to supplement our program.

This Drug-and-Alcohol-Free Policy is intended to comply with all applicable laws. If any provision of this policy is or becomes illegal for any reason, the applicable law will be followed.

Shelton reserves the right to modify its policies without prior notice. Any additions, deletions, or changes to this Drug-and-Alcohol-Free Policy shall become effective immediately upon adoption.

The Program

The Shelton program is based on the premise that random drug testing gives students an excuse to say no, therefore reducing drug experimentation and use. The implementation of our program involving grades 8-12 began in August 2009.

This is a positive program of prevention and is intended to help any student having problems with drugs and alcohol. It involves both counseling and second chance. Initiating a testing program does not imply our students are not trusted or respected nor is it intended to identify students for expulsion. It is hoped that this program will prove to be a reason parents and students would find Shelton a safe and wholesome choice as a school.

Confidentiality is basic and essential to the success of this program. No results will be published or made public in any way unless required by law. Should a student need counseling and assistance, the school will work with the parents and the student. The Random Plus Drug Testing Program will be funded through tuition.

1

Enforcement of Policy and Consent Requirements

As explained below, Shelton will conduct random drug and alcohol testing of students to determine compliance with this policy. Refusal to submit to testing or to sign the consent form is insubordination and is grounds for appropriate discipline, up to and including immediate expulsion.

Testing Method

Although the testing method may be changed at any time at Shelton's sole discretion, urinalysis has been selected as the primary method for the Random Plus Testing program. An accredited consortia third party administrator will perform the collection on the Shelton campus. The specimens will then be forwarded to a Substance Abuse and Mental Health Services Administration (SAMHSA) certified laboratory. Urinalysis is a nine-panel test which tests for nine major drug classes plus alcohol. Hair testing may be used as an additional testing source as needed. Hair samples will be analyzed using the five-drug panel test which tests for five major drug classes. The lab utilizes the most current state-of-the-art methodologies to ensure reliable and accurate test results.

Testing Periods

In August of 2009, the program became mandatory for all students in grades 8-12. Step One Services will come to the Shelton campus at least one time per month during the school year. Students will be assigned a unique and private I.D. number. Student ID numbers will be selected for testing, at random, using a computer program. Added to the random group, will be any students confidentially referred by administration, faculty, or staff as possible high risk. Some students may go through the entire year without being tested while others may be tested more than once. The ID number of any student who has tested positive will be placed on the PLUS list for follow up testing. The Upper School Dean of Students will maintain this list.

Collection Procedures

1. Each student in grades 8-12 will be assigned a unique identification number. Only the Head of School, Division Heads, and Divisions' Dean of Students will have access to these ID numbers. The ID number will be entered on the chain of custody and will protect the identity of the individual being tested.

- 2. Trained representatives from Step One Services will perform the sample collection of urine.
 - Urine: a sample will be collected privately and in a non-intrusive manner.
 - Hair: a sample of hair is cut at the scalp from the crown of the person's head from three to four very small areas. Persons with insufficient hair will have body hair collected, such as arm or leg hair.
 - The testing will take approximately ten minutes.
- 3. Step One Services will follow established chain of custody procedures from the collection of the sample to the delivery of sample to the testing facility.

Confidentiality and Dissemination of Results

- 1. All collection samples and results are identified by a unique individually coded ID number. No names are recorded on the chain of custody, collection sample or on the test results. The testing labs will not have access to student names.
- 2. All positive results are confirmed.
- 3. Test results are confidentially provided to the Upper School Dean of Students, who may disclose the results on a need-to-know basis. In the event of a positive result, the Upper School Dean of Students will notify the parents. A private meeting between the student, parents, Upper School Dean of Students, division administrators, division counselor, or Head of School will be arranged. Any positive result may be contested through a second test given at the parent's expense.
- 4. No test results of students will be disclosed to any person or agency beyond the persons identified above (#3) without legal compulsion. Upon signed written consent, parents may direct the results to be disclosed to specifically designated parties.
- 5. Parents will be notified of testing only in the event of a positive result.

Consequences of Positive Results

- 1. School personnel do not anticipate initiating criminal charges or other legal action against the student, based solely on a positive drug test. If evidence of sale or possession of drugs is discovered, however, Shelton reserves the right to report it to the appropriate law enforcement agencies.
- 2. The Upper School Dean of Students will work with the parents and place a student who has tested positive on a required plan. A drug education course will also be required. The student and parents must seek this course and follow the recommendations. All costs for this course will be the responsibility of the parent.
- 3. A student receiving a positive test result will be retested as part of future PLUS groups. If the required plan for counseling and drug education is violated or the student has an additional positive test result, the student will be asked to withdraw from the school.
- 4. A student who has tested positive and follows Shelton's required plan for counseling and a drug education course, may continue all normal school activities unless directed otherwise by the counselor, physician, or school.
- 5. A student who has been asked to leave the school after the second positive drug test may, after following appropriate treatment, a substance abuse evaluation, with a counselor's recommendation, and a clear record, be permitted to reapply at the beginning of the following semester to the Shelton School. Under these circumstances, readmission will be based on the sole judgment of The Shelton School.

*Students are not permitted to possess controlled substances or alcohol on school grounds at any time, including school hours, athletic events, or at other school events. Possession of controlled substances or alcohol under these circumstances is grounds for immediate expulsion.

Treatment Options

A list of possible referrals for treatment and evaluation will be given to the family; however, parents may choose to seek other agencies of their choice with approval of Shelton. A counselor or community agency will provide assessments and referrals for further assistance and treatment to any student who tests positive. The designated counselor or community agency will provide recommendations to the family on the type of additional services that are required. The counselor or community agency will need permission from the parents to communicate with the Shelton School throughout the treatment process.

Back to TABLE of CONTENTS

SHELTON SUBSTANCE USE POLICY

Shelton School supports students in making ethical, responsible, and healthy decisions. Substance use and misuse can be dangerous to a teenager's health and can result in negative life changes.

Shelton does not support any activity where students use drugs or alcohol. Drugs and alcohol have no place in the physical, mental and emotional growth of our students. The school will take disciplinary action if a student sells, possesses, uses, exchanges, delivers or is under the influence of alcohol or drugs, cigarettes, tobacco products, electronic smoking devices, inhalants, or any other illegal substance. The school reserves the right to consult with the authorities.

Parents are reminded that providing alcohol or drugs to students is illegal and can result in criminal penalties and civil lawsuits and could jeopardize their student's enrollment at the school.

Shelton is committed to providing a drug-free atmosphere on campus and at school-sponsored events. To protect the safety and welfare of students and school personnel, Shelton may use the following procedures:

- Shelton has the right to search a student's pocket, purse, backpack, gym bag, student's locker, other personal belongings, or automobile. Searches may be conducted without notice.
- Shelton reserves the right to require that any unknown or suspicious substance found be tested at a Shelton designated facility at the expense of the parent.
- The school reserves the right to bring detection canines on campus to search vehicles, lockers, backpacks, purses, and any other belongings.
- The school will conduct random drug and alcohol testing for students in grades 8 12 through the Shelton Random Plus Drug Testing program. Should a student not be able to produce a sample at school, the parent will be notified and then required to transport their student to a school designated drug-testing facility that day for testing at the parent's expense.
- The school reserves the right to require students of concern to take drug tests (at parents' expense), which includes testing for drugs, alcohol and other substances. Parents must transport the student from Shelton directly to the testing center. Testing must occur the same day Shelton requires the test. Results of these tests must be sent to the school from the Shelton approved test facility. Refusal of the student or family to cooperate with searches or required drug testing will result in the student

being asked to withdraw from Shelton. Any attempt to tamper or alter a test will be considered a positive test result.

ALCOHOL AND OTHER DRUGS

Possession or consumption of alcohol or drugs on the Shelton campus or at any school-sponsored program/activity will result in request of withdrawal. Consumption of alcohol or drugs prior to arrival at school or a school-sponsored event may result in disciplinary action to be determined by the administration. Shelton reserves the right to use breathalyzers or other similar devices to test students at school-sponsored events. This includes the abuse or non-authorized use of prescription and over-the-counter drugs, other substances, including inhalants, and counterfeit controlled substances.

SHELTON SCHOOL ALCOHOL BREATH TESTING POLICY

At all Shelton-sponsored events on and off campus, Shelton School retains the right to determine if a student is under the influence of alcohol or other substances through the use of a breath alcohol test, commonly referred to as a breathalyzer test.

A. All students and guests will be subject to a breath alcohol test administered by an employee of Step One Co. using qualified alcohol breath testing devices.

- 1. Students testing negative will be allowed to enter the event.
- 2. Students testing positive for alcohol use will be denied entry to the event. The student's parent(s) will be called and will be required to pick up their student from the event. A breathalyzer test showing a consumption of alcohol will result in a positive test result according to Shelton's drug, alcohol, and tobacco policy.
- 3. A student refusing to take the test will be denied entry to the event. The student's parent(s) will be called and required to pick up their student from the event.
- 4. Any student that has been denied entry to an event must be picked up by a parent or designated guardian. Students will not be released to anyone other than a parent or designated guardian.
- 5. All students will also be subject to a breath alcohol test prior to departure from the event. Students testing positive for alcohol use, or refusing to take the breath test, will be denied departure from the event. The student's parent(s) will be called and will be required to pick up their student from the event. Any student who is found to have substances in their possession, has consumed substances while at a school-sponsored event, or refuses the breathalyzer test prior to departure will be asked to withdraw from Shelton School.

B. Shelton School reserves the right to conduct purse/bag searches as well as searches of any vehicle, limousine, or party bus that may have been used to transport students to the event.

1. If contraband substances are found during a bag/purse search, the student will be denied entry to the event. The student's parent(s) will be contacted and required to pick up their student from the event. Any student who is found to have substances in their possession will be asked to withdraw from Shelton School.

2. If such substances are found upon the search of a car, limousine, or party bus, ALL students arriving in said vehicle will be denied entrance whether they knew of the illegal substance(s) or not. The limousine or party bus will be asked to depart. Student's parent(s)/guardian(s) will be contacted and required to come and pick up their student from the event.

3. Any student that has been denied entry to an event must be picked up by a parent. Students will not be released to anyone other than a parent or designated guardian.

TOBACCO PRODUCTS

Possession or use of any tobacco product, e-cigarettes, any electronic smoking device, or facsimile on campus or at any school-sponsored program/activity may result in parent notification and up to a three (3)-day off-campus suspension.

SUBSTANCE USE OCCURRING OFF-CAMPUS/NON SCHOOL EVENT

If it comes to the attention of the administration that a student is using, in possession of, selling, exchanging, delivering, or under the influence of tobacco (below legal age), alcohol, or other drugs off-campus while not at a school-sponsored event, the administration will notify the parents. Drug testing may be required. Students arrested for drug or alcohol-related incidents may be required to take random drug/alcohol tests with results reported to the Dean of Students or Assistant Head of the appropriate division and could be subject to disciplinary action.

RANDOM PLUS DRUG AND ALCOHOL TESTING PROGRAM

The Shelton Board of Trustees, in keeping with the school's mission statement, approved the adoption of a program aimed at achieving a drug and alcohol free campus for the Shelton School. The Shelton program is based on the premise that random drug testing gives students an excuse to say no, therefore reducing drug experimentation and use.

This is a positive program of prevention, and is not designed to be punitive. It involves both counseling and second chance. Administering a testing program does not imply our students are not trusted or respected nor is it intended to identify students for expulsion. Rather, it provides the school the opportunity to work with the student and the parents to seek counseling and treatment when necessary.

for 2020-21 School Year

Students in grades 8-12 will be selected on a random basis several times throughout the school year. Random drug testing will be at the school's expense.

*******Please note that any reference to drugs includes: Inhalants, illegal substances, the abuse or non-authorized use of prescription or over-the-counter drugs, other substances, and counterfeit controlled substances.

Whenever a student is tested, as an administrative requirement or as part of the Random Drug Testing program, the following procedures will be followed:

ALCOHOL

- Testing
 - o Negative result no action taken
- First positive result
 - o Parent notification
- Second positive result
 - o Meet with student and parents; plan on file in office, which includes:
 - Required substance awareness course
 - Ongoing counseling with permission for Shelton to speak with counselor
 - Discontinued substance use verified by random substance testing; student placed in Plus group for future testing
 - Third positive result or if plan is violated
 - o Student will be required to withdraw from Shelton.

DRUGS/OTHER SUBSTANCES

- Negative result
 - No action taken
- First positive result
 - o Meet with student and parents; plan on file in office, which includes:
 - Required substance awareness course
 - Ongoing counseling with permission for Shelton to speak with counselor
 - Discontinued substance use verified by random substance testing; student placed in PLUS group for future testing
- Second positive result or if plan is violated
 - o Student will be required to withdraw (expulsion) from Shelton.

HOW TO RECEIVE HELP FOR SUBSTANCE USE PROBLEMS

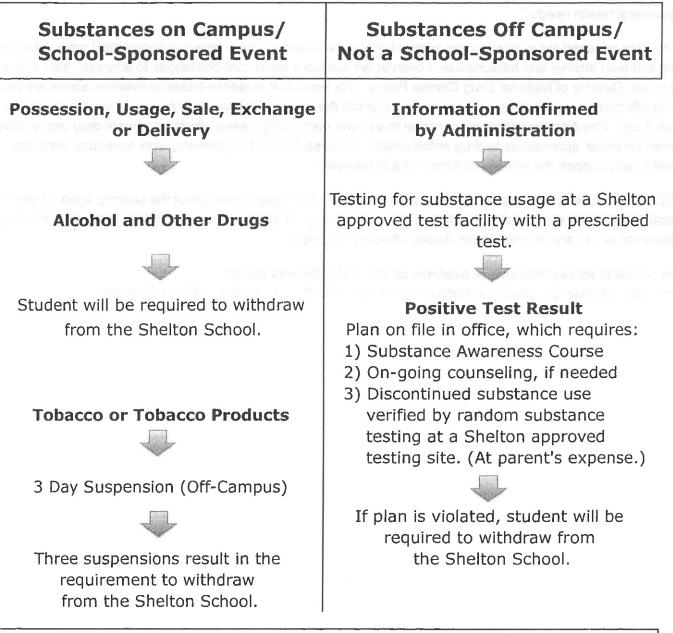
- If a student voluntarily seeks help for substance use/abuse from a faculty member or administrator, (prior to the day of any testing required by Shelton) the administration will assist the family in finding appropriate treatment, provided the substance use did not occur at school or at school sponsored activities.
- The student will be required to have a treatment plan deemed appropriate by the mental health provider or treatment facility and the Shelton Administration on file

with the division's office and actively working on the treatment plan while enrolled at Shelton.

• In addition, the student will be required to take random drug tests at a Shelton approved test facility as requested by the school at parent's expense. Refusal of the student to permit testing or refusal of the family to cooperate with testing will result in the student being asked to withdraw from Shelton.

Back to TABLE of CONTENTS

Shelton School Procedures: Drugs, Alcohol, Tobacco



IF A STUDENT VOLUNTARILY ASKS FOR HELP WITH SUBSTANCE ABUSE

The Shelton Administration will assist the family in finding appropriate treatment. The student will be required to submit a plan which includes:

- 1) Substance Awareness Course
- 2) On-going counseling, if needed
- 3) Continued random substance testing

If plan is violated, student will be required to withdraw from Shelton.

*** Any reference to drugs includes inhalants, illegal substances, and the abuse or non-authorized use of prescription and over-the-counter drugs, other substances, and counterfeit contolled substances.

Shelton Random Drug Testing Program Procedures

Alcohol	Drugs/Other Substances*
Random Testing on Campus	Random Testing on Campus
Negative Result	Negative Result
No Action Taken	No Action Taken
Acoustan	
First Positive Result	First Positive Result
Notify Parents	Meet with student and parents; plan or file in office to include the following:
Second Positive Result Meet with student and parents; plan on file in office to include the following: 1) Substance Awareness Course 2) Ongoing counseling, if needed, with permission for Shelton to speak with counselor 3) Discontinued substance use verified by randon substance testing; student is placed in PLUS group for future testing Third Positive Result Or Plan Is Violated Student will be required to withdraw	 Substance Awareness Course Ongoing counseling, if needed, with permission for Shelton to speak with counselor Discontinued substance use verified by random substance testing; student is place in PLUS group for future testing Second Positive Result Or Plan Is Violated Student will be required to withdraw from the Shelton School.

*Tobacco positives will follow consequences listed on the previous page.

Back to Schedule of Meetings

Shelton New Parent Support Program